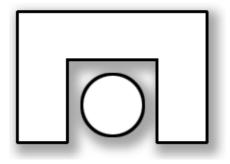


# **ITRON Debugging Interface Specifications**

Version 1.00.00

TRON Association ITRON Committee ITRON Debugging Interface Specification Working Group



Copyright (C) 2000-2002 by ITRON Committee, TRON ASSOCIATION, JAPAN

# ITRON Debugging Interface Specifications (Ver. 1.00.00)

This specification is copyrighted by the ITRON Committee of the TRON Association. The ITRON Committee of the TRON Association permits you to copy and redistribute this specifications free of charge or at cost as long as no part of it is altered. However, the redistribution of a part of this specification is permitted only when a statement is made to indicate that the redistributed information is an excerpt from the ITRON Debugging Interface Specifications, and to identify the source and the method of obtaining the entire contents of the specifications.

All inquiries about this specifications and its contents should be addressed to the following:

TRON Association ITRON Committee

5th floor, Katsuta Bldg., 1-3-39, Mita, Minato-ku, Tokyo 108-0073, Japan Phone: +81-3-3454-3191 Fax: +81-3-3454-3224

2002, 15 February

<sup>•</sup> TRON is an abbreviation for "The Real-time Operating system Nucleus".

<sup>•</sup> ITRON is an abbreviation for "Industrial TRON".

<sup>•</sup> µITRON is an abbreviation for "Micro Industrial TRON".

<sup>•</sup> BTRON is an abbreviation for "Business TRON".

<sup>•</sup> CTRON is an abbreviation for "Central and Communication TRON".

<sup>•</sup> TRON, ITRON, µITRON, BTRON, and CTRON are not the names of specific products or product groups.

# I. CONTENTS

| 1 | Fc  | ormats in This Document                     | 1  |
|---|-----|---|----|
|   | 1.1 | Notation                                    | 1  |
|   | 1.2 | Naming Rules                                | 3  |
|   |     | 1.2.1 Variable name/Argument name           |    |
|   |     | 1.2.2 Prefixes                              | 3  |
|   |     | 1.2.3 Supplementary explanation             |    |
|   |     | 1.2.4 Explanation                           |    |
|   |     | 1.2.4.1Suffix<br>1.2.4.2Unique name         |    |
|   |     | 1.2.5 Function names                        |    |
|   | 1.3 | Terms and Definitions                       |    |
|   | 1.4 | Abbreviated Names                           |    |
| 2 | O   | verview                                     | 9  |
| - | 2.1 | Background                                  |    |
|   | 2.2 | Standardization Objective                   |    |
|   | 2.3 | Approaches to Standardization               |    |
|   | 2.5 | 2.3.1 Approach plans                        |    |
|   |     | 2.3.2 Approach selection and its reasons    |    |
|   | 2.4 | Concept                                     |    |
|   |     | 2.4.1 Operation                             |    |
|   | 2.5 | Characteristics                             |    |
|   |     | 2.5.1 Two break method with task ID         |    |
|   |     | 2.5.2 Scalable debugging environment        |    |
| 3 | Сс  | ommon Regulations                           | 21 |
|   | 3.1 | -   |    |
|   | 3.2 | Consistency                                 |    |
|   | 3.3 | Prohibition on Target Halt                  | 22 |
|   | 3.4 | Types                                       |    |
|   | 3.5 | Bit Mask                                    | 24 |
|   | 3.6 | Structure and Key of Getting Information    | 25 |
|   | 3.7 | Error Codes                                 |    |
|   |     | 3.7.1 E_xxx error and ET_xxx error          | 28 |
|   |     | 3.7.2 Common errors                         | 28 |
|   |     | 3.7.3 Similar errors                        |    |
|   | 3.8 |   |    |
|   |     | 3.8.1 Separate-space variable-length region |    |
|   |     | 3.8.2 Same-space variable-length region     | 31 |

|   | 3.9  | Ident          | ification Number (ID)                                     | 32 |
|---|------|----------------|---|----|
|   | 3.10 | ) Regi         | ster Name   | 33 |
|   | 3.11 | Flag           |   | 34 |
|   | 3.12 | 2 Regi         | ster Set Description Table                                | 35 |
|   |      | -              | ial Blocking Mode   |    |
|   |      | -              |   |    |
| 4 | R    | ros s          | Support Function Guideline                                | 39 |
|   | 4.1  |                | dardization of Implemented Functionalities                |    |
|   |      |                | Indications   |    |
|   | 7.6  | 4.2.1          | RIF level indication                                      |    |
|   |      | 4.2.2          | TIF level indication                                      |    |
|   |      | 4.2.3          | Other interface   |    |
|   | 4.3  | Terms          | s and Definitions   | 43 |
|   |      | 4.3.1          | Debugging tool  | 43 |
|   |      | 4.3.2          | Debugging agent   |    |
|   | 4.4  | Break          | < Mechanism   | 44 |
|   |      | 4.4.1          | Decision of callback                                      | 44 |
|   |      | 4.4.2          | Break of condition-getting type                           | 46 |
|   | 4.5  | Trace          | e Log Mechanism   | 48 |
|   |      | 4.5.1          | Set   | 48 |
|   |      | 4.5.2          | Start   | 49 |
|   |      | 4.5.3          | Execution   |    |
|   |      | 4.5.4          | Get   |    |
|   |      | 4.5.5<br>4.5.6 | End<br>Delete   |    |
|   |      | 4.5.0          |   |    |
| 5 | P    |                | Access Interface  | 52 |
| J |      |                |   |    |
|   |      |                |   | 53 |
|   | 5.2  |                | f Object Status   |    |
|   | 5.3  |                | f Task Context  |    |
|   |      | 5.3.1          | Get of register set description table                     |    |
|   |      | 5.3.2          | Get of task context<br>Set of task context                |    |
|   | 5.4  |                | of Service Call   |    |
|   | 5.4  | 5.4.1          |   |    |
|   |      | 5.4.1<br>5.4.2 | Issue of service call<br>Cancel of an issued service call |    |
|   |      | 5.4.3          | Report of service call end                                |    |
|   |      | 5.4.4          | Get of functional code                                    |    |
|   |      | 5.4.5          | Get of service call name                                  |    |
|   | 5.5  | Set o          | f Break Point   | 80 |
|   |      | 5.5.1          | Set of break point  | 80 |
|   |      | 5.5.2          | Delete of break point                                     |    |
|   |      | 5.5.3          | Report of break hit                                       |    |
|   |      | 5.5.4          | Get of break information                                  | 86 |

|   |      | 5.5.5 | Get of break condition              | 87  |
|---|------|-------|-------------------------------------|-----|
|   | 5.6  | Execu | ution History (Trace Log)           | 89  |
|   |      | 5.6.1 | Set of trace log                    | 89  |
|   |      | 5.6.2 | Delete of trace log                 | 93  |
|   |      | 5.6.3 | Request of trace log function start | 94  |
|   |      | 5.6.4 | 1 5 1                               |     |
|   |      | 5.6.5 | 5                                   |     |
|   |      | 5.6.6 | Reconfigur of trace log mechanism   |     |
|   | 5.7  |       | RTOS-related Information            |     |
|   |      | 5.7.1 | Get of kernel configuration         | 102 |
| 6 | Та   | irget | Access Interface                    | 107 |
|   | 6.1  | Memo  | ry Operations                       | 107 |
|   | •••• |       | Allocate memory (on host)           |     |
|   |      | 6.1.2 |                                     |     |
|   |      | 6.1.3 |                                     |     |
|   |      | 6.1.4 |                                     |     |
|   |      | 6.1.5 | Read memory (memory block)          |     |
|   |      | 6.1.6 | Read memory (block set)             |     |
|   |      | 6.1.7 |                                     |     |
|   |      | 6.1.8 | Write memory (block set)            |     |
|   |      | 6.1.9 | Set of change report                | 120 |
|   |      |       | ) Delete of change report setting   |     |
|   |      |       | Change report                       |     |
|   | 6.2  | Regis | ster Operations                     | 124 |
|   |      | 6.2.1 | Read of register value              | 124 |
|   |      | 6.2.2 | Write register                      | 126 |
|   | 6.3  | Targe | et Operations                       | 127 |
|   |      | 6.3.1 | Start of target execution           | 127 |
|   |      |       | Stop of target execution            |     |
|   |      | 6.3.3 | Break of target execution           | 130 |
|   |      | 6.3.4 | Resumption of target execution      | 131 |
|   | 6.4  | Hardy | ware Break Operations               | 132 |
|   |      | 6.4.1 | Set of break point                  | 132 |
|   |      | 6.4.2 | Delete of break point               | 135 |
|   |      | 6.4.3 | Break report                        | 136 |
|   | 6.5  | Symb  | ool Table Operations                | 138 |
|   |      | 6.5.1 | Reference of symbol table value     | 138 |
|   |      | 6.5.2 | Reference of symbol in symbol table | 139 |
|   | 6.6  | Funct | tion Execution                      | 141 |
|   |      | 6.6.1 |                                     |     |
|   |      | 6.6.2 | Report of function execution end    | 144 |
|   | 6.7  | Trace | Log Operations                      | 145 |
|   |      | 6.7.1 | Set of trace log                    | 145 |
|   |      | 6.7.2 | Delete of trace log setting         | 149 |
|   |      |       |                                     |     |

| Ap | ope        | ndix           |  | 205 |
|----|------------|----------------|--|-----|
|    | 9.5        | Key Co         | ode List of Getting Information                            | 194 |
|    | e -        |                | Other constants  |     |
|    |            |                | Log constants  |     |
|    |            |                | Break constants  |     |
|    |            |                | Error constants  |     |
|    | 017        | 9.4.1          | Object identification constants                            |     |
|    | 9.4        |                | enique nuge  |     |
|    |            |                | Unique flags   |     |
|    | 9.3        |                | on Flags<br>Common flags                                   |     |
|    | 9.2<br>9.3 |                |  |     |
|    | 9.1<br>9.2 |                | tion List  |     |
|    |            |                | tures  |     |
| 9  | Re         | efere          | nce  | 171 |
|    | 0.3        | LUG L          | טווומו טו סומוועמוע בגפנענוטון הופוטרץ                     | 100 |
|    | 8.3        |                | Function export  |     |
|    |            |                | Structure bits alignment<br>Function export                |     |
|    |            | 8.2.1          | Type   |     |
|    | 8.2        |                | ows-DLL Creation Guideline (32-bit RIM)                    |     |
|    |            | 8.1.3          | Speed enhancement and debugging agent                      |     |
|    |            | 8.1.2          | RIM data format for supplying                              | 163 |
|    |            | 8.1.1          | RIM operation guideline                                    |     |
|    | 8.1        | RIM C          | Guideline  | 163 |
| 8  | Re         | ecom           | mended Guidelines  | 163 |
|    |            | 7.0.1          |  |     |
|    |            | 7.3.1          | -  |     |
|    | 7.3        |                | ace Operations   |     |
|    |            | 7.2.2<br>7.2.3 | RIM finalization process<br>Get of RIM-related information |     |
|    |            | 7.2.1          | RIM initialization.  |     |
|    | 7.2        |                | Operations   |     |
|    |            |                | Get of debugging tool information                          |     |
|    | 7.1        |                | gging Tool Operations                                      |     |
| 7  | 01         | ther I         | nterfaces  | 155 |
|    |            |                |  |     |
|    |            | 6.7.6          | Trace logs callback  |     |
|    |            | 6.7.4<br>6.7.5 | Stop of trace log.   |     |
|    |            | 6.7.3          | Start of trace log   |     |
|    |            | 070            |  | 400 |

# **II. Table of Contents**

| Table 1<br>Table 2 | Symbols and Key Code Types  |   |
|--------------------|---|---|
| Table 3            | Supplementary Explanation   |   |
| Table 4            | Explanation   |   |
| Table 5            | Suffixes  |   |
| Table 6            | Unique Names  | 5 |
| Table 7            | Interface Identification Characters                                 | 3 |
| Table 8            | Notation of xxx and yyy   | 6 |
| Table 9            | List of Terms   | 3 |
| Table 10           | Abbreviations   |   |
| Table 11           | OSes Used for Recently Developed Embedded Device                    |   |
| Table 12           | Shortcomings of ITRON Specification-compliant OSes10                |   |
| Table 13           | Unique Types23  |   |
| Table 14           | The most Significant Bit of the Last Key and Got Information Type2  |   |
| Table 15           | Functions of Flags  |   |
| Table 16           | Typical Register Set Description Table                              |   |
| Table 17           | Register Storage  |   |
| Table 18           | Level Indication Example  | 1 |
| Table 19           | Operation Performed in Relation to a Semaphore Having 10 Tasks in a |   |
| <b>-</b>           | Waiting List  | • |
| Table 20           | Relationship between T_ROMPF Members and Bit Mask Bit Positions 5   |   |
| Table 21           | Special Parameter Values Available for Break Setup                  |   |
| Table 22           | Relation Between Block Set and Data Arrangement                     |   |
| Table 23           | 32-bit RIM DLL Host Types   |   |
| Table 24           | 32-bit RIM DLL Target Types   |   |
| Table 25           | Windows DLL Creation Guideline Bits Alignment                       |   |
| Table 26           | Member List   | C |

# **III. Fig of Contents**

| Fig. 1<br>Fig. 2 | ITRON Debugging Interface Specification Concept Diagram<br>Getting ID1 Task Status |         |
|------------------|--|---------|
| Fig. 3           | Two Break Methods and Difference in Operations Flow                                | 19      |
| Fig. 4           | Flow of Operations when a Special Break Routine is Implemented                     | 20      |
| Fig. 5           | Separate-space Variable-length Region (Task ID)                                    | 30      |
| Fig. 6           | Same-space variable-length Region  | 31      |
| Fig. 7           | Setting of Break Point   | 44      |
| Fig. 8           | Break Hit  | 45      |
| Fig. 9           | tif_rep_brk Call   | 45      |
| Fig. 10          | Information Collection   | 45      |
| Fig. 11          | Operation of rif_rep_brk when Conditions Satisfied                                 | 45      |
| Fig. 12          | Continuation of Break Operation  | 46      |
| Fig. 13          | Operation of rif_rep_brk when Conditions Not Satisfied                             | 46      |
| Fig. 14          | Abortion of Break Operation and Resumption of Target Program Execu                 | tion 46 |
| Fig. 15          | Break of Condition-getting Type  | 46      |
| -                | Set of Trace Log   |         |
|                  |  |         |

| Fig. 17 | Start of Trace Log         | 49 |
|---------|----------------------------|----|
| Fig. 18 | Execution of Trace Log     | 50 |
| Fig. 19 | Trace Log Getting          | 51 |
|         | End of Trace Log           |    |
| Fig. 21 | Delete of Trace Log        | 52 |
| Fig. 22 | Special RIM Supply Method1 | 64 |
|         |                            |    |

# **IV. Function of Contents**

#### Name

| rif_ref_obj  |         |
|--|---------|
| Get object status                                  | 54      |
| rif_get_rdt  |         |
| Get of description table                           | 66      |
| rif_get_ctx  | <u></u> |
| Get of task context                                |         |
| rif_set_ctx<br>Set of task context                 | 70      |
| rif_cal_svc<br>Issue of service call               | 72      |
| rif_can_svc  |         |
| Cancel of an issued service call                   | 75      |
| rif_rep_svc  | 70      |
| Report of service call end                         |         |
| rif_ref_svc<br>Get of function code                | 77      |
| rif_rrf_svc  |         |
| Get of service call name                           | 78      |
| rif_set_brk  |         |
| Set of break point                                 | 80      |
| rif_del_brk<br>Delete of break point               | 84      |
| rif_rep_brk  |         |
| Report of break hit                                | 85      |
| rif_ref_brk  |         |
| Get of break information                           | 86      |
| rif_ref_cnd  |         |
| Get of break condition                             |         |
| rif_set_log<br>Set of trace log                    | 89      |
| rif_del_log  |         |
| Delete of trace log                                | 93      |
| rif_sta_log<br>Request of trace log function start | 94      |

| rif_stp_log  |    |
|--|----|
| Request of trace log stop                          | 5  |
| rif_get_log<br>Get of trace log9                   | 6  |
| rif_cfg_log<br>Reconfigur of trace log mechanism10 | 0  |
| rif_ref_cfg<br>Get of kernel configuration10       | 2  |
| tif_alc_mbh<br>Allocate memory (on host)10         | 7  |
| tif_alc_mbt<br>Allocate memory (on target)10       |    |
| tif_fre_mbh<br>Free memory (on host)10             |    |
| tif fre mbt  | •  |
| Free memory (on target)11                          | 0  |
| tif_get_mem<br>Read memory11                       | 1  |
| tif_get_bls<br>Read memory by block set11          | 3  |
| tif_set_mem<br>Write memory by memory block11      | 6  |
| tif_set_bls<br>Write memory by block set11         | 8  |
| tif_set_pol<br>Set of memory data change report12  | 20 |
| tif_del_pol<br>Delete of change report setting     | 2  |
| tif_rep_pol<br>Report of memory data change12      | 23 |
| tif_get_reg<br>Read of register value              |    |
| tif_set_reg<br>Write of register value             |    |
| tif_sta_tgt<br>Start of target execution           |    |
| tif_stp_tgt<br>Stop target execution               |    |
| tif_brk_tgt  |    |
| Break of target execution                          | U  |
| tif_cnt_tgt<br>Resumption of target execution      | 1  |
| tif_set_brk<br>Set of break point13                | 2  |

# 1. Formats in This Document

# 1.1 Notation

In this document, entries that must be written as shown are indicated as follows (bold, italic, Gothic). Command names, structure names, and constant names are indicated in this manner.

% command, T\_RSBRK, rif\_xxx\_yyy, etc.

In this document, program codes are described as follows:

Program source

Program source

Service calls are described as follows:

| Name | <b>Overview of Functions</b> | [Category] mark |
|------|------------------------------|-----------------|
|------|------------------------------|-----------------|

#### Prototype

Argument type Argument name

Meaning of argument

(Return value) Return value type Name representing meaning of return value if not ER Meaning of return value

#### Explanation

Explanation of functions

#### Supplementary explanation

Supplementary explanation of parameters and service call

#### Flag

| Flag name | Explanation of flag                   |
|-----------|---------------------------------------|
| Flag name | Explanation of default flag (default) |
|           |                                       |

Extension

The explanations of extended functions are provided with these upper and lower banners. For more details of 'TIF', see *Section 2.4*. In the explanation of an essential function [R] that is a component of TIF, these banners indicate the portion that is handled as an extended function.

Extension

# KeyMeaning (See "format description of information acquisition<br/>key codes" described later.)

#### Error

Error constant name Error description

Arrays and array members are described as follows:

Array type name { Type name Name : Explanation Type name <u>Name</u> : Explanation (variable whose value may be rewritten at execution) }

RIFs are classified into [OBJ], [CTX], [SVC], [BRK], [CND], and [LOG] on an individual function basis. TIFs are classified into [R] and [E] depending on the required level. A callback for each interface is also described within a category entry in [xxx:callback] form. For details of categories, see *Section 4.2*.

The O mark indicates that the function must be implemented on the RIM side. The  $\square$  mark indicates that the function must be implemented on the debugging tool side.

Key codes of getting information are entered as follows. For details of key codes, see *Section 3.6*.

| First key   | Value [type] |
|---|--------------|
| Explanation of information that key can get                       |              |
| .Second key   | Value [type] |
| Explanation of information that key can get <b>.Third key</b>     | Value [type] |
| Explanation of information that key can get                       | value [type] |
| <b>.Fourth key</b><br>Explanation of information that key can get | Value [type] |

The key codes are entered with the following symbols:

| Table 1: | Symbols and Key Code | Types |
|----------|----------------------|-------|
|----------|----------------------|-------|

| Symbol | Туре  |  |
|--------|---|--|
| W      | 32-bit signed integer   |  |
| S      | Character string  |  |
| Т      | Structure or other special type   |  |
| 1      | Boolean value (FALSE $\rightarrow$ 0, TRUE $\rightarrow$ other than 0) (32-bit signed integer [W] in reality) |  |

# 1.2 Naming Rules

### 1.2.1 Variable name/Argument name

Structure internal variable names and function argument names used within functions included in the debugging interface are named according to the following rules:

Variables are named as shown below. Their names consist of lowercase letters only. Variable name := [\*prefix "\_"] ( (supplementary explanation \*explanation [ \*suffix] ) | ( unique name ) )

Constants are named as shown below. Their names consist of uppercase letters only. Constant name := \*(type "\_") <character string representing meaning>

The following types are used:

| ACS   | Flag for access method setup                |  |
|-------|---|--|
| FLG   | Flag in common use to plural functions      |  |
| OPT   | Option constant for giving hint to Function |  |
| OBJ   | Flag to specify object type                 |  |
| BRK   | Break-related constant                      |  |
| E     | Error code                                  |  |
| ET    | Error code on target                        |  |
| DSP   | Dispatcher-related constant                 |  |
| EV    | Event code                                  |  |
| LOG   | Log   |  |
| · · · |   |  |

The structure is named as shown below. Their names constant of uppercase letters only. Name of the structure = "T\_" ([interface]<the first character of the function name

xxx-yyy> explanation) | <recognizable character string>

The structure used as a member of another structure (nested structure) is written as follows: Name of the structure=<name of structure that contains structure indicated at left>

<up><up>ercase name assigned to member>

Further, the structure is named in lowercase letters as structure tag name. Specifically, the tag name for the structure *T\_ROSEM* is *t-rosem*.

### 1.2.2 Prefixes

When the following prefixes are followed by a variable, it indicates the variable structure or usage.

| Character(s) | Meaning  |
|--------------|--|
| p            | The variable with this prefix is altered when storing a value. |
| pk           | Entity of structure  |
| str          | Null-terminated character string                               |

Table 2: Prefixes

### **1.2.3 Supplementary explanation**

Supplementary explanation characters prefixing a name supplement the meaning of the target variable.

| Character(s) | Meaning                      |
|--------------|------------------------------|
| W            | Wait state                   |
| S            | Send                         |
| r            | Receive                      |
| f            | Free                         |
| С            | Call (rendezvous port)       |
| а            | Acceptance (rendezvous port) |
| run          | Running                      |

Table 3: Supplementary Explanation

### 1.2.4 Explanation

The following characters are used to indicate the meaning of a variable. The abbreviations in *Table 8*, Notation of xxx and yyy, may also be used.

| Characters | Meaning               |
|------------|-----------------------|
| id         | ID number             |
| blk        | Block                 |
| stat       | Status                |
| pri        | Priority              |
| obj        | µITRON object         |
| sem        | Semaphore             |
| tsk        | Task                  |
| type       | Type information flag |
| opt        | Optional item         |
| ptn        | Bit pattern           |
| dtq        | Data queue            |
| msg        | Message               |
| mbf        | Message buffer        |
| SZ         | Size                  |
| fn         | Functional code       |
| prm        | Parameter             |
| ptr        | Pointer               |

Table 4: Explanation

*len* and *sz* indicate the length. They have different units. The *len* unit is the size of an item element. *sz* is indicated in bytes.

#### 1.2.4.1 Suffix

The following suffixes of variables have usage and data in itself.

| Characters | Meaning                     |  |
|------------|-----------------------------|--|
| adr        | Address                     |  |
| cnt        | Stores count                |  |
| lst        | Stores list                 |  |
| ptr        | Pointer storing information |  |
| ofs        | Offset                      |  |
| len        | Length                      |  |

Table 5: Suffixes

The difference between the suffix **adr** and suffix **ptr** lies in the meaning of the target variable. When a variable has the suffix **adr**, it is attached to an item whose address is meaningful. A typical example is a break point (**brkadr**). On the other hand, the suffix **ptr** is attached to the name of a variable that is attached to an item when the information indicated by its address is meaningful. A typical example is the buffer pointer (**bufptr**).

The suffixes **cnt** and **lst** have a special function for the function **rif\_ref\_obj**. For details, see *Section 5.2*.

#### 1.2.4.2 Unique name

The following unique names indicate that the variable has a unique meaning.

| Characters | Meaning  |  |
|------------|--|--|
| result     | Stores result                                      |  |
| storage    | Data storage area, etc. (mainly for write)         |  |
| param      | Parameter  |  |
| flags      | Flag variable/argument                             |  |
| name       | Name   |  |
| length     | Length (when structure contains only one variable) |  |

The following interface identification characters are used to identify the interface with the structure.

| Character | Meaning                 |
|-----------|-------------------------|
| R         | RTOS access interface   |
| Т         | Target access interface |

Table 7: Interface Identification Characters

However, the interface identification characters are omitted only in the following situations:

- Common structure for both interfaces
- Independent structure from both interfaces

### 1.2.5 Function names

All the functions included in the debugging interface take of the form www\_xxx\_yyy (software conponents naming standard). A www is specified according to each interface ("*rif*' for a function on the RTOS access interface or "*tif*' for a function on the target access interface). *dbg* is used for functions that do not come under the RIF or TIF category. For the xxx and yyy portions, see the table below:

| Abbreviation | Complete form    | Meaning                    |
|--------------|------------------|----------------------------|
| alc          | allocate         | Allocation                 |
| brk          | break            | Break                      |
| cal          | call             | Call                       |
| can          | cancel           | Cancel                     |
| cfg          | configure        | Configuration              |
| fin          | finalize         | Finalization               |
| fre          | free             | Freeing                    |
| get          | get              | Getting                    |
| hok          | hook             | Hook function registration |
| ini          | initialize       | Initialization             |
| pol          | poll             | Polling                    |
| ref          | refer (forward)  | Reference                  |
| req          | request          | Request                    |
| rep          | report           | Report (callback included) |
| rrf          | refer (backward) | Backward reference         |
| rst          | reset            | Reset                      |

Table 8: Notation of xxx and yyy

| Abbreviation | Complete form                  | Meaning                         |
|--------------|--------------------------------|---------------------------------|
| set          | set                            | Setup                           |
| sta          | start                          | Start                           |
| stp          | stop                           | Stop                            |
| bls          | block set                      | A set of memory blocks          |
| brk          | break point                    | Break point                     |
| cfg          | configuration                  | Configuration information       |
| cnd          | condition                      | Condition                       |
| ctx          | context                        | Context                         |
| dgb          | debug tool                     | Debugging tool                  |
| fnc          | function                       | Function                        |
| log          | trace log                      | Trace log                       |
| mbh          | memory block on host           | Memory block on the host side   |
| mbt          | memory block on target         | Memory block on the target side |
| тет          | memory on target               | Memory on the target            |
| rdt          | register set description table | Register set description table  |
| reg          | register                       | Register                        |
| rim          | RTOS interface module          | RTOS interface module           |
| stp          | stop by break point            | Stop by break point             |
| SVC          | service call                   | Service call                    |
| sym          | symbol                         | Symbol                          |
| tgt          | target                         | Target                          |

| Table 8: | Notation of xxx a | and yyy |
|----------|-------------------|---------|
|----------|-------------------|---------|

www\_**rep**\_yyy has a special meaning. It is handled as a callback function for the interface www.

When functions added uniquely by an implementer or undefined in this specification are used with this specification, the prefix " $\nu$ " should be attached to xxx to indicate its uniqueness (as with µITRON 4.0) (e.g., *tif\_vcal\_svc*).

# 1.3 Terms and Definitions

The following terms are used in this specifications.

Table 9: List of Terms

| Term                    | Meaning   |
|-------------------------|---|
| Target                  | Program to be debugged or hardware to store such target program                               |
| Debugging<br>tool       | Hardware/software used for debugging (e.g., host computer, probe, and debugging applications) |
| Guideline               | Non-mandatory standards that should be complied with  |
| Agent                   | Support program introduced for specific purpose   |
| Implement<br>dependant  | An unique specification that is determined by an implementer at adoption                      |
| Implement<br>definition | An implement dependant which should be declared to TRON association                           |

## **1.4 Abbreviated Names**

In this document, the following abbreviations are used to represent long names or frequently used names:

| Abbreviation   | Meaning                        |
|----------------|--------------------------------|
| RIF            | RTOS access interface          |
| TIF            | Target access interface        |
| RIM            | RTOS interface module          |
| Register table | Register set description table |

Table 10: Abbreviations

# 2. Overview

# 2.1 Background

Computers are now being used for various purposes. In embedded applications, which account for the majority of applications, the number of associated products is increasing and the software scale is growing gradually to implement more advanced functions. Meanwhile, the time to market (interval between product development and coming on the market) is falling and large-scale applications need to be created quickly.

To complete development of large-scale software quickly, it is necessary to improve the development environment. Improvement of the debugging environment is particularly important. It is not easy to accurately determine the time required for software testing/debugging, which accounts for the greater part of the overall development process. The time spent on debugging depends largely on the performance of tools and debugging personnel's experience.

When an application uses an OS, the OS support provided by debugging tools is an important factor. If the displayed OS internal code for stepping-in or task status are irrelevant to the currently targeted codes which debugging personnel uses, productivity may be decreased.

In the field of embedded applications, the Real-Time Operating System (RTOS), which focuses on real-time capabilities, is widely used in addition to the common OS function. The results of a 1999 survey of RTOS market share are shown in *Table 11*. In Japan, the share of ITRON Specification compliant OSes accounts for more than 30% of the total.

| Category   | Share |
|--|-------|
| Commercially-available ITRON Specification compliant OSes        | 18.8% |
| In-house ITRON Specification compliant OSes                      | 12.0% |
| CTRON Specification complaint OSes                               | 1.0%  |
| Other commercially-available unique specification compliant OSes |       |
| Not used because of OS problems                                  | 3.5%  |
| Not used because no OS needed                                    | 24.3% |

Table 11: OSes Used for Recently Developed Embedded Device

It is not so difficult to create debugging tools that support only one ITRON specification-compliant OS. Such debugging tools already exist. However, it is not easy to provide support for all ITRON specification-compliant OSes. The reason is that the internal structure varies with the respective OS installation method as the ITRON Specification states the API specifications. Regarding debugging tools dependent on the internal structure, RTOS-related modules might have to be rewritten whenever a new ITRON specification-compliant OS is released. The development environment of ITRON specification-compliant OS has another problem.

That is, ITRON specification-compliant OS is provided by the manufacturer of the chip to be embedded while OS debugging tools are provided by the tool vender dedicated to creating tools.

It causes difficulty in keeping adjustability of tool and OS.

There would be no problem if everything from the OS to debugging tools is supplied by one company. However, it would be difficult for two divisions of different companies to cooperate with development. Therefore, it is difficult to maintain consistency between tools and OSes. Under these circumstances, the user may be afraid of possible debugging environment changes and reluctant to use the latest ITRON specification-compliant OS even when programs running on ITRON specification-compliant OSes with a high degree of portability. It has been difficult to continue supplying a standard debugging method for ITRON-compliant OSs due to the above-mentioned problem.

It was therefore pointed out that the development environment is inadequate for ITRON specification-compliant OSes. Although ITRON specification-compliant OSes have nearly 30% domestic share, the survey in 1999 revealed that more than 20% of engineers pointed out this problem (*Table 12*).

| Description                                  | Percentage |
|--|------------|
| Inadequate development environment and tools | 22.9%      |
| High dependency and poor portability         | 12.9%      |
| Insufficient software components             | 11.5%      |
| Insufficient number of engineers             | 7.8%       |
| Insufficient functionality                   | 4.4%       |
| Excessive resource requirements of OS        | 4.4%       |
| Other  | 18.9%      |
| No significant deficiencies                  | 17.2%      |

| Table 12: Shortcomings of ITRON Specifica | tion-compliant OSes |
|---|---------------------|
|---|---------------------|

To solve the above-mentioned problem, it is necessary to standardize the interface between the RTOS and debugging tools. When the interface is standardized, it is possible to use any combination of debugging tools and ITRON specification-compliant OSs. As a result, it is possible to offer an RTOS level debugging environment with an increased degree of freedom. The ITRON Debugging Interface Specification in this document was developed by the ITRON

Debugging Interface Specification Working Group, which started in February 1999.

# 2.2 Standardization Objective

The main objective of the ITRON Debugging Interface Specification Working Group is to establish an interface for adding RTOS support functions to debuggers.

The significant items were defined by the Working Group to achieve the above objective as follows:

#### • Furnish high degree of scalability

To handle processors ranging from 8-bit low-speed processors to 32-bit high-speed processors

• Develop specifications for variety of debugging environments

To offer an interface that is commonly applicable to software Debuggers, ICE, JTAG Emulators, software Emulators, etc.

• Create interface without limiting functionality to ITRON specification-compliant OSes

To offer an interface that is available for of debugging the other RTOS and software modules as well

# 2.3 Approaches to Standardization

To develop the interface specification, we conducted interface specification studies from various viewpoints. This section states the approach plans for interface specification studies, including their merits and demerits, as well as the adopted plan and reasons for adoption.

## 2.3.1 Approach plans

### Approach 1: Fixing object information

This method uses a stronger binary level standard instead of the current name-only standardization level to bind a control block that retains the status of objects defined by the  $\mu$ ITRON specification. It provides compatibility between OSes by uniquely determining the block storage site, alignment, etc.

#### • Merits

Realizes ITRON debugging interface implementation without any modifications to debugging tools.

#### • Demerits

Current commercial OSes mostly unsupported Dependent on CPU architecture Originality of each company lost

### Approach 2: Implementing support function on target side

This method standardizes the differing information among RTOSes when it is acquired from the target. It can be classified into the following two types depending on the function implementation location.

#### Implementing support function as task

The support mechanism is introduced as a task. If, for example, there is a memory management unit (MMU) within the target, the OS internal information cannot be read because the support function is implemented by the task. However, other tasks are unlikely to be affected.

#### Implementing inside RTOS

The support mechanism is directly introduced into the RTOS. Detailed information can be obtained. The effect of the MMU is averted. However, other tasks are likely to be affected.

#### Expanding debug monitor

This method expands a debug monitor that is used for target debugging. The RTOS operations are likely to be affected.

#### • Merits

Wide range of OSes, including existing ones, covered

#### • Demerits

Burden on target (both CPU and memory resource)

If the MMU or protective mechanism is located in the target, it is necessary to furnish the kernel with support functions, etc. As a result, the structure will be complicated.

### Approach 3: Introducing support module within debugging tool

This method incorporates a module with the function for RTOS to get information into a debugging tool, and standardizes a series of associated functions.

#### • Merits

Various OSes, including existing ones, covered Load on target minimized

#### • Demerits

Flexibility of the module is required to be incorporated in debugging tool.

### 2.3.2 Approach selection and its reasons

The ITRON Debugging Interface Specification Working Group examined the above three approaches and adopted Approach 3 (Introducing support module within debugging tool). The prime reason is that it was easy to switch from the former debugger design to the design based on the ITRON Debugging Interface Specification.

In most previously created debugging environments, many RTOS level debugging support mechanisms are incorporated in the target (Approach 2) to permit RTOS level debugging. Under these circumstances, support modules should be newly incorporated in debugging tools when Approach 3 is used. However, regarding debugging tools, it is just that the target functions are transferred to the host. For RTOS manufacturers, it is just that the write destination merely changes from the RTOS kernel interior or debugging support task to a support module. Therefore, debugging tool vendors and RTOS vendors can both switch to a new environment without wasting previous assets.

This approach does not conflict with the previously employed approach. Therefore, RTOS manufacturers can implement the above-mentioned mechanism as needed. If, for example, all functions cannot be provided by support modules alone or a high degree of scalability can be attained by introduction, the support mechanism will be provided within the target.

Even in this situation, Approach 3 is instrumental in reducing the amount of information transfer between the host and target. If Approach 2 is used, a problem arises because the information between the target and debugging tools needs to be standardized. However, when Approach 3 is used, it is just necessary that the information be standardized before and after support modules existing in the host. Therefore, the debugging support mechanism within the target merely exchanges the required minimum information with the debugging tools. Eventually, when the support module expands internal information and reshapes it to a standard type, the previous functions can be realized with minimum information transfer to the target computer and minimum load.

For these reasons, the ITRON Debugging Interface Specification Working Group selected Approach 3.

# 2.4 Concept

The ITRON Debugging Interface Specification is developed to improve the debugging environment for applications that use a  $\mu$ ITRON specification-compliant OS. The figure below shows the debugging interface concept diagram:

Host Target Debugging tool RTOS S-GL Debugging task RIF RIM TIF User User Interface application History info mation storage reg ion reliminary his Symbol RIM-dependent OS history storage region rage region information input/output

Figure 1: ITRON Debugging Interface Specification Concept Diagram

To enable the host to get the RTOS-dependent information on the target, the ITRON Debugging Interface Specification has the concept of one module and the definitions of two associated interfaces and one guideline.

#### • Support function guideline

This guideline determines the functions related to the RTOS support functions that are to be implemented in the debugging tools and their details. These guidelines make it enables standardization of the terms and similar functions among the debugging tools that support the ITRON Debugging Interface Specification, and assure the minimum functions for the user. These guidelines are also used to define the two interfaces (RIF and TIF) described later.

#### • RTOS interface module (RIM)

This module notifies a debugging tool of the RTOS internal information and translates RTOS-dependent instructions that are not understandable to the debugging tool into understandable instructions. It is provided and incorporated into a debugging tool by an RTOS manufacturer. (Typical providing means are C language source program and Windows DLL.) This module is the core of this specification.

#### • RTOS access interface (RIF)

When a debugging tool performs an RTOS-dependent debugging operation with the RIM function, it uses the RIF as the interface. It provides a debugging tool with a means of knowing the RTOS current status. It consists of a total of 21 functions (callback functions included) that are defined in C language API format. It offers functions, including getting RTOS object details and context.

#### • Target access interface (TIF)

To answer a request issued by a debugging tool via the RIF, the RIM needs to access the target and RTOS with the debugging tool function. The target access interface, which consists of 31 functions and callback functions that define the basic debugging tool functions, provides the RIM with debugging tool functions to cope with such a situation. This interface offers memory read/write, run/break, and other functions. The other modules are described below:

#### • Previous history storage region

This region is used to temporarily store log information while getting a trace log.

#### • Standard information storage region

This region is used to store a trace log, etc., in the standard format for the ITRON Debugging Interface Specification. The stored information can be viewed with a standard format compliant viewer instead of support of debuging tool.

#### • RIM-dependent input/output

When the RTOS has advanced debugging options or handles unique implement-dependent information, the standard information input with a debugging tool may be insufficient. In such a situation, the RIM-dependent input/output is used. This RIMindependent input/output standardizes a part of a debugging tool user interface and permits the RIM to be interactive with the user. (This function is not supported by the current specification.)

In the ITRON Debugging Interface, a debugging tool and the RTOS interface module (RIM) incorporated in the debugging tool transfer data with each other to realize debugging tools RTOS-compliance even when they do not support RTOS. The next section provides an example to explain the operation principles.

### 2.4.1 Operation

This section explains getting ID1 task status as an example.

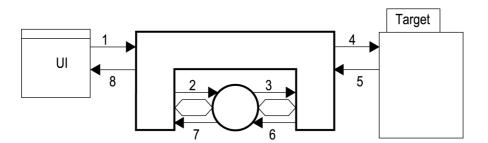


Figure 2: Getting ID1 Task Status

- 1. The user issues a request for getting the ID1 task status.
- 2. To refer the RTOS internal status, the debugging tool sends a request for an ID1 task status to the RIM.
- 3. The RIM refers to the symbol table, etc. for the address of task control block (TCB) that corresponds to the task ID1, and requests the debugging tool to read the associated memory on the target.
- 4. The debugging tool uses an existing function to read the specified memory on the target.
- 5. The read memory data is notified to the debugging tool.
- 6. The debugging tool sends the data read in step 3 to the RIM.
- 7. The RIM decodes the received data in accordance with the TCB data and then forwards it to the debugging tool in the standardized form.
- 8. The display screen shows the ID1 task status in accordance with the result.

When the RTOS and RIM are offered as a set, the debugging tool can access the RTOS-dependent information without knowing the details of the RTOS internal structure.

# 2.5 Characteristics

This section details the distinctive characteristics of the ITRON Debugging Interface Specification.

### 2.5.1 Two break methods with task ID

For the RTOS support function of a debugging tool, the break function is important as it breaks task at a specific operation performed by a task with a specific task ID. If this function is not provided for situations where two or more tasks share the same module, number of nonessential operations increases with an increase in the number of tasks. For example, execution resumption must be repeated manually until a break occurs at the task to be focused.

The ITRON Debugging Interface Specification implements two break functionalities for specific tasks in order to achieving one of the goals of covering plural debugging tool. Another objective of this break function is to utilize a highly functional debugging tool which fails its full expected performance due to use of function that is standardized in consideration of lowgrade debugging tools.

### Method 1: Break by callback routine based on RIM

Debugging tools that are incapable of getting a task ID and other RTOS-dependent information will be turned into an RTOS support debugging tool with RIM, as described earlier. This method performs a task ID dependent break with a break generation callback of RIM, which is the core of the interface.

It is assumed that the following types of debugging tools will use this function:

- Having execution break function with respect to specific address
- Having no conditional break mechanism
- Having no RTOS-dependent mechanism

This function is detailed below with reference to an example. In the example, it is assumed that a break occurs when a task with the task ID number 1 executes address 0x12345678.

- 1. The debugging tool requests the RIM to set an address 0x12345678 execution break for task ID1.
- 2. The RIM sets the address 0x12345678 execution break for the debugging tool.
- 3. The user executes a program.
- 4. The program executes address 0x12345678. The debugging tool performs a break.
- 5. The debugging tool uses the callback function to notify the RIM of the occurrence of a break.
- 6. The RIM checks the region for storage of the currently executed task ID to determine whether or not to perform a halt, and then notifies the debugging tool of the result.
- 7. When the RIM notifies the debugging tool that the conditions are satisfied, the debugging tool completes a break operation and notifies it to the user. If the debugging tool is notified that the conditions are not satisfied, it aborts the break operation and resumes program execution.

This break method has two characteristics. One is a task ID based break can be operated even when the debugging tool is not highly functional. The other characteristic is that nearly all RTOSes can be covered, because the RIM determines whether or not to operate a break.

However, this break method has a disadvantage in that the number of callbacks and the load on the host increases if a large number of breaks are set. When remote debugging is conducted via a serial port in particular, the task ID is checked at each break, considerably increasing the overhead.

Even if the RIM does not decide on performing a halt in the break notification sequence, the target remains stopped during the decision-making period. For a program with severe time limitations, such an unnecessary break could cause a malfunction or an inability to detect errors to be debugged.

# Method 2: Conditional break by debugging tool after getting break condition

This method is used in case that a conditional break mechanism is already implemented in a debugging tool. In response to a request, the RIM notifies equivalent conditions to a debugging tool.

It is assumed that the following types of debugging tools will use this function:

- Having execution break function with respect to specific address
- Having conditional break mechanism
- Having no RTOS-dependent mechanism

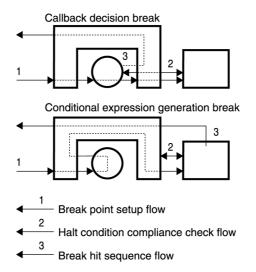
When this method is used, the RIM does not set a break point itself. In the method 1, the RIM would merely generate a conditional expression for a conditional break equivalent to a conditional judgment formed by the RIM, and return the generated conditional expression to the debugging tool. The debugging tool adds a conditional expression as needed to the obtained condition, and then sets a conditional break directly.

In marked contrast from the description in the method 1, this method does not perform a callback even at a break hit. Therefore, when the debugging tool has an extremely advanced conditional break mechanism, a break mechanism dependent on RTOS information can be established without generating unnecessary overhead.

The following conditions are now applicable to this function.

- Memory address
- Data length (in bytes)
- Value
- Condition (equal to, greater than, less than, or not equal to)

*Figure 3* shows two types of breaks and their difference in program flow. Parts indicated by solid lines represent the paths between different programs (between the RIM and debugging tool or between the target and debugging tool). Clearly an increase in the number of solid lines increases the program overhead. Parts indicated by dotted lines represent regions within the same program. Numbered arrow marks respectively represent a flow for setting a break point, a flow for a program for determining whether or not to stop the operation, and a flow for notifying a break hit to the user after the decision of a break hit.





### 2.5.2 Scalable debugging environment

The field of embedded applications is characterized by the fact that many bugs that should be detected are not encountered depending on the situation. For example, a bug may occur only in situations where a time-critical task is executed at a specific timing. A typical problem would be I/O read wait negligence after an I/O write. When a break point is set immediately before an I/O read that is performed stepwise, no error occurs in debugging operation because an adequate wait is taken by a break before the start of the I/O read. However, if execution is performed in the same manner as in an actual environment, an error occurs.

Regarding bugs that are timing-dependent, the full function of a debugging tool may cause unfavorable results as stated below. When simplified RIM implementation is completed for the aforementioned break support function of the ITRON Debugging Interface, timing-dependent bugs may not always occur depending on the time of the round trip between the RIM and target for making a decision.

For the architecture of the ITRON Debugging Interface, on the other hand, the RIM and RTOS are both supplied by an RTOS manufacturer. It is therefore possible to supply two or more sets of the RIM and RTOS depending on the situation to enable the user to select the best combination for the user environment.

Depending on whether RIM or RTOS has a larger number of debugging support functions, the following characteristics can be provided even if the same function is offered.

#### • Implementation with greater importance to RIM side

When a larger number of functions are implemented in the RIM, applications can be debugged in an environment that is very close to the one for the release time. As a result, the load on the target can be reduced.

#### • Implementation with greater importance to RTOS side

When a larger number of functions are implemented in the RTOS, the time required for communication between a debugging tool and target can be minimized. This results in increased response speed.

When the RIM and RTOS are supplied with source code, the RIM itself can be reconfigured with respect to the RTOS that is freely reconfigurable as needed for applications. To avoid allocating memory space for unused function in the RIM or unnecessary debugging support within the RTOS, the RTOS can be reconfigured to support only the required abilities. Furthermore, a best suited RIM for debugging the RTOS and that without unnecessary functions, can be generated to minimize useless overhead while debugging.

As an example, examine a situation where a high-speed break must be supported. To excuse a high-speed break, it is necessary to minimize the amount of communication between the target and debugging tool, which is a bottleneck in the current debugging environment. When all functions provided by the ITRON Debugging Interface Specification are implemented with greater importance placed on the RIM side, the modules within a debugging tool determine the conditions that are dependent on the RTOS. Therefore, the target-to-debugging tool communication forms a bottleneck. When a high-speed break must be provided, the objective will not be achieved by normal means because of the above-mentioned problem.

To solve this problem, the break hit decision routine implemented in the RIM should be incorporated in the RTOS. When this method is used, the task ID decision routine is embedded in the RTOS so that a break point is set inside the RTOS (this is not a place where a break is normally positioned). An instruction for calling the routine is positioned at a place where a break point should normally exist. This ensures that the debugging speed increases because the amount of communication between the host and target dramatically decreases. However, the routine placed within the RTOS causes a larger amount of overheads to the target than that in normal situations. The debugging personnel should exercise judgment to select one of the various methods.

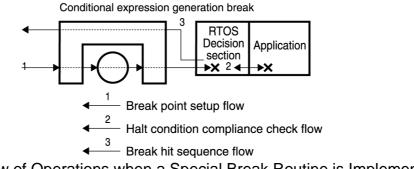


Figure 4: Flow of Operations when a Special Break Routine is Implemented

# **3. Common Regulations**

This chapter explains the common concepts in the ITRON Debugging Interface Specification.

# 3.1 Interface Function Registration/Unregistration

The ITRON Debugging Interface Specification ensures that all functions are available for a debugging tool or RIM when the pointers to them are registered in the structure  $T_{INTERFACE}$  that stores interface function pointers.

All functions offered by the ITRON Debugging Interface must be called by acquiring the pointers to the functions from the above-mentioned interface structure, except for **dbg\_ini\_inf**. Except when functions are bound statically, the function pointer values registered in the interface structure may change. Therefore, use of a local copy or similar processing operation must not be performed, because the changes will not be reflected.

The structure  $T_INTERFACE$  stores the pointers to all the interface functions. Structure members are arrayed in the order of entries in the specifications. Consequently, the pointers to functions that are outside the scope of the specifications are arrayed in random order. Structure members for all the pointers to nonexisting or unsupported functions must store NULL (= 0). Therefore, before calling interface initialization related functions ( $dbg_ini_inf$ ,  $dbg_ini_rim$ ), the debugging tool must put NULL into all pointers to the unsupported functions included in the interface and functions possessed by the RIM.

The following example shows a debugging interface initialization routine for the debugging tool side:

Program source /\* Interface structure initialization \*/ ZeroMemory(&interface, sizeof(T\_INTERFACE)); /\* TIF function registration \*/ interface.tif\_xxx\_yyy = xxx\_yyy; /\* Interface initialization \*/ dbg\_ini\_inf(...); /\* RIM initialization \*/ if( interface->dbg\_ini\_rim != (void \*)0I) (\*interface->dbg\_ini\_rim)(...); Program source

# 3.2 Consistency

The term consistency means that data is retained throughout a single operation. The term consistency assurance means assuring that data agrees with the information on the target throughout a single operation.

The operation is judged to be inconsistent if the system is unstable (e.g., operation in a critical section of an OS) when, for example, an RTOS-dependent information read process is executed.

When the debugging tool performs a process after stopping the user target, you may conclude that all functions assure consistency. However, if the user target is operated in a critical section of an OS while it is halted, consistency is not assured.

Conditions for function and consistency assurance are listed below:

• Single memory block read (tif\_get\_mem) When a procedure is performed to read a specified memory block t

When a procedure is performed to read a specified memory block, the targeted memory block must not be written to.

• Plural memory block read (tif\_get\_bls)

When a procedure is performed to read a specified memory block, no targeted memory blocks must be written to. (If a single memory block is called more than once, the consistency among the blocks is not assured.)

#### • Task status retrieval (rif\_ref\_obj)

The current execution position must not be a critical section of a current OS. In addition, the pointer to the TCB and the TCB itself must be read with consistency assurance. Further, there must be no contradiction in the data constructed with the read information.

# 3.3 Prohibition on Target Halt

The prohibition on target halt means that the target operation related procedures defined in the ITRON Debugging Interface Specification must not be used. When the target is requested to continue running in all operations, these functions must not be called.

Target operation-related functions that are defined in the ITRON Debugging Interface Specification are listed as follows:

- Target execution tif\_sta\_tgt
- Target stop tif\_stp\_tgt
- **Target execution break** tif\_brk\_tgt
- **Target execution resumption** tif\_cnt\_tgt

For some functions, 'consistency assurance' and 'permission for target halt' may be used simultaneously. In such an instance, the RIM must return the  $E_NOSPT$  error when consistency cannot be assured permanently without halting the target, also the RIM must return  $E_FAIL$  when consistency cannot be assured temporarily without halting the target.

# 3.4 Types

This section describes unique types defined in the ITRON Debugging Interface Specification.

| Type name | Meaning   |
|-----------|---|
| BITMASK   | Bit mask (detailed later)   |
| ER        | Move than 16-bit integer for storing error code   |
| FLAG      | 32-bit unsigned integer   |
| ER_ID     | ID or ER, whichever integer greater<br>A positive value indicates ID and negative value indicates ER. |
| DT_xxx    | Identical type that large enough to store variable defined as xxx in ITRON Kernel Specification       |
| ID        | Unsigned integer that large enough to store object number on debugging interface                      |
| INT       | Signed integer that exists on host with natural length  |
| UINT      | Unsigned integer that exists on host with natural length  |
| VP        | Void pointer on host  |
| VP_INT    | Type that large enough to store VP and INT  |
| LOGTIM    | Integer that indicates log time (unit defined at implementation)                                      |

Table 13: Unique Types

Further, a type beginning with the prefix  $DT_{-}$  is defined to store variables of a type defined in the target ITRON kernel specification within the RIM and debugging tool. This type is 'a variable that is large enough to store target data'. It may not always coincide with the target type size. (When the target INT is 16 bits,  $DT_{-}INT$  can be 32 bits.)

Even if a defined type name is the same as the type of the ITRON kernel specification, the debugging interface basically concludes that it does not comply with the ITRON kernel specification. More specifically, ER and ID are defined in the ITRON Kernel Specification. However, they are uniquely defined in the ITRON Debugging Interface Specification as well.

# 3.5 Bit Mask

The ITRON Debugging Interface uses a bit mask in order to set enabled or disabled. A bit mask is a set of 1-bit flags.

The first item of the bit mask corresponds to the LSB. Therefore, when expressed in C, the status of the n-th flag must be stored so that it can be got as indicated below:

| Program source        |  |
|-----------------------|--|
| (( bitmask >> n) & 1) |  |
| Program source        |  |

Bit masks are classified into the following types according to length:

| BITMASK    | With natural length that exceeds maximum count used within specification |
|------------|--|
| BITMASK_8  | 1 byte (8 bits)  |
| BITMASK_16 | 2 bytes (16 bits)  |
| BITMASK_32 | 4 bytes (32 bits)  |
| BITMASK_64 | 8 bytes (64 bits)  |
|            |  |

When a bit mask with a length not exceeding 64 bits is to be created, the minimum specified type meeting the requirements must be used.

When the length of a bit mask exceeds 64 bits or cannot be fixed, the bit mask must be defined as a 1-byte bit mask array (**BITMASK\_8**[]). Therefore, when expressed in C, the n-th item must be stored so that it can be read with the following syntax:

| Program source                     |  |
|------------------------------------|--|
| (( bitmask [n>>3] >> (n & 7)) & 1) |  |
| Program source                     |  |

# 3.6 Structure and Keys of Getting Information

To get information, the ITRON Debugging Interface Specification uses a special structure and a key for specifying the information to be got.

The following functions are used to get the information that applies this rule.

- rif\_ref\_cfg : Get of kernel configuration
- dbg\_ref\_dbg : Get of tool information related debugging
- dbg\_ref\_rim : Get of information related RIM

To specify the information to be got, the ITRON Debugging Interface Specification uses key code consisting of four 8-bit integers. In this document, the key codes are described as follows. Within a program, etc., the prefix  $INF_{-}$  may be attached to a key to indicate that the key is a key for getting information.

```
Key code := first key ["." second key ["." third key ["."fourth key ]]] (Example: BREAK.CONDITION.MAX, INF_HOST.INF_NAME)
```

The second and subsequent keys of a key code can be omitted. Omitted keys are handled as DEFAULT = (0).

The structure of getting information *T\_INFO* is detailed below: typedef struct t\_info\_result\_buf

typedef struct

| UINT sz | : Buffer size   |
|---------|---|
| VP ptr  | : Pointer to region where character string or special type be |
|         | stored  |

} T\_INFO\_RESULT\_BUF;

| typedef union           | t_info_result                           |
|-------------------------|---|
| INT value<br>T_INFO_RES | : 32-bit signed integer<br>SULT_BUF buf |
|                         | : Value of special type                 |
| typedef struct          | t info                                  |

{

}

char key[4] : Key for specifying information
T\_INFO\_RESULT result:Corresponding value for key
T\_INFO;

Two types of information can be got: 32-bit integer, and character string or special type. The information type can be presumed from the most significant bit of the last key. In the above example where "**BREAK.CONDITION.MAX**" is used, the information type can be derived from the third key (**MAX**). The table below shows the relationship between the type and the most significant bit of the last key.

Table 14: The most Significant Bit of the Last Key and Got Information Type

| Most significant bit | Got type                         |
|----------------------|----------------------------------|
| 0                    | 32-bit integer                   |
| 1                    | Character string or special type |

 $T_INFO::result.buf.sz$  is a variable that retains the length of the buffer for getting the character string. However, when a character string or special type is read, its length is stored in  $T_INFO::result.buf.sz$ . When an integer value is read, the value is undefined.

A storage region must be furnished separately by the caller for getting of a character string or special type. The caller gets an adequately large storage region. It stores the pointer to the T\_INFO::result.buf.ptr acquired region in and the acquired size in **T INFO::result.buf.sz**. The callee stores the information about character strings and special types in a specified region in such a manner that the transfer length does not exceed the got Since a terminal symbol is always attached to a character string, in case that size. **T\_INFO::result.buf.sz** is set to 1, no read data is obtained even if the function ends normally. If **T INFO::result.buf.sz** is set to 0, the **E PAR** error occurs.

If the buffer size is smaller than the transfer data length in situations where a special type is to be read, the behavior of the function is stipulated by an 'implement definition'. However, if  $T\_INFO::result.buf.sz$  is 0, the  $E\_PAR$  error occurs.

If an invalid key code<sup>\*</sup> is contained in one of the  $T_{INFO}$ s, which is specified as an argument, in situations where two or more items of information are read simultaneously, the function turns out to an error. In such an instance, the function does not give a report or assurance about whether information other than the invalid key code is read correctly.

Key code insertion occurs so that the first key is the first item for the array ( $T_INFO::key$ ). To clarify operations, the example below shows the implementation of the key code generation function (in C++).

```
Program source

static char StringBuffer[MAX_STRBUF_LENGTH];

static inilne void MAKE_KEYCODE

(T_INFO * info, char key1, char key2 = 0, char key3 = 0, char key4 = 0)

{

info->key[0] = key1;

info->key[1] = key2;

info->key[2] = key3;

info->key[3] = key4;

info->result.buf.sz = MAX_STRBUF_LENGTH;

info->result.buf.ptr = StringBuffer;

}

Program source
```

The key code "**0.0.0.0**" has a special meaning. When "**0.0.0.0**" is passed as a key code, the function of getting information returns a succeeding key code of previously got key code. Further, if the first element of a key code array passed as an argument is "**0.0.0.0**", that element denotes the first key code, and the information acquisition function gets a key code with the smallest value.

In other words, when there are five  $T_{INFO}$  arrays with a key code "**0.0.0.0**", the information corresponding to each arraied information from first to fifth is got. However, operations performed at execution of a subsequent function remain unchanged even after continuous acquisition by "**0.0.0.0**". Therefore, note that the same information is got even if a function is executed two or more times using the  $T_{INFO}$  arrays, all of which consist of "**0.0.0.0**".

<sup>\*.</sup> The 'invalid key code' refers to a key code that is neither defined by the ITRON Debugging Interface Specification nor contained in a unique specification. All key codes defined by the ITRON Debugging Interface Specification must have a certain value.

| Program source //Checks whether each functional unit of RIF is supported<br>T_INFO support[6];                              |
|---|
| MAKE_KEYCODE (&support[0], INF_RIF, INF_UNIT, INF_OBJ, 0);<br>for(i = 1;i<6;i++)<br>MAKE_KEYCODE (&support[i], 0, 0, 0, 0); |
| //Now, everything from RIF.UNIT.OBJ to RIF.UNIT.CTX will be got.<br>dbg_ref_rim (support, 6, 0);                            |
| Program source  |

Since this structure of getting information structure is supported by more than two function, it is conceivable that different functions may use different information key codes (e.g., the **CFG** key may be used for **dbg\_ref\_dbg**). Whether the function returns an error, associated value, or invalid value in such an instance is determined by an 'implement definition'. The caller must not assume that information can be got even if the function does not match a key code, or must not expect that an error will be reported when such a procedure is performed.

Each vendor can freely create the key for getting information instead of the use of the key defined in the ITRON Debugging Interface Specification. In such a situation, it is strongly recommended that the second and third high-order bits of the key<sup>\*</sup> are both 1. The ITRON Debugging Interface Specification assures that no key definitions formulated in the future will overlap this range.

<sup>\*. 64</sup> keys in total (0x60-0x7f and 0xe0-0xff).

# 3.7 Error Codes

## 3.7.1 E\_xxx error and ET\_xxx error

Error codes defined as  $E_xxx$  in the ITRON Kernel Specification are expressed as  $ET_xxx$  in the ITRON Debugging Interface Specification. Error  $ET_xxx$  represents an error that may be caused by target operations. On the other hand, error  $E_xxx$  represents an error that may occur at the host. For example,  $E_NOMEM$  means that an insufficient memory error has occurred at the host, and  $ET_NOMEM$  means that an insufficient memory error has occurred at the target. Error  $ET_xxx$ , which denotes an error at the target, has the same value as the error in the ITRON Kernel Specification. On the other hand, error  $E_xxx$ , which denotes an error that may occur at the host, is defined at a position 128 units away from the position in kernel specification. For example, when  $ET_ID$  is -18,  $E_ID$  is -146.

## 3.7.2 Common errors

Common errors are errors that may occur to all functions defined in the ITRON Debugging Interface Specification.

# E\_OK

Processing ended normally.

## **E\_NOMEM**

Memory was not allocated to host due to memory insufficiency.

## **E\_NOSPT**

Function is not supported. This error occurs when the function specified by a flag is not implemented or is inoperative.

## E\_FAIL

Function could not answer the request due to some factor. However, this error is not serious enough to affect target program execution. If the request is issued again, it may be executed properly. This is a general error that is not serious.

When a function returns this error, the status internally changed by the function must be restored to such a level<sup>\*</sup> that the meaning is the same as that prevailing at the function start. Further, it must not be assumed that a debugging tool calls a function with the same parameters (retry) immediately after it caused an error.

(Example of **E.FAIL** error: As the current execution position was in the kernel's critical section at *rif\_ref\_obj* issuance, queue processing was not properly achieved. When *tif\_set\_reg* was issued, all the registers were not written into.)

<sup>\*.</sup> If an argument is invalidated when a function ends with an error, the argument itself is also invalidated. Therefore, the values of the argument need not to be restored because the both meanings are equivalent in the end. When implementation is performed in such a manner that allocated memory is freed at a certain time, absolutely unused memory need not to be freed on the spot.

# E\_SYS

Function could not answer the request due to some factor. And target computer suspends its execution with an inconsistent state. Even if the request is issued again, normal processing is not performed. This is a general error that is serious. If a function for the target access interface used within an RTOS access interface function terminates unexpectedly with  $E\_SYS$ , it must return  $E\_SYS$ .

(Example: When *rif\_ref\_obj* issued, memory read mechanism of debugging tool did not normally operate and failed to get information. While writing *tif\_set\_reg* to a register, it failed to complete the write process so some register values were not updated.)

When the  $E_SYS$  error occurs, a debugging tool should notify the user of the fatal error and state clearly that the operations of the debugging environment (target and debugging tool) are unstable.

# 3.7.3 Similar errors

This section explains the differences between similar errors defined in the ITRON Debugging Interface Specification.

# E\_ID and E\_NOID

#### • E\_ID

The specified ID range was outside the valid range. The error recurs as long as an ID number within the specified ID range is used.

#### • E\_NOID

ID numbers were not sufficient to assign ID automatically. This error recurs until at least one ID number for automatic assignment is available by means of object destruction and so on

# ET\_OBJ, ET\_NOEXS, and ET\_OACV

#### • ET\_OBJ

Although the object assigned to the specified ID existed at the target, the operation was not performed successfully. The error recurs until the cause is removed. (For example, Function reports *ET\_OBJ* during exclusive kernel's operation (critical section) of the object.)

#### • ET\_NOEXS

No object with the specified ID exists at the target. The error recurs until the object assigned to the specified ID is generated.

#### • ET\_OACV

Although the object assigned to the specified ID exists at the target, the operation was denied because of an object access violation (e.g. privilege fault). The error recurs until the privilege level of the caller or callee, etc., is changed.

# 3.8 Variable-Length Storage Region

The ITRON Debugging Interface Specification uses the following two methods to obtain a task ID list and other variable-length information.

#### • Separate-space variable-length region (suffix -/ST)

The region for variable-length information storage will be allocated separately from the structure of getting information. This method is used when, for example, the same structure contains plural item of variable-length information.

#### • Same-space variable-length region (suffix *-ary*)

The region contiguous to the get information structure will be used as the region for getting variable-length information.

Details are given in the following subsections.

### 3.8.1 Separate-space variable-length region

The separate-space variable-length region consists of variables with two unique suffixes and a region for variable-length data storage.

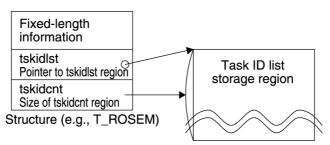


Figure 5: Separate-space Variable-length Region (Task ID)

#### • Suffix *Ist*

This variable stores the pointer at the beginning of the region that stores variablelength data.

#### • Suffix cnt

This variable stores the size of the variable-length data storage region (in item units).

In the specification, the above variables are described as a pointer variable with the suffix *lst* and are contiguous to a variable with the suffix *cnt*.

## 3.8.2 Same-space variable-length region

The same-space variable-length region consists of a variable that indicates the size of the storage region and a region contiguous to the structure that is used as the variable-length data stor age region.

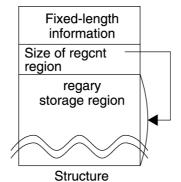


Figure 6: Same-space variable-length Region

#### • Suffix ary

Array that stores variable-length data

• Suffix cnt

Variable that stores size of array that stores variable-length data (in item units)

In the specification, the above is described as an array or pointer variable that has the suffix *ary* and is contiguous to a variable with the suffix *cnt*.

# 3.9 Identification Number (ID)

The ITRON Debugging Interface Specification assigns an identification number (ID) to a setting for identification purposes when break point or memory polling (watch point), etc., setting is performed. However, note that this identification number (ID) differs from the ID defined by the ITRON Kernel Specification.

IDs can be assigned to the following functions:

- RIF break point
- TIF break point
- Polling (watch point)
- RIF log
- TIF log

The characteristics of the IDs are summarized below:

• The value is 1 or greater positive quantity.

0 or less-numbered cannot basically be handled. When a normal method is used, setup items with an 0 or less-numbered value cannot be operated.

#### • ID values are not always consecutive.

Even when IDs are assigned continuously with the automatic number assignment function, etc., such assigned values are not always consecutive.

#### • The value may be reused.

Once an ID is freed, it may be reused. However, two or more setup items cannot exist with the same ID and function.

# • The values are independent of each other as far as they have different function.

An ID is assigned to each function. Therefore, setup items for the same functions (e.g., TIF break point and RIF break point) may have the same ID. However, the entities of the setup items differ as far as they have different functions even if they have the same ID.

The IDs assigned to the above five functions are declared as an *ID* type. On the other hand, the IDs defined by the ITRON Kernel Specification are declared as a *DT\_ID* type. For the handling of ID type (*DT\_ID* type) variables defined in the ITRON Specification, refer to the *ITRON Kernel Specification* and other relevant documents.

# 3.10 Register Name

The ITRON Debugging Interface Specification uses a character string to identify the registers of the target computer. The following rules apply to the register identification character strings:

#### • Characters

The character string for a register name must consist of uppercase alphabetical letters (A to Z) and numbers (0 to 9).

#### • Character count limitation

No register name may exceed 8 characters (termination included) in length.

#### • Unique name

Each register name must be a name (abbreviation) in a target chip hardware manual or used by an assembler created by a target chip manufacturer. If different names are used to indicate the same register between target and debugger, alias should be given to the register name in debugger side. However, the name must clearly indicate the characteristics of the register.

The following functions use register names:

• rif\_get\_rdt : Get of description table

# 3.11 Flag

The ITRON Debugging Interface Specification provides all functions with flags for function selection (except for callback function and some supported functions). These flags are used as part of parameters to use functions defined in the ITRON Debugging Interface Specification, including the consistency assurance and automatic number assignment.

The bits of these flags have the following meanings:

| Table 15: | Functions of Flags |
|-----------|--------------------|
|-----------|--------------------|

| Bit mask   | Meaning  |
|------------|--|
| 0xFF000000 | Flag with prefix <b>FLG_</b> , defined in this specification         |
| 0x00FF0000 | Reserved   |
| 0x0000FF00 | Flag region that can be defined freely by the RIM and debugging tool |
| 0x000000FF | Option for each mechanism (Begins with <b>OPT_</b> )                 |

**FLG\_DEFAULT** (= 0) indicates a state with no flag.

For these flags, new items can be added by each vendor. In such a case, use of low-order bits 8 to 15 is strongly recommended. The ITRON Debugging Interface Specification assures that no new flag will be defined in that region.

Every function defined in the ITRON Debugging Interface Specification returns the  $E_NOSPT$  error when an incoming flag cannot be processed by it.

# 3.12 Register Set Description Table

The register set description table consists of information of register value storage location and register name. The RIM and debugging tools operate the registers and context in accordance with the information written in this register set description table.

The following functions handle the register set description table:

| rif_get_rdt | Get of description table |
|-------------|--------------------------|
| rif_get_ctx | Get of task context      |
| rif_set_ctx | Set of task context      |
| tif_get_reg | Read of register value   |
| tif_set_reg | Write of register value  |

The register set description table structure (*T***\_GRDT**) is shown below:

```
typedef struct
                  t_grdt_regary
{
       char * strname
                        : Pointer indicating register name
                         : Length (in bytes)
       UINT length
                        : Storage offset position
       UINT offset
}
         T_GRDT_REGARY;
typedef struct
                  t grdt
{
  UINT regent
                         : Count of registers
  UNIT ctxcnt
                         : Count of registers that can be contained in context
  T_GRDT_REGARY regary[]
                         : Register information
}
       T GRDT;
```

The register set description table has the following features:

• Stores register name, size, and storage location

The register information ( $T_GRDT::regary$ ) in the register set description table stores the register name, register size (in bytes), and offset which is needed for the kernel to load and store the register value. The register length and offset position are required for getting, setup, and similar operations. These values define the offset position and data length concerning the target register value storage within a region that retains the register value.

#### • Retains context and registers operated by RIM

The register set description table stores two types of information: context information, and register information. The first half of the register set description table lists the registers that can serve as the context for the target OS, and the latter half lists all registers that the RIM may operate.

**T\_GRDT::ctxcnt** retains the context count of the target OS. The first **ctxcnt** registers of **T\_GRDT::regary** are OS task contexts. On the other hand, **T\_GRDT::regcnt**, retains the count of all registers that are written in the register set description table.

#### • Applicable to all register operations

Register operation functions provided by the target access interface refer to the register set description table implicitly. Therefore, in principle, register operation functions never handle registers which is not in the register set description table.

#### •Remains invariable throughout program execution period

The register set description table offered by the RIM does not change throughout a program execution<sup>\*</sup> period. The RIM must not rewrite the contents of the table during execution. Further, the debugging tool must not rewrite the contents of the table that is obtained from the RIM through *rif\_get\_rdt* use.

The four functions using the register set description table, except for *rif\_get\_rdt*, retain the enable/disable identification information (*BITMASK\_8 \* valid*) as an argument. *valid* correlates to each element of *regary*, and the elements are valid when the associated bits are non-zero. Furthermore, the enable/disable identification information obtained as a result of operation is stored again in *valid*.

When *valid* is NULL, all the registers are targeted for operation, and the operation results are not stored.

An example is shown in *Table 16*. In this example, the task context merely has a program counter (PC) and stack pointer (SP). Further, the RIM may operate a status register (SR) and general-purpose register (R14) in addition to the PC and SP.:

| Field      | Description    |
|------------|----------------|
| regent     | 4              |
| ctxcnt     | 2              |
| regary [0] | {"PC", 4, 0}   |
| regary [1] | {"SP", 4, 4}   |
| regary [2] | {"SR", 4, 8}   |
| regary [3] | {"R14", 4, 12} |

Table 16: Typical Register Set Description Table

In accordance with the information contained in the register set description table, the functions for getting *rif\_get\_ctx* and *tif\_get\_reg* store the task contexts and register values in a specified region. The example below shows a typical program execution that is performed using the register set description table indicated in the preceding example:

Program source char buffer[16]; BITMASK\_8 valid = 0xa: tif\_get\_reg (buffer, &valid, FLG\_DEFAULT); Program source

<sup>\*.</sup> The term program execution indicates the range of dbg\_ini\_rim to dbg\_fin\_rim.

When the above program is executed and all the operations are ended normally, the function *tif\_get\_reg*" stores a register value in the variable *buffer* as follows:

|          | <b>U U</b>             |
|----------|------------------------|
| Offset   | Contents               |
| 0 to 3   | Nothing stored         |
| 4 to 7   | Stuck pointer (SP)     |
| 8 to 11  | Nothing stored         |
| 12 to 15 | General register (R14) |

Table 17: Register Storage

# 3.13 Special Blocking Mode

Although, in principle, all of functions execute by the non-blocking mode, ITRON Debugging Interface permits them to execute by the special blocking mode. It is assumed that the special blocking mode is used for processes that do not take a considerable execution time. Use of this special blocking mode facilitates program implementation.

When a function is executed in the special blocking mode, the program is blocked until execution ends. However, to prevent the program being stopped within the function permanently, the special blocking mode times out automatically after a certain time specified by the implementor. If the process is discontinued by a timeout, the function returns  $E_FAIL$ .

The special blocking mode prevents certain operations (e.g. update of user interface) being stopped due to the other related operation blocked. Therefore, the time for blocking should be reasonable time for which users can keep waiting<sup>\*</sup>. The actual timeout time is implementation-dependent.

The special blocking mode can be used by specifying the **OPT\_BLOCKING** option flag. The special block mode is supported by the following functions:

- rif\_cal\_svc : Issue of service call
- tif\_set\_pol : Set of memory data change report
- tif\_cal\_fnc : Issue of function

<sup>\*.</sup> It is usually said that the user can only wait several seconds for processing without being notified. However, if the user is notified before or during processing that processing will take a considerable time, the timeout time can be increased as needed. However, note that the user must not be forced to wait for an unlimited period.

# 4. RTOS Support Function Guideline

# 4.1 Standardization of Implemented Functionalities

This guideline is to standardize RTOS support functionalities that are implemented by "ITRON Debugging Interface Specification complying debugging tools." Functionality elements of RTOS support provided by ITRON Debugging Interface Specification are listed below:

- Get of ITRON object status
- Handle of task context
- Issue of service call
- OS-dependent break and trace
- OS-dependent execution history (service call, task transition, debugging log, etc.)

The individual functions and their implementation methods are summarized below:

#### Get of ITRON object status

This functionality retrieves internal RTOS object information that are normally difficult to inspect, and display them to user.

Examples of information to be got

- **Task** Priority, stack, wait factor, waiting object, etc.
- **Synchronous object** Control block data, waiting task, etc.
- **Ready queue** Running task ID and executable task list
- System-related information Current context mode and kernel internal status

#### Handle of task context

This functionality provides the way to handle context information such as register contents, including stack pointer, and program counter. In case of acquisition, the context information can be retrieved from an appropriate region regardless of the task status.

#### Issue of service call

The issue of service call provides a means of issuing an RTOS service call with appropriate parameter. For example, this can be used to invoke semaphore release operation form debug tool. This functionality is not limited to RTOS service calls. Service calls of other software components can also be invoked, resulting in enhanced debugging capability.

## **OS-dependent break and trace**

The ITRON Debugging Interface Specification supports the following RTOS-dependent break functions:

Task-related break

Operates break with specifying task ID. Operates break for specified task without halting execution of other tasks. Operates break when service call is invoked by specified task.

- **Object-related break** Operates break when specified object is operated.
- System-related break

Operates break upon context switching. Operates break upon dispatch to specified task.

A method for halting the target at each break can be selected.

- Halts entire system.
- Halts targeted task only and continues execution of system (RTOS support required).

## **OS-dependent execution history**

This function gets the execution history to monitor the system behavior. The ITRON Debugging Interface Specification supports the following functions.

• Dispatch history

Gets task execution transition history.

• Issue of service call

Gets parameters, error codes, and other historical information about issued service calls.

• User event history

Gets comments and other historical information which are described by user.

# 4.2 Level Indications

Service calls are classified into different levels. Debugging tools clearly compliant with the ITRON Debugging Interface Specification must clearly indicate the levels they support. The user is then allowed to determine the available capabilities.

The ITRON Debugging Interface Specification uses dependent level descripion for RIF and TIF. The subsequent subsections describe the RIF and TIF level indications.

## 4.2.1 RIF level indication

The RIM (RIF) level is indicated for each functional unit, which is an aggregation of functions that provide RTOS support functions.

The functional units are listed below (abbreviations in brackets):

- Get of object status [OBJ]
- Get of context manipulation [CTX]
- Issue of service call [SVC]
- Set of break [BRK]
- Get of break condition [CND]
- Execution history [LOG]

The RIM must describe which fuctional units are supported.

The debugging tool must describe the implementation of a connection mechanism (user interface, etc.) for each functional unit as the RIF level.

A level description example is shown below. When the combination shown in *Table 18* is used, the end user can use the minimum functions for get of object status, context manipulation, issue of service call, set of break, and execution history<sup>\*</sup>.

| Functional<br>unit | RIM                                 | Debugging tool                          |  |
|--------------------|-------------------------------------|---|--|
| OBJ                | 0                                   | 0                                       |  |
| СТХ                | 0                                   | 0                                       |  |
| SVC                | ( <i>tif_alc_mbt</i> required)      | ( <i>tif_cal_svc</i> unsupported)       |  |
| BRK                | 0                                   |   |  |
| CND                | 0                                   | × (Conditional break nonsup-<br>ported) |  |
| LOG                | (RIM applicable indepen-<br>dently) | $\times$ (UI offered)                   |  |
| Other              | Partly expanded                     | TIF level [R]                           |  |

| Table 18: | Level | Indication | Example |
|-----------|-------|------------|---------|
|-----------|-------|------------|---------|

<sup>\*:</sup> The debugging tool does not support a function for getting execution history. However, it is available because it can be executed by the RIM independently. Strictly speaking, it means that the TIF log mechanism cannot be used.

## 4.2.2 TIF level indication

The TIF level description not only notifies the end user of available functions but also provides an index for a RIM implementer.

The TIF level is provided for each function and is roughly divided into the following two types (abbreviations in brackets):

#### • Necessary function [R]

This type of function must be implemented in the form of a debugging tool that complies with the ITRON Debugging Interface Specification. The RIM implementer need not check whether a necessary function exists. When the extended part of the necessary function is used, the function may return  $E_NOSPT$ .

#### • Extended function [E]

An extended function is mainly defined for convenience (e.g., conditional break). It may not be implemented depending on the debugging tool. Therefore, the RIM creator must not issue a call without checking that a Function offering an extended function exists.

### 4.2.3 Other interface

For the RIF "*rif\_ref\_cfg* (get of kernel configuration)" and some functions with a name beginning with *dbg\_*, the required [R] and extended [E] description are used as with the TIF. Since these functions mainly serve as information for RIM and debugging tool creator, they need not be described even when they are implemented.

# 4.3 Terms and Definitions

## 4.3.1 Debugging tool

In the ITRON Debugging Interface Specification, the monitoring tools for checking whether the target program and target hardware are normally operating are collectively called *debugging tools*. The debugging tool does not contain a target or target program. However, it may contain a debugging agent (described later) needed for debugging and offered by tool manufacturers.

Using "debuggers" as a term is avoided intentionally. Debuggers usually indicates programs. If a tool including peripheral tools are also referred to as debuggers, the difference between the target and debuggers would be vague. The term debugging tools is therefore used to distinguish such a difference.

# 4.3.2 Debugging agent

In the ITRON Debugging Interface Specification, the software is collectively called a *debug-ging agent* as far as it functions as a program on the target hardware to provide support for debugging when a debugging environment is created. This term is used without regard to the implementation form no matter whether such software is an internal part of an OS or a task.

# 4.4 Break Mechanism

The ITRON Debugging Interface Specification furnishes mechanism and functions to support a break in consideration of RTOS. This section details such a break mechanism.

The break mechanism consists of the following functions:

| rif_set_brk | Request of break point set   |
|-------------|------------------------------|
| rif_del_brk | Delete of break point        |
| rif_rep_brk | Report of break hit          |
| rif_ref_brk | Get of set break information |
| rif_ref_cnd | Get of break condition       |
| tif_set_brk | Set of break point           |
| tif_del_brk | Delete of break point        |
| tif_rep_brk | Break report                 |

The following subsection details the characteristics of the break mechanism.

## 4.4.1 Decision of callback

When a debugging tool reaches break point defined by the function *tif\_set\_brk* on the target access interface, a debugging tool calls the callback function *tif\_rep\_brk* to let the RIM determine whether or not to halt the operation.

Meanwhile, when RIM reaches a break point defined by the function *rif\_set\_brk* on the RTOS access interface, the RIM calls the callback function *tif\_rep\_brk* to report a halt. However, *rif\_rep\_brk* does not have a return value and cannot decide on a break suspension. When *tif\_rep\_brk* returns *E\_TRUE*, the debugging tool allows a break operation to continue. However, if *tif\_rep\_brk* returns *E\_FALSE*, the debugging tool aborts a break operation and resumes target execution. However, *rif\_rep\_brk* cannot decide on a break abortion.

The break operation is executed with the above-mentioned sequential operation.

An explanation is given below with an example.

 The debugging tool uses *rif\_set\_brk* to inform the RIM of the user break point setting request. The RIM uses the *tif\_set\_brk* function to set a break point at a specific address.

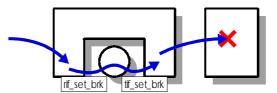


Figure 7: Setting of Break Point

2. When target execution is initiated by the RIM or user and the target program satisfies the break point setting conditions, the debugging tool function is exercised to break the target. From this time on, execution of the target program is broken.

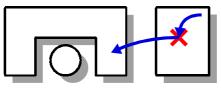


Figure 8: Break Hit

3. When the break point that caused a halt was set by *tif\_set\_brk*, the debugging tool calls the callback function *tif\_rep\_brk* to report the occurrence of a break. In this case, the break point ID and break parameters set by *tif\_set\_brk* are passed as arguments.

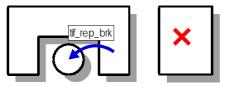


Figure 9: tif\_rep\_brk Call

4. The RIM makes full use of TIF functions to collect adequate information for determining whether or not to halt target execution according to the preset break, and then makes a judgment. The break process continues with *Step 5* when target execution should be halted or continues with *Step 5*, when target execution should not be halted.

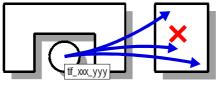


Figure 10: Information Collection

If RIM decides to halt target execution as a result of information collection and if the break point has been set by *rif\_set\_brk*, RIM calls the *rif\_rep\_brk* callback function. If target should halt, *E\_TRUE* is returned by the callback.

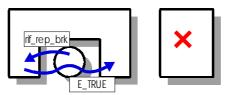


Figure 11: Operation of *rif\_rep\_brk* when Conditions Satisfied

6. The debugging tool allows continuing the break operation, and then notifies the user that target execution halted at the break point.

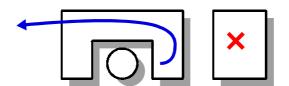


Figure 12: Continuation of Break Operation

5'. If, as a result of information collection, the RIM concludes that target execution should not be halted, RIF function immediately returns *E\_FALSE*.

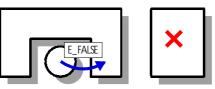


Figure 13: Operation of *rif\_rep\_brk* when Conditions Not Satisfied

6'. The debugging tool resumes the target program execution that was halted in *step 2*.

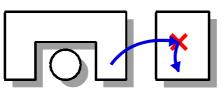


Figure 14: Abortion of Break Operation and Resumption of Target Program Execution

## 4.4.2 Break of condition-getting type

The ITRON Debugging Interface Specification provides another break support mechanism that acquires break conditions only (see *Section 2.5.1*). In order to use this feature, the debugging tool must provide a conditional break capability.

The condition-getting type break mechanism consists of the following function:

rif\_ref\_cnd Get of break condition

The operation flow is shown below:

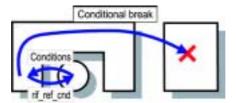


Figure 15: Break of Condition-getting Type

- 1. Based on user request, the debugging tool in turn calls *rif\_ref\_cnd* to have RIM generate RTOS-dependent conditions.
- 2. The RIM generates conditions that satisfies the request, and then returns them to the debugging tool.
- 3. With the generated conditions, the debugging tool sets a break point at a user-specified address.

When the condition-getting type brake mechanism is used, the debugging tool performs break point setup. Therefore, *rif\_rep\_brk* will not be called due to a break point set by this method.

# 4.5 Trace Log Mechanism

To support acquisition of OS-dependent execution history, the ITRON Debugging Interface Specification furnishes a trace log mechanism, which consists of a series of functions and a group of functions. This section details the trace log mechanism.

The trace log mechanism consists of the following functions:

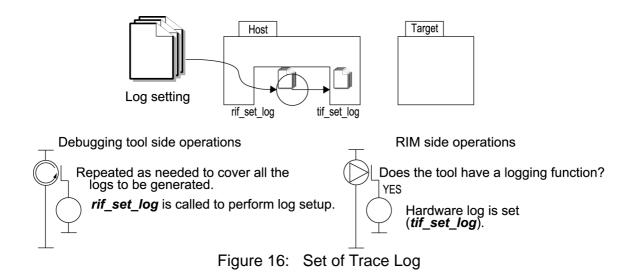
| rif_set_log | Set of trace log                      |
|-------------|---------------------------------------|
| rif_del_log | Delete of trace log set               |
| rif_sta_log | Request of trace log function start   |
| rif_stp_log | Request of trace log acquisition stop |
| rif_get_log | Get of trace log                      |

Trace log mechanism operations can be roughly divided into six types: set, start, execution, get, end, and delete. During a single use of the trace log mechanism, the trace log mechanism process performs one setup operation, two or more series of 'start, execution, and end' operations, two or more getting, and one deletion.

Each of these operations is detailed in the following subsections.

## 4.5.1 Set

For trace log setting, the function *rif\_set\_log* is used to set trace logs as required times.



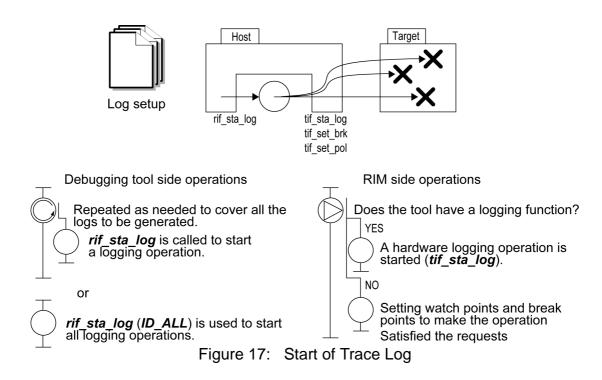
At this stage, no operations are performed to affect on target systems<sup>\*</sup>. The debugging tool gives trace settings to the RIM. The RIM performs necessary operations to prepare for subsequent log triggering (may occasionally optimize setup, for example, by merging the given settings with previously defined settings).

If, for example, the debugging tool can get a memory access log, the RIM uses the *tif\_set\_log* function to perform relevant setting at the same time.

<sup>\*:</sup> This statement is made from the user viewpoint. The target may be more or less manipulated depending on the implementation. However, such a manipulation must not be perceivable by the user.

## 4.5.2 Start

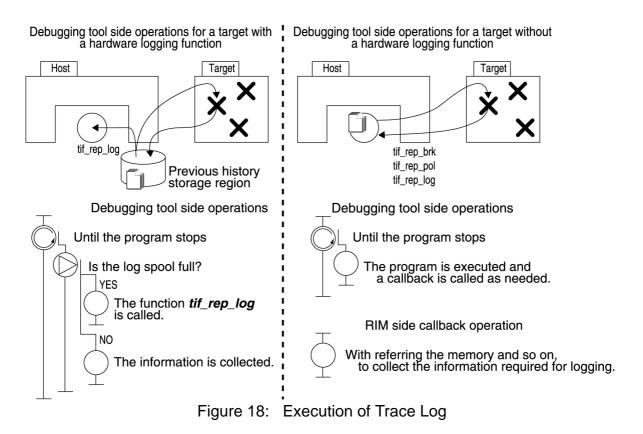
For trace log starting, a process is performed for getting preselected trace logs.



Tracing is prepared according to the preset configuration. If the debugging tool itself has a trace log mechanism, *tif\_sta\_log* is called by RIM to pass settings and to enable the trace. Otherwise, break points and watch points are set to satisfy the settings, and necessary logging information is gathered by using memory read and other TIF APIs through various callbacks invoked upon subsequent target execution.

## 4.5.3 Execution

For execution, the program is run to get log information.

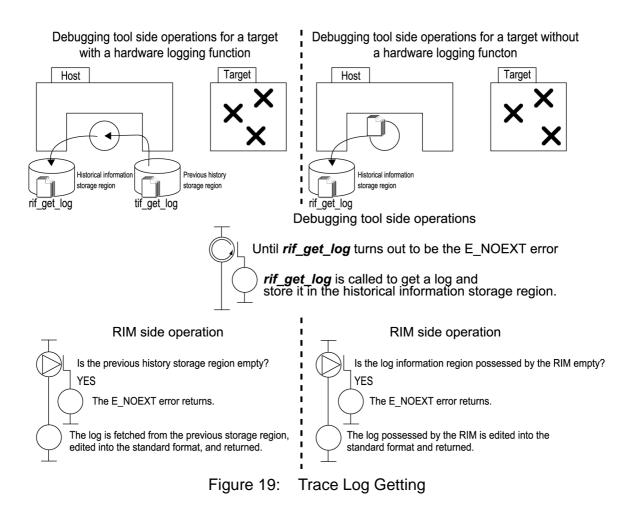


If the debugging tool has a hardware log mechanism, all mechanisms related to get log depend on hardware. The RIM executes callbacks that are generated only when the hardware log mechanism log buffer (called the *previous history storage region* in the ITRON Debugging Interface Specification) becomes full and when trace log retrieval ends.

On the other hand, if there is no apropriate hardware log mechanism, the RIM uses watch point and break point callback functions to collect the necessary information required for logging.

## 4.5.4 Get

After the end of program execution for getting log, the debugging tool gets the log.



The debugging tool calls *rif\_get\_log* to get one record of log. Each record is obtained in the order they gatherd, and then stored in the historical information storage region.

Since the historical information storage region stores trace log in a standard format defined by the ITRON Debugging Interface Specification, the log may be viewed by some standard viewer, apart from debugging tool used to collect them.

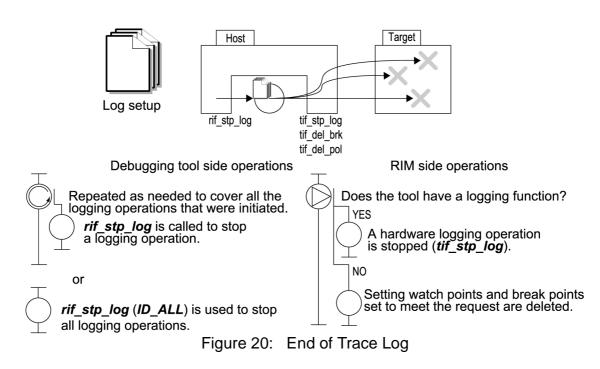
Log acquisition can be performed at any time while the log mechanism is operating.<sup>\*</sup> Possible log acquisition timings are shown below:

- When log spool becomes full
- When program ends

<sup>\*:</sup> The getting order denotes the storage order. It does not precisely represent the chronology of getting log.

# 4.5.5 End

After getting of trace log is completed, the debugging tool terminates the log mechanism.

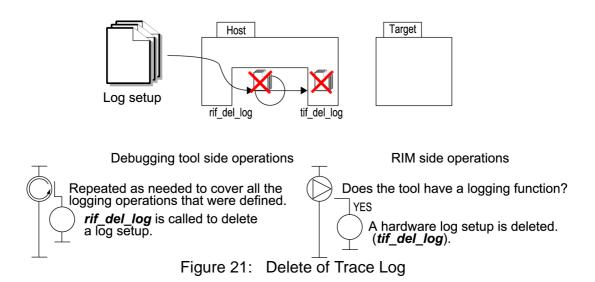


The RIM frees prepared resources for trace log retrieval such as a TIF break.

When the debugging tool has a log mechanism, the hardware log mechanism enabled by the *tif\_sta\_log* function is disabled by the *tif\_stp\_log* function. Under other circumstances, the break points and watch points set for getting information are deleted. In both cases the memory acquired by the RIM as the log storage region is also released at the same time.

## 4.5.6 Delete

When the log setup is no longer needed after completion of the entire get log, the debugging tool deletes the log setting.



Upon deletion of settings, the RIM frees the corresponding settings of trace log retrieval, and hardware trace log settings if the RIM uses them.

# **5. RTOS Access Interface**

# 5.1 Functional Unit

All the functions on the RTOS access interface are grouped into two or more functional units. Function availability is determined on an individual functional unit basis.

When each functional unit is available, it means that all the functions composing the functional unit are implemented and that the key code for identifying that functional unit exists (however, the  $E_NOSPT$  error may be returned if some functions of Functions are not implemented).

The functional units are given below (Abbreviations is in parenthesis):

- Get of object status [OBJ]
- Get of context [CTX]
- Issue of service call [SVC]
- Set of break [BRK]
- Get of break condition [CND]
- Execution history [LOG]

#### Keys

RIF

|       |  | 4 <sub>H</sub>     |
|-------|--|--------------------|
| .UNIT |  | 20 <sub>H</sub>    |
| .OBJ  |  | 1 <sub>H</sub> [1] |
|       | Supports the "get of object status" functional u | nit.               |
| .LOG  |  | 2 <sub>H</sub> [1] |
|       | Supports the "get of execution history" functio  | nal unit.          |
| .SVC  |  | 3 <sub>H</sub> [1] |
|       | Supports the "issue of service call" functional  | unit.              |
| .BRK  |  | 4 <sub>H</sub> [1] |
|       | Supports the "set of break" functional unit.     |                    |
| .CND  |  | 5 <sub>H</sub> [1] |
|       | Supports the "get of break condition" functiona  | al unit.           |
| .CTX  |  | 6 <sub>H</sub> [1] |
|       | Supports the "get of context" functional unit.   |                    |

# 5.2 Get of object Status

| r  | if_ref_o         | <b>bj</b> Get of object status                 | [OBJ] () |
|----|------------------|--|----------|
| ER | rif_             | _ref_obj                                       |          |
|    | (VP <u>p_r</u> e | esult, UINT objtype, DT_ID objid, FLAG flags)  |          |
|    | VP               | p_result<br>Result storage location            |          |
|    | UINT             | objtype<br>Object type                         |          |
|    | DT_ID            | objid<br>The object ID of the target to be got |          |
|    | FLAG             | flags<br>Various flags                         |          |

This function gets the status of an object that currently exists on the RTOS.

For getting object status, a flag for specifying the object type (ObjType) and a result packet for status storage are used. The read upper limit for the "waiting task ID list" and other variable-length data described as "type \*identifier-**Ist**" is determined when this function is called with the upper-limit value set for the "count parameter" described as "**UINT** identifier-**Cnt**", which is corresond with "type \*identifier-AIB". In this case, the smaller data berween the "read upper-limit value" substituted before operation and the "actual variable-length data count" is substituted into the "count parameter" after operation. If the "actual variable-length data count" exceeds the "read upper-limit value", variable-length data transfer does not take place beyond the upper-limit value.

*Table 19* shows the relationship between the *R\_ROSEM.wtskcnt* data and the data stored in the *wtsklst*-specified region when *rif\_ref\_obj* is issued to a semaphore having 10 tasks in a waiting list.

| T_ROSEM.wtskcnt     |                    | Data Stored in wtsklst-specified Region                          |
|---------------------|--------------------|--|
| Before<br>Execution | After<br>Execution |  |
| 0                   | 0                  | Nothing is stored.   |
| 1                   | 1                  | ID of the task positioned at the beginning of the waiting queue. |
| 2                   | 2                  | The first waiting task ID and the second waiting task ID.        |
| 10                  | 10                 | IDs of the waiting tasks from the first one to the last one.     |
| 11                  | 10                 | Same as above.   |

Table 19: Operation Performed in Relation to a Semaphore Having 10 Tasks in a Waiting List

At the beginning of the packet returned by *rif\_ref\_obj*, a bit mask is positioned to indicate whether the subsequent field is valid or not. The first candidate for the bit mask is a structure member that follows "*valid*". If a structure member is a pointer to another structure, the enable/disable identification information about the structure member indicated by the pointer is stored, but the enable/disable identification information about the structure indicated by the pointer ture is not stored. If the pointer is invalid, all members of the structure indicated by the pointer are invalidated. For detailed bit mask descriptions, see *Section 3.5*.

As an example, the table below shows the fields of the structure *T\_ROMPF* that stores the information about a fixed-length memory pool (*OBJ\_FMEMPOOL*) and the corresponding bit mask bit positions:

| Bit Position | Structure Member       |
|--------------|------------------------|
| 0            | T_ROMPF::mpfatr        |
| 1            | T_ROMPF::blksz         |
| 2            | T_ROMPF::fblkcnt       |
| 3            | T_ROMPF::blkcnt        |
| 4            | T_ROMPF::ablkcnt       |
| 5            | T_ROMPF_BLKLST::htskid |
| 6            | T_ROMPF_BLKLST::blkadr |
| 7            | T_ROMPF::wtskcnt       |
| 8            | T_ROMPF::wtsklst       |

Object identification flags (*ObjType*) and result packets are shown below. If NC is attached to the end of an object name, it means that the associated items and arguments are invalid.

```
• OBJ_SEMAPHORE (0x80): Semaphore typedef struct t_rosem
```

| BITMASK valid          | : Valid field flag   |
|------------------------|--|
| DT_ATR sematr          | : Semaphore attribute  |
| DT_UINT isement        | : Initial semaphore count                                    |
| DT_UINT maxsem         | : Semaphore maximum value                                    |
| DT_UINT semcnt         | : Semaphore count value                                      |
| DT_UINT wtskcnt        | : Waiting task count (also used as the wtsklst upper limit)  |
| DT_ID * <u>wtsklst</u> | : Pointer to the region for storing the waiting task ID list |
| T_ROSEM;               |  |

}

Gets semaphore-related information. Before execution, *wtsklst* and *wtskcnt* must be initialized.

#### • OBJ\_EVENTFLAG (0x81): Event flag typedef struct t\_roflg\_wflglst

{

DT\_ID wtskid : Waiting task ID DT\_FLGPTN wflgptn : Wait flag pattern for each task DT\_UINT wflgmode : Wait mode for each task

#### } T\_ROFLG\_WFLGLST;

#### typedef struct t\_roflg

```
{
```

```
BITMASK valid: Valid field flagDT_ATR flgatr: Flag attributeDT_FLGPTN iflgptn: Initial flag patternDT_FLGPTN flgptn: Flag patternDT_UINT wtskcnt: Waiting task count (also used as the upper limit for the wflglst)T_ROFLG_WFLGLST * wflglst: Pointer to information about task with this flag
```

} T\_ROFLG;

Gets the information about an event flag. Before execution, *wtskcnt*, *wtsklst*, *wflgptn*, and *wflgmode* must be initialized.

# • OBJ\_DATAQUEUE (0x82): Data queue typedef struct t\_rodtq

{

}

| BITMASK valid            | : Valid field flag  |
|--------------------------|---|
| DT_ATR <u>dtqatr</u>     | : Data queue attribute  |
| DT_UINT dtqcnt           | : Data queue capacity   |
| DT_UINT stskcnt          | : Count of tasks waiting for sending (also used as the upper limit    |
|                          | for wstsklst)   |
| DT_UINT * <u>stsklst</u> | : Pointer to region storing ID list of tasks waiting for transmission |
| DT_UINT <u>rtskcnt</u>   | : Count of tasks waiting for reception (also used as the upper        |
|                          | limit for wrtsklst)   |
| DT_ID * <u>rtsklst</u>   | : Pointer to the region for storing the ID list of tasks waiting for  |
|                          | reception   |
| DT_UINT itement          | : Count of queue data (also used as the upper limit for itemlst)      |
| DT_VP_INT * item1st      | : Pointer to the region for storing the list of all items             |
| T_RODTQ;                 |   |

Gets the information about a data queue. Before execution, *stskcnt*, *wstsklst*, *rtskcnt*, *wrtsklst*, *itemcnt*, and *itemlst* must be initialized.

```
• OBJ MAILBOX (0x83): Mailbox
typedef struct
                   t rombx
ł
    BITMASK valid
                         : Valid field flag
                         : Mailbox attribute
    DT_ATR <u>mbxatr</u>
    DT_PRI <u>maxmpri</u>
                        : Maximum priority
    DT_UINT wtskcnt
                        : Count of waiting tasks (also used as the upper limit for wtsklst)
                         : Pointer to the region for storing the ID list of waiting tasks
    DT_ID * <u>wtsklst</u>
                         : Count of message headers (also used as the upper limit for msglst)
    DT UINT msgcnt
    DT_T_MSG ** msglst: Pointer to the region for storing the list of all messages
    T_ROMBX;
}
```

Gets the information about a mailbox. Before execution, *wtskcnt*, *wtsklst*, *msgcnt*, and *msglst* must be initialized.

| BITMASK valid          | : Valid field flag  |
|------------------------|---|
| DT_ATR <u>mtxatr</u>   | : Mutex attribute   |
| DT_PRI <u>ceilpri</u>  | : Upper-limit priority  |
| DT_ID <u>htskid</u>    | : ID of the task that locks a mutex                                 |
| DT_UINT wtskcnt        | : Count of waiting tasks (also used as the upper limit for wtsklst) |
| DT_ID * <u>wtsklst</u> | : Pointer to the region for storing the ID list of waiting tasks    |
| T DOMTY.               |   |

#### } T\_ROMTX;

Gets the information about a mutex. Before execution, *wtskcnt* and *wtsklst* must be initialized.

```
• OBJ_MESSAGEBUFFER (0x85): Message buffer typedef struct t_rombf_msglst
```

```
{
```

DT\_VP <u>msgadr</u> : Message addresses DT\_UINT <u>msgsz</u> : Message length T\_POMPE\_MSCI ST.

```
} T_ROMBF_MSGLST;
```

#### typedef struct t\_rombf

```
{
```

| BITMASK valid          | : Valid field flag  |
|------------------------|---|
| DT_ATR mbfatr          | : Message buffer attribute  |
| DT_UINT <u>maxmsz</u>  | : Message maximum size  |
| DT_SIZE mbfsz          | : Buffer region size  |
| DT_UINT stskcnt        | : Count of tasks waiting for sending (also used as the upper limit      |
|                        | for stsklst)  |
| DT_ID * <u>stsklst</u> | : Pointer to region storing ID list of waiting tasks                    |
| DT_UINT <u>rtskcnt</u> | : Count of tasks waiting for reception (doubles as rtsklst upper limit) |
| DT_ID * <u>rtsklst</u> | : Pointer to the region for storing the ID list of waiting tasks        |
| DT_SIZE <u>fmbfsz</u>  | : Free region size  |
| DT_UINT msgcnt         | : Count of messages (also used as the upper limit for msgls)            |
| T_ROMBF_MSGLS          | ST * msglst   |
|                        | : Pointer to information about messages                                 |

#### } **T\_ROMBF**;

Gets the information about a message buffer. Before execution, *stskcnt*, *wtsklst*, *msgcnt*, *msglst*, and *msgszlst* must be initialized.

```
• OBJ_RENDEZVOUSPORT (0x86): Rendezvous port typedef struct t_ropor
```

{

| BITMASK valid          | : Valid field flag   |
|------------------------|--|
| DT_ATR <u>poratr</u>   | : Rendezvous port attribute  |
| DT_UINT maxcmsz        | : Call message maximum size  |
| DT_UINT <u>maxrmsz</u> | : Response message maximum size  |
| DT_UINT <u>ctskcnt</u> | : Count of tasks waiting for a call (also used as the upper limit for ctsklst) |
| DT_ID * <u>ctsklst</u> | : Pointer to the region for storing the IDs of all the tasks waiting           |
| DT_UINT atskcnt        | : Count of tasks waiting for acceptance (doubles as atsklst upper              |
|                        | limit)   |

| DT_ID * <u>atsklst</u> | : Pointer to the region for storing the IDs of all the tasks waiting |
|------------------------|--|
|                        | for acceptance   |

} T\_ROPOR;

Gets the information about a rendezvous port. Before execution, *ctskcnt*, *atskcnt*, *ctsklst*, and *atsklst* must be initialized.

```
• OBJ_RENDEZVOUS (0x87): Rendezvous
typedef struct t_rordv
```

```
BITMASK valid: Valid field flagDT_ID tskid: ID of a task waiting for a rendezvousT_RORDV;
```

Gets the information about a rendezvous.

```
• OBJ_FMEMPOOL (0x88): Fixed-length memory pool typedef struct t_rompf_blklst
```

```
DT_ID htskid: ID number of task that acquired blockDT_VP blkadr: Block starting address
```

```
} T_ROMPF_BLKLST;
```

#### typedef struct t\_rompf

{

}

{

```
BITMASK valid: Valid field flagDT_ATR mpfatr: Fixed-length memory pool attributeDT_SIZE blksz: Block sizeDT_UINT fblkcnt: Count of remaining fixed-length memory blocksDT_UINT blkcnt: Count of all memory blocksDT_UINT ablkcnt: Count of allocated block (blklst upper limit)T_ROMPF_BLKLST *ablklst : Pointer to detailed information about blocks
```

DT\_UINT wtskcnt : Count of tasks waiting for getting (wtsklst upper limit) DT\_UINT \* wtsklst : Pointer to region storing IDs of tasks waiting for get

} **T\_ROMPF**;

Gets the information about a fixed-length memory pool. Before execution, **ablkcnt**, **ablklst**, **wtskcnt**, and **wtsklst** must be initialized.

```
BITMASK valid: Valid field flagDT_ATR mplatr: Variable-length memory pool attributeDT_SIZE mplsz: Variable-length memory pool region sizeDT_UINT fblksz: Maximum gettable size
```

| DT_UINT <u>ablkcnt</u> | : Count of allocated block (upper limit for blklst)          |
|------------------------|--|
| T_TOMPL_BLKLS          | T * ablklst  |
|                        | : Pointer to detailed information about blocks               |
| DT_UNIT wtskcnt        | : Count of tasks waiting for getting (wtsklst upper limit)   |
| DT_ID * wtsklst        | : Pointer to region storing IDs of tasks waiting for getting |
| T_ROMPL;               |  |

Gets the information about a variable-length memory pool. Before execution, **ablkcnt**, **ablklst**, **wtskcnt**, and **wtsklst** must be initialized.

```
• OBJ_TASK (0x8a): Task
typedef struct
                    t_rotsk
{
    BITMASK valid
                         : Valid field flag
    DT_ATR tskatr
                         : Task attribute
    DT_VP_INT exinf : Extension information
    DT FP task
                         : Startup address
    DT_PRI itskpri
                         : Initial priority
    DT_VP <u>stk</u>
                         : Starting address of initial stack
    DT_SIZE <u>stksz</u>
                         : Stack size
    DT_STAT tskstat
                         : Task status
    DT_PRI <u>tskpri</u>
                         : Current task priority
                         : Task base priority
    DT_PRI <u>tskbpri</u>
                         : Factor of a task's wait
    DT_STAT tskwait
                         : ID of an object to wait for
    DT_ID wobjid
    DT_TMO <u>lefttmo</u>
                         : The remaining time before timeout
                         : Activation requests queuing count
    DT_UINT <u>actent</u>
                         : Wake-up requests queuing count
    DT_UINT wupcnt
    DT_UINT suscnt
                         : Suspension requests count
}
    T_ROTSK;
```

Gets the information about a task.

# • OBJ\_READYQUEUE (0x8b): Ready queue (NC: objid) typedef struct t\_rordq

{

}

| BITMASK valid         | : Valid field flag  |
|-----------------------|---|
| DT_ID <u>runtskid</u> | : ID of the currently executed task                               |
| DT_UINT <u>tskcnt</u> | : Count of ready (and running) tasks (upper limit for tsklst)     |
| DT_ID * <u>tsklst</u> | : Pointer to the region for storing the IDs of all the executable |
|                       | tasks   |

#### } T\_RORDQ;

Gets the information about a ready queue. If no executable task exists, the value 0 returns to *runtskid* and *tskcnt*. In this case, the *tsklst* data has no change. Before execution, *tskcnt* and *tsklst* must be initialized.

# • OBJ\_TIMERQUEUE (0x8c): Timer queue (NC: objid) typedef struct t\_rotmq\_quelst

{

}

| UINT <u>objtype</u>   | : Pointer to the region for storing the types of waiting objects |  |  |
|-----------------------|--|--|--|
| DT_ID wobjid          | : Pointer to the region for storing the IDs of waiting objects   |  |  |
| DT_TMO <u>lefttmo</u> | : Pointer to the region for storing the remaining wait time      |  |  |
| T_ROTMQ_QUELST;       |  |  |  |

#### typedef struct t\_rotmq

BITMASK valid: Valid field flagDT\_SYSTIM systim: System time at the time of getting informationDT\_UINT quecnt: Count of waiting objects in a timer queue (upper limit for quelst)T\_TORMQ\_QUELST \* quelst: Pointer to information about objects in timer queue

#### } T\_ROTMQ;

Gets the information about a timer queue.

The timer queue information contains the types of all events (cyclic handler, alarm handler, overrun handler, and task) to be activated by a time event and the scheduled times for the generation of such events. As regards a cyclic handler, however, the information will not be got not from all activating positions but from the next activating position.

The type of a waiting object is stored with a constant described as **OBJ\_xxx** which use to specify the object with **rif\_ref\_obj**.

Before execution, quecnt, objtyplst, wobjidlst, and lefttmolst must be initialized.

# • OBJ\_CYCLICHANDLER (0x8d): Cyclic handler typedef struct t\_rocyc

{

| BITMASK valid : Valid field flag              |
|---|
| DT_ATR cycatr : Attribute                     |
| DT_VP_INT exinf : Extension information       |
| DT_FP cychdr : Start address                  |
| DT_RELTIM cyctim : Cycle                      |
| DT_RELTIM cycphs : Initial phase              |
| DT_STAT cycstat : Cyclic handler start status |
| DT_RELTIM lefttim : Remaining time            |
|   |

```
} T_ROCYC;
```

Gets the information about a cyclic handler.

```
    • OBJ_ALARMHANDLER (0x8e): Alarm handler
typedef struct t_roalm
        {
            BITMASK valid : Valid field flag
            DT_ATR almatr : Attribute
            DT_VP_INT exinf : Extension information
            DT_FP almhdr : Startup address
            DT_STAT <u>almstat</u> : Alarm handler start status
            DT_RELTIM <u>lefttim</u> : Remaining time
        }
        T ROALM;
```

Gets the information about an alarm handler.

```
• OBJ_OVERRUNHANDLER (0x8f): Overrun handler typedef struct t_roovr
```

{

| BITMASK valid          | : Valid field flag     |
|------------------------|------------------------|
| DT_ATR ovratr          | : Attribute            |
| DT_FP ovrhdr           | : Start address        |
| DT_STAT <u>ovrstat</u> | : Handler start status |

DT OVRTIM lefttmo: Remaining processor time

```
T ROOVR;
}
```

Gets the information about an overrun handler.

```
• OBJ_ISR (0x90): Interrupt service routine
typedef struct t roisr
{
```

```
BITMASK valid
                    : Valid field flag
DT ATR isratr
                    : Attribute
DT VP INT exinf : Extension information
DT_FP isrfnclst
                    : Registered routine start address
                    : Applied interrupt handler number
DT_INTNO <u>inhno</u>
```

#### T ROISR; }

Gets the information about an interrupt service routine.

```
• OBJ KERNELSTATUS (0x91): Kernel information (NC: objid)
typedef struct
                t roker
```

| BITMASK valid       | : | Valid field flag                                     |
|---------------------|---|--|
| BOOL actker         | : | Kernel start status (TRUE = activated)               |
| BOOL inker          | : | Kernel code execution (TRUE = execution in progress) |
| BOOL <u>ctxstat</u> | : | Context status (sns_ctx)                             |
| BOOL loccpu         | : | CPU locked status (sns_cpu)                          |
| BOOL <u>disdsp</u>  | : | Dispatch disabled status (sns_dsp)                   |
| BOOL <u>dsppnd</u>  | : | Dispatch suspended status (sns_dpn)                  |
| DT_SYSTIM systim    | : | System time  |
| DT_VP intstk        | : | Stack for non-task context                           |
| DT_SIZE intstksz    | : | Stack size for non-task context                      |
| T_ROKER;            |   |  |

Gets the information about kernel status.

actker is a variable that indicates the kernel start status. It is **FALSE** in the target start sequence. It is **TRUE** when a system call become available after completion of kernel initialization.

*inker* is a variable that indicates whether currently executed code is a kernel code or not<sup>\*</sup>.

```
• OBJ_TASKEXCEPTION (0x92): Task exception handler
typedef struct
                t_rotex
```

```
{
```

}

: Valid field flag BITMASK valid DT\_TEXPTN pndptn: Suspended exception factor : Exception handler start address DT FP texrtn

```
T_ROTEX;
}
```

The statuses that are judged as a kernel operation are as follows; a sequence between exception occurrence and handler stertup, a sequence between handler termination and dispatcher termination, or a sequence between target startup and initial application task starup.

Gets the information about a task exception handler.

# • OBJ\_CPUEXCEPTION (0x93): CPU exception handler (objid corresponds to an exception factor)

```
typedef struct t_roexc
{
    BITMASK valid : Valid field flag
    DT_FP excrtn : Exception handler activating address
} T_ROEXC;
Gets the information about CPU exception.
```

#### Supplementary explanation

Implement-dependent information is defined as a structure member that follows each structure. For definition of a unique object, the employed object identification constant must be outside the range from 0 to 255. When performing a unique object operation, it is best to set up a flag to clarify it.

## Flags

#### **OPT\_GETMAXCNT (1)**

Even when the variable-lengh data count exceeds the upper limit value, this flag throughly tracks and gets the data count.

## **OPT\_VENDORDEPEND (2)**

Gets implement-dependent information.

#### FLG\_NOCONSISTENCE (10000000<sub>H</sub>): Nonconsistency flag

When this flag is specified, the data to get need not be consistent (e.g., the task is not freed from the waiting state although there is no factor of the task wait).

## FLG\_NOSYSTEMSTOP (20000000<sub>H</sub>): An explicit system halt is not permitted.

When this flag is specified, *tif\_brk\_tgt* must not be used within a function to halt the system. If this flag is not supported, the *E\_NOSPT* error occurs.

## Keys

| RIF  | 4 <sub>H</sub>   |
|--|--|
| .RIF_REF_OBJ   | 1 <sub>H</sub>   |
| .FLG_NOCONSISTENCE                                     | 1 <sub>H</sub> [1]   |
| The FLG_NOCONSISTENCE                                  | flag is available.   |
| .FLG_NOSYSTEMSTOP                                      | 2 <sub>H</sub> [1]   |
| The FLG_NOSYSTEMSTOP f                                 | •  |
| .OPT_VENDORDEPEND                                      | 10 <sub>H</sub> [1]  |
| The <b>OPT_VENDORDEPEND</b>                            |  |
| .OPT_GETMAXCNT   | 11 <sub>H</sub> [1]  |
| The <b>OPT_GETMAXCNT</b> option                        |  |
| .STATICPARAMETER                                       | 12 <sub>H</sub>  |
| .OBJ_SEMAPHORE   | 80 <sub>H</sub> [T]  |
|  | rmation that is statically determinative.                        |
| .OBJ_EVENTFLAG   | 81 <sub>H</sub> [T]  |
| .OBJ_DATAQUEUE   | mation that is statically determinative.<br>82 <sub>H</sub> [T]  |
| This structure has data queue info<br>.OBJ_MAILBOX     | rmation that is statically determinative.<br>83 <sub>H</sub> [T] |
| This structure has mailbox inform<br>.OBJ_MUTEX        | nation that is statically determinative.<br>$84_{H}$ [T]         |
| This structure has mutex informa<br>.OBJ_MESSAGEBUFFER | tion that is statically determinative.<br>85 <sub>H</sub> [T]    |
|  | ormation that is statically determinative.                       |
| .OBJ_RENDEZVOUSPORT                                    | 86 <sub>H</sub> [T]  |
| This structure has rendezvous po<br>minative.          | ort information that is statically deter-                        |
| .OBJ_RENDEZVOUS  | 87 <sub>H</sub> [T]  |
| This structure has rendezvous infor                    | rmation that is statically determinative.                        |

| .OBJ_FMEMPOOL  | 88 <sub>H</sub> [T]                                    |
|--|--|
| This structure has fixed-length n                          | nemory pool information the                            |
| cally determinative.<br>.OBJ_VMEMPOOL                      | 89 <sub>H</sub> [T]                                    |
| This structure has variable-leng statically determinative. |  |
| .OBJ_TAŠK  | 8A <sub>H</sub> [T]                                    |
| This structure has task information.<br>OBJ_READYQUEUE     | n that is statically determin<br>8B <sub>H</sub> [T]   |
| This structure has ready queue info<br>OBJ_TIMERQUEUE.     | rmation that is statically dete<br>8C <sub>H</sub> [T] |
| This structure has timer queue info<br>.OBJ_CYCLICHANDLER  | rmation that is statically dete<br>8D <sub>H</sub> [T] |
| This structure has cyclic handler native.                  | information that is staticall                          |
| .OBJ_ALARMHANDLER  | 8E <sub>H</sub> [T]                                    |
| This structure has alarm handler native.                   | information that is staticall                          |
| .OBJ_OVERRUNHANDLER  | 8F <sub>H</sub> [T]                                    |
| This structure has overrun handle minative.                | er information that is static                          |
| .OBJ_ISR   | 90 <sub>H</sub> [T]                                    |
| This structure has interrupt servic determinative.         | e routine information that                             |
| .OBJ_KERNELSTATUS  | 91 <sub>H</sub> [T]                                    |
| This structure has kernel informa<br>.OBJ_TASKEXCEPTION    | tion that is statically deterr<br>92 <sub>H</sub> [T]  |
| This structure has task exception native.                  | information that is statical                           |
| OBJ_CPUEXCEPTION   | 93 <sub>H</sub> [T]                                    |
| This structure has CPU exception native.                   | information that is statical                           |

## **Errors**

### E\_OK (0)

Normally ended.

#### E\_NOSPT (-137)

An unsupported operation was executed.

#### **E\_NOMEM (-161)**

The request could not be executed due to insufficient host memory.

#### E\_FAIL (-227)

The operation failure was caused by some reason (although the operation could be continued).

#### E\_SYS (-133)

An irrecoverable (fatal) error occurred for some reason.

## E\_CONSIST (-225)

Consistency was not assured (however, it is not handled as an error if *FLG\_NOCONSISTENCE* is set).

## E\_NOEXS (-42)

The targeted object was not found on the target.

## E\_PAR (-145)

A parameter value was invalid.

## ET\_OBJ (-41)

The targeted object on the target was inoperative.

## ET\_ID (-18)

The specified kernel object ID was invalid.

## ET\_OACV (-27)

An invalid object on an target was accessed (tskid < 0).

# 5.3 Get of Task Context

## 5.3.1 Get of register set description table

| rif_ | _get_rdt | Get of description table  | [CTX]                         |
|------|----------|---|-------------------------------|
| ER   | rif_get_ | rdt (const T_GRDT ** <u>ppk_pgrdt</u> , F                               | FLAG flags)                   |
|      |          | T ** ppk_prgrdt<br>to the region that stores the pointer to the re<br>e | egister set description table |
|      | FLAG     | flags   |                               |
|      | Flag     | 8   |                               |

This instruction gets the pointer to the register table that contains the context information about a targeted task. The body of this table is located in the RIM and its contents are constant. If the debugging tool is to be used to modify the contents, make a copy of the contents with the debugging tool and then modify the contents of the copy.

The register table has the details of registers that need to be saved in case of task switching. The structure "*T\_GRDT*' is detailed below. For the register table, see *Section 3.12*.

typedef struct t\_grdt\_regary

| l              |                            |
|----------------|----------------------------|
| char * strname | : Pointer to register name |
| UINT length    | : Length (in bytes)        |
| UINT offset    | : Storage offset position  |
| } T_GRDT_RE    | GARY;                      |
| typedef struct | t_grdt                     |
|                |                            |

```
UINT regent: Count of registersUINT ctxcnt: Count of registers that can be contained in contextT_GRDT_REGARY regary[]: Register information
```

```
} T_GRDT;
```

Į

## Supplementary explanation

The register set description table contains all the registers that compose the context and all the registers to be operated by the RIM. The targeted task context consists of  $T\_GRDT::ctxcnt$  specified number of elements beginning with the start of  $T\_GRDT::regary$ .  $T\_GRDT::regart$  indicates the count of registers to be operated by the RIM.

#### Keys RIF

| IF                                     | 04 <sub>H</sub>     |
|--|---------------------|
| .RIF_GET_RDT                           | 02 <sub>H</sub>     |
| .REGISTER                              | 2 <sub>H</sub>      |
| .SIZE                                  | 04 <sub>H</sub> [W] |
| Size (in bytes) of adequate region for | register storage.   |
| .CONTEXT                               | 12 <sub>H</sub>     |
| .SIZE                                  | 04 <sub>H</sub> [W] |
| Size (in bytes) of adequate region for | context storage.    |

## **Errors**

E\_OK (0)

Normally ended.

#### E\_NOSPT (-137)

An unsupported operation was executed.

#### E\_NOMEM (-161)

The request could not be executed due to insufficient host memory.

#### E\_FAIL (-227)

The operation failure was caused for some reason (although the operation could be continued).

#### E\_SYS (-133)

An irrecoverable (fatal) error occurred for some reason.

## E\_PAR (-145)

A parameter value was invalid.

## 5.3.2 Get of task context

| r  | if_get_ctx Ge           | et of task context   | [CTX] |
|----|-------------------------|--|-------|
| ER | rif_get_c               | tx   |       |
|    | (VP <u>p_ctxblk</u> , I | BITMASK_8 * p_valid, DT_ID tskid, FLAG fla                                       | ags)  |
|    | VP                      | p_ctxblk   |       |
|    | Leading p               | pointer that indicates the region for storing got context                        |       |
|    |                         | p_valid<br>validation flag about register table items<br>Targets entire context) |       |
|    | DT_ID                   | tskid  |       |
|    | ID of a tar             | rgeted task  |       |
|    | FLAG<br>Flags           | flags  |       |

This function gets and stores task context in accordance with the register table that is got by *rif\_get\_rdt*. This function permits the debugging tool to get context from an appropriate region at all times irrespective of the current task status.

The variable "**p\_ctxblk**" is the pointer to the buffer that stores context obtained upon execution of this function. Before executing this function, the debugging tool must create a region that is large in size enough to store the context. The size of this buffer can be got by using the information acquisition key code **RIF.RIF\_GET\_RDT.CONTEXT.SIZE**. It can also be calculated from the register table got by the function **rif\_get\_rdt**. When the region size is determined by calculation, it is necessary to furnish a region that is large enough to store only the context portion of the register table.

Storage is performed in accordance with the storage offset position and register length written in the register table got by *rif\_get\_rdt*. For the register table, see *Section 3.12*.

 $p\_valid$  specifies whether the registers should be enabled or disabled. When given as an argument for the function,  $p\_valid$  does not store disabled registers. This function also stores the result of getting targeted register in  $p\_valid$ . However, if ungot registers are essential to the targeted task context, an error such as  $ET\_MACV$  is returned depending on the situation<sup>\*</sup>. The information stored in regions related to ungot registers is implement-dependent. Even if the enable/disable information is given in excess of the number of registers ( $T\_GRDT::ctxcnt$ ) composing the context, excess registers will not be got.

If NULL is specified for *p*\_*valid*, the whole context is targeted for getting so that the details of the result will not be stored.

When the flag **OPT\_APPCONTEXT** is specified, the context is got on the application level. If the task is stopped inside the kernel, the RIM uses the current stack frame, etc., to generate and return the context that prevailed before kernel code entry.

<sup>\*.</sup> For example, the floating-point register is not required for tasks that do not perform floating-point calculations. Even if the floating-point register is contained in the register table in such a situation, the function may return E\_OK without getting the floating-point register.

## Flags

#### **OPT\_APPCONTEXT (1)**

Handles context in application level as a target.

#### FLG\_NOCONSISTENCE (10000000<sub>H</sub>): Nonconsistency flag

When this flag is specified, the got data need not be consistent (e.g., the task is not cleared from the waiting state although there is no factor of the task's wait).

FLG\_NOSYSTEMSTOP (20000000<sub>H</sub>): An explicit system halt is not permitted. When this flag is specified, *tif\_brk\_tgt* must not be used within a function to halt the system. If this flag is not supported, the *E\_NOSPT* error occurs.

## **Keys**

| RIF                                 | 04 <sub>H</sub>     |
|-------------------------------------|---------------------|
| .RIF_GET_CTX                        | 03 <sub>H</sub>     |
| .FLG_NOCONSISTENCE                  | 01 <sub>H</sub> [1] |
| The <b>FLG_NOCONSISTENCE</b> flag   | g is available.     |
| .FLG_NOSYSTEMSTOP                   | 02 <sub>H</sub> [1] |
| The <b>FLG_NOSYSTEMSTOP</b> flag    | is available.       |
| .OPT_APPCONTEXT                     | 10 <sub>H</sub> [1] |
| The <b>OPT_APPCONTEXT</b> option is | s available.        |

## **Errors**

E\_OK (0)

Normally ended.

#### E\_NOSPT (-137)

An unsupported operation was executed.

#### **E\_NOMEM (-161)**

The request could not be executed due to insufficient host memory.

#### E\_FAIL (-227)

The operation faiure was caused by some reason (although the operation could be continued).

#### E\_SYS (-133)

An irrecoverable (fatal) error occurred for some reason.

#### E\_CONSIST (-225)

Consistency was not assured (however, it is not handled as an error if *FLG\_NOCONSISTENCE* is set).

#### ET\_OBJ (-41)

The targeted object on the target was inoperative.

#### **ET\_OACV (-27)**

An invalid object on an target was accessed (tskid < 0).

#### ET\_ID (-18)

The specified kernel object ID was invalid.

#### E\_PAR (-145)

A parameter value was invalid.

#### ET\_NOEXS (-42)

The target object was not found on the target.

## 5.3.3 Set of task context

| <i>rif_set_ctx</i> Set of task context |               | [CTX]()   |  |
|--|---------------|---|--|
| ER                                     | rif_set_c     | etx   |  |
|  | (VP p_ctxblk, | BITMASK_8 * valid, FLAG flags)  |  |
|  | VP            | p_ctxblk  |  |
|  | Pointer to    | o the region that stores the context to be set                          |  |
|  | BITMASK_*     | p_valid   |  |
|  |               | o validation flag about register table items<br>Targets entire context) |  |
|  | FLAG          | flags   |  |
|  | Flags         |   |  |

This function sets task context in accordance with the register table that is obtained by *rif\_get\_rdt*. The use of this function permits the debugging tool to set appropriate context at all times irrespective of the current task status.

Setup is performed in accordance with the information in the register table obtained by *rif\_get\_rdt*. The variable "*p\_ctxblk*" is the pointer to the buffer that stores the context to be set upon execution of this function. Before executing this function, the debugging tool must store the context data to be set in a specified region in accordance with the register table obtained by *rif\_get\_rdt*. For the register table, see *Section 3.12*.

 $p\_valid$  specifies whether the registers should be enabled or disabled. When given as an argument for the function,  $p\_valid$  does not set disabled registers. This function also stores the result of targeted register acquisition in  $p\_valid$ . However, if registers that cannot be set are essential to the targeted task context, an error such as  $ET\_MACV$  is returned depending on the situation<sup>\*</sup>. Even if enable/disable information is given in excess of the number of registers ( $T\_GRDT::ctxcnt$ ) composing the context, excess registers will not be set.

If NULL is specified for *p*\_*valid*, the whole context is targeted for setup so that the result details will not be stored.

When the flag "**OPT\_APPCONTEXT**' is specified, the context in application level will be set.

## Flags

## **OPT\_APPCONTEXT (1)**

Handles context in application level as a target.

FLG\_NOSYSTEMSTOP (20000000<sub>H</sub>): An explicit system halt is not permitted. When this flag is specified, *tif\_brk\_tgt* must not be used within a function to halt the system. If this flag is not supported, the *E\_NOSPT* error occurs.

<sup>\*.</sup> For example, the floating-point register is not required for tasks that do not perform floating-point calculations even if it is contained in the register table. In such a situation, the function may return E\_OK without setting the floating-point register even when it is targeted for setup.

#### Keys RIF

|  | 01 <sub>H</sub>     |
|--|---------------------|
| .RIF_SET_CTX                                   | 13 <sub>H</sub>     |
| .FLG_NOSYSTEMSTOP                              | 02 <sub>H</sub> [1] |
| The <b>FLG_NOSYSTEMSTOP</b> flag is ava        | ailable.            |
| .OPT_APPCONTEXT                                | 10 <sub>H</sub> [1] |
| The <b>OPT_APPCONTEXT</b> option is available. | ilable.             |

## **Errors**

## E\_OK (0)

Normally ended.

## E\_NOSPT (-137)

An unsupported operation was executed.

## **E\_NOMEM (-161)**

The request could not be executed due to insufficient host memory.

#### E\_FAIL (-227)

The operation failure was caused by some reason (although the operation could be continued).

#### E\_SYS (-133)

An irrecoverable (fatal) error occurred for some reason.

#### E\_CONSIST (-225)

Consistency was not assured (however, it is not handled as an error if *FLG\_NOCONSISTENCE* is set).

## ET\_OBJ (-41)

The targeted object on the target was inoperative.

## ET\_OACV (-27)

An invalid object on a target was accessed (tskid < 0).

## ET\_ID (-18)

The specified kernel object ID was invalid.

## E\_PAR (-145)

A parameter value was invalid.

## ET\_NOEXS (-42)

The target object was not found on the target.

[SVC]

# 5.4 Issue of Service Call

## 5.4.1 Issue of service call

# *rif\_cal\_svc* Issue of service call

ER

T

T\_RCSVC \* pk\_psvc

Information of call issuance

FLAG flags

Flags

This function issues a service call. Since issuance is executed in non-blocking mode, the end of this function does not mean the end of a service call. However, note that issuance is executed in the special blocking mode only when **OPT\_BLOCKING** is set explicitly. The execution process performed in the special blocking mode times out at the pre-selected timeout time.

rif\_cal\_svc (T\_RCSVC \* pk\_psvc , FLAG flags)

#### Contents of **T\_RCSVC**

UINT prmcnt : Parameter count

VP\_INT paramry[] : Array that stores list of all parameters

} T\_RCSVC;

## Supplementary explanation

Since this function is executed in non-blocking mode, the end of this function is not identical with the end of the issued service call. However, if the use of non-blocking mode is prohibited due to the employed RIM implementation method and blocking mode is implemented, the end of this function can be regarded as the end of service call. So, the termination of this function can be regarded as the service call end. *RIF.RIF\_CAL\_SVC.NON-BLOCKING* should be implement as **FALSE** to let the *dbg\_ref\_rim* function inform the debugging tool that the end of this function is regarded as the end of the service call.

When *T\_RCSVC::tskctx* is set to FALSE, the service call for which this function is set will be executed with nontask context.

Even when **OPT\_BLOCKING** is specified, the callback function "*rif\_rep\_svc*" is called unless *FLG\_NOREPORT* is specified.

When *rif\_cal\_svc* is executed in the special blocking mode, the function may not return control until the service call terminates in the strict sense. In the strict sense, the service call terminates when the stack frame prevailing at function termination is equivalent to the stack frame prevailing when a function call is made by *rif\_cal\_svc*. More specifically, if the service call is executed in such a manner as to invoke dispatching, such as a wait within the function, the dispatch to the same task recurs and this function does not return control until the target service call is completed. Furthermore, if the same function is executed recursively within the target function, this function does not return control until termination occurs for the same number of times as the calls. However, when execution is performed in the special blocking mode, a predefined timeout occurs even if the termination does not occur in the strict sense. For details, see *Section 3.13*, Special Blocking Mode.

**T\_RCSVC::prmary** stores the value to be delivered as a parameter. The method of parameter delivery conforms to the method for the  $\mu$ *ITRON* 4.0-compliant service call **cal\_svc** (For structures, etc., the pointers to structures are stored).

## Flags

#### FLG\_NOREPORT (80000000): Report function invalidation

The paired callback function will not be called.

#### **OPT\_BLOCKING (1)**

Executed in a blocking mode.

## Keys

RIF

|  | 04 <sub>H</sub>     |
|--|---------------------|
| .RIF_CAL_SVC                                 | 04 <sub>H</sub>     |
| .FLG_NOREPORT                                | 03 <sub>H</sub> [1] |
| The <b>FLG_NOREPORT</b> flag is available.   |                     |
| .OPT_BLOCKING                                | 10 <sub>H</sub> [1] |
| The <b>OPT_BLOCKING</b> flag is available.   |                     |
| .OPT_APPCONTEXT                              | 11 <sub>H</sub> [1] |
| The <b>OPT_APPCONTEXT</b> option is availabl |                     |
| .NON-BLOCKING                                | 12 <sub>H</sub> [1] |
|  |                     |

A non-blocking SVC issue is supported.

## Errors

#### E\_OK (0)

Normally ended.

#### E\_NOSPT (-137)

An unsupported operation was executed.

## E\_NOMEM (-161)

The request could not be executed due to insufficient host memory.

#### E\_FAIL (-227)

The operation failure was caused by some reason (although the operation could be continued).

## E\_SYS (-133)

An irrecoverable (fatal) error occurred for some reason.

#### E\_PAR (-145)

A parameter value was invalid.

## E\_EXCLUSIVE (-226)

Another request was already issued. The function could not receive a new request until execution of the previous request ends.

#### ET\_OBJ (-41)

The targeted object on the target was inoperative.

## ET\_OACV (-27)

An invalid object on an target was accessed (tskid < 0).

## ET\_ID (-18)

The specified kernel object ID was invalid.

## ET\_NOEXS (-42)

The target object was not found on the target.

## 5.4.2 Cancel of an issued service call

| rif_ | can_svc Cancel of an issued service call | [SVC] |
|------|--|-------|
| FR   | rif can svc (ELAG flags)                 |       |

ER rif\_can\_svc (FLAG flags) FLAG flags

Flags

This function cancels the service call that is issued immediately before the operation. However, this function aims at getting focus that was lost by issuance. It cannot completely eliminate the influence of the service call.

## Flags

**OPT\_CANCEL (0)** 

Does not consider the influence of the issued service call (default).

#### **OPT\_UNDO (1)**

Completely restore the state to the status before the issuance.

## Keys

| RIF                                       | 04 <sub>H</sub>     |
|---|---------------------|
| .RIF_CAN_SVC                              | 05 <sub>H</sub> [1] |
| <i>rif_can_svc</i> is implemented.        |                     |
| .OPT_CANCEL                               | 10 <sub>H</sub> [1] |
| The <b>OPT_CANCEL</b> option is available |                     |
| .OPT_UNDO                                 | 11 <sub>H</sub> [1] |
| The <b>OPT_UNDO</b> option is available.  |                     |

## **Errors**

E\_OK (0)

Normally ended.

#### E\_NOSPT (-137)

An unsupported operation was executed.

#### E\_NOMEM (-161)

The request could not be executed due to insufficient host memory.

#### E\_FAIL (-227)

The operation failure was caused by some reason (although the operation could be continued).

#### E\_SYS (-133)

An irrecoverable (fatal) error occurred for some reason.

#### E\_OBJ (-169)

The targeted object on the target was inoperative.

## 5.4.3 Report of service call end

| <i>rif_rep_svc</i> Report of service call end | [SVC:callback] |
|---|----------------|
|---|----------------|

void rif\_rep\_svc (DT\_ER result)

DT ER

Error code for the last-issued service call

result

When a service call invocated by *rif\_cal\_svc* ends, the debugging tool calls the callback function *rif\_rep\_svc* to report the service call end to the RIM. *rif\_rep\_svc* is a callback function to receive the error code for the last-issued service call. However, if the *FLG\_NOREPORT* flag is specified when *rif\_cal\_svc* is used to issue a service call, this function does not report the end.

## Supplementary explanation

The argument "*result*' stores an error code (*ET\_xxx*) that complies with the kernel specification.

This function is called at the same time as the end of a service call. Therefore, an end report might be made before escape from *rif\_cal\_svc*. To avoid such a problem, you should not write the following code:

```
Program source
volatile int flag;
rif_rep_svc(err)
{ flag = 1; }
foo()
{
    rif_cal_svc(....);
         //Clears the flag (reporting may be completed at this time).
    flag = 0;
         //Blocking continues until the service call ends.
    while(flag == 0);
}
Program source
```

## Keys

RIF .RIF\_CAL\_SVC

04<sub>H</sub> 06<sub>H</sub>

## Error

This function does not return a value.

## 5.4.4 Get of function code

| rif | _ref_svc | Get of function code  | [SVC]                          |
|-----|----------|---|--------------------------------|
| ER  | rif_ref  | _svc (DT_FN * <u>p_svcfn</u> , char * strs                            | svc, FLAG flags)               |
|     |          | p_svcfn<br>r to the region for storing a function code th<br>ice call | nat corresponds to the name of |
|     | char *   | strsvc  |                                |
|     | Name     | of a targeted service call  |                                |

*rif\_ref\_svc* gets a function code from a service call function name. Function codes got by this function can be used for functions that have *rif\_cal\_svc*, *rif\_set\_brk*, *rif\_set\_log*, and other function codes as parameters.

## Supplementary explanation

The "*str\_svc*" argument (name of the targeted service call) for this function corresponds to an API name that defined by the  $\mu$ ITRON Standard. When the prefix "\_" for C or a suffix (parameter type, byte count, etc.) for C++ is added to the service call name, the normal operations of the function are not guaranteed. Normal operations will not be guaranteed either if a parameter section is specified in the parenthesis following an API name.

#### Keys

| RIF          | 04 <sub>H</sub> |
|--------------|-----------------|
| .RIF_REF_SVC | 07 <sub>H</sub> |

## **Errors**

E\_OK (0)

Normally ended.

#### E\_NOSPT (-137)

An unsupported operation was executed.

#### **E\_NOMEM (-161)**

The request could not be executed due to insufficient host memory.

#### E\_FAIL (-227)

The operation failure was caused by some reason (although the operation could be continued).

## E\_SYS (-133)

An irrecoverable (fatal) error occurred for some reason.

#### E\_OBJ (-169)

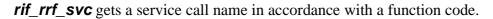
The targeted object on the target was inoperative.

#### E\_PAR (-145)

A parameter value was invalid.

## 5.4.5 Get of service call name

| r  | if_rrf_svc Ge          | t of service call name   | [SVC]    |
|----|------------------------|--|----------|
| ER | rif_rrf_sv             | с  |          |
|    | (char * <u>pstr_sv</u> | <u>c,</u> UINT bufsz, DT_FN svcfn, FLAG flags)                         |          |
|    | char *<br>Pointer to   | pstr_svc<br>the beginning of the region that stores the name of a serv | ice call |
|    | UINT<br>Size of th     | bufsz<br>e buffer that stores the name (termination symbol included    | d)       |
|    | DT_FN<br>Function      | svcfn<br>code of a targeted service call                               |          |
|    | FLAG<br>Flags          | flags  |          |



#### Supplementary explanation

**pstr\_svc** (service call name) is a return value of this function. This return value is an API name defined by the  $\mu$ ITRON Standard. The prefix "\_" for C language or a suffix (parameter type, byte count, etc.) for C++ language is not added to the function name. Similarly, the parameter section in a parenthesis following an API name is not added.

For the argument "**bufsz**" the size of the buffer region specified by  $p\_strsvc$  must be set in bytes. In this instance, **buffsz** contains a terminal symbol. To thoroughly get a service call name, therefore, it is necessary that the specified size be not smaller than "service call name length + 1". If this condition is not satisfied, the service call name, including terminal symbol, will be stored without exceeding the above-mentioned length limit. When **bufsz** is 1, a normal end occurs with only the terminal symbol stored. However, if **bufsz** is 0, the **E\_PAR** error occurs.

#### Keys

RIF

.RIF\_RRF\_SVC

#### **Errors**

E\_OK (0)

Normally ended.

#### E\_NOSPT (-137)

An unsupported operation was executed.

#### **E\_NOMEM (-161)**

The request could not be executed due to insufficient host memory.

04<sub>Н</sub> 08<sub>н</sub>

## E\_FAIL (-227)

The operation failure was caused by some reason (although the operation could be continued).

## E\_SYS (-133)

An irrecoverable (fatal) error occurred for some reason.

## E\_OBJ (-169)

The targeted object on the target was inoperative.

## E\_PAR (-145)

A parameter value was invalid.

# 5.5 Set of Break Point

## 5.5.1 Set of break point

| rif_set_brk Set of                 | break point  | [BRK] |
|------------------------------------|--|-------|
| ER_ID rif_set_brk (                | ID brkid, T_RSBRK * pk_rsbrk , FLAG flag   | s)    |
| ID<br>Break point I                | brkid<br>D   |       |
| T_RSBRK *<br>Pointer to the        | pk_rsbrk<br>structure that has the information about the break to be                                     | e set |
| FLAG<br>Flags                      | flags  |       |
| (Return value) ID<br>Assigned brea | brkid<br>ak point ID   |       |
|                                    | on for setting an RTOS-dependent break. A break positive number other than 0 is used to indicate a break | -     |

It is used for cancellation and hit notification.

The structure of *T\_RSBRK* is as shown below:

| typedef struct t_i | sbrk                              |
|--------------------|-----------------------------------|
| {                  |                                   |
| UINT brktype       | : Break type                      |
| UINT brkcnt        | : Count before break              |
| DT_ID tskid        | : Task ID                         |
| DT_ID objid        | : Object ID                       |
| UINT objtype       | : Object type                     |
| VP_INT brkprm      | : Parameter for callback function |
| DT_VP brkadr       | : Address for break setting       |
| DT_FN svcfn        | : Function code                   |
| } T_RSBRK;         |                                   |

**brktype** consists of one "stop condition", a desired number of "additional conditions", and one "stop procedure" detailed below. The parameters to be used are parenthesized. Note, however, that **brkcnt** is valid for all combinations.

## **Stop conditions**

- BRK\_EXECUTE (1) Sets an execution break (*brkadr*, *tskid*)
- BRK\_ACCESS (2) Sets an access break (*brkadr*, *tskid*)
- BRK\_DISPATCH (3) Sets a break for a task dispatcher (after execution) (*tskid*)
- BRK\_SVC (4) Performs a break upon an SVC (*tskid, objid*, *svcfn*)

## **Additional conditions**

• BRK\_ENTER (00<sub>H</sub>) Places a break at the start position (*BRK\_DISPATCH*, *BRK\_SVC*)

• BRK\_LEAVE (80<sub>H</sub>) Places a break at the escape position (*BRK\_DISPATCH*, *BRK\_SVC*)

## **Stop procedures**

• BRK\_SYSTEM (0<sub>H</sub>)

Stops all system when a break occurs.

• BRK\_TASK (40<sub>H</sub>)

Stops task unit when a break occurs.

• BRK\_REPORT (20<sub>H</sub>)

Makes a report only (but does not break).

Special values are set to the parametters, as detailed below:

| Table 21: | Special | Parameter | Values | Available | for | Break S | etup |
|-----------|---------|-----------|--------|-----------|-----|---------|------|
|-----------|---------|-----------|--------|-----------|-----|---------|------|

| Parameter | Value         | Meaning                          |
|-----------|---------------|----------------------------------|
| tskid     | ID_ALL (-1)   | Targets all tasks for a break.   |
| objid     | ID_ALL (-1)   | Targets all objects for a break. |
| svcfn     | ID_ALL (-1)   | Breaks upon each SVC.            |
| brkcnt    | BRK_NOCNT (1) | Does not use a count.            |

The above values are variously combined for break setup purposes. Example: Breaks upon the tenth switch to task 2.

Program source T\_RSBRK { brktype : BRK\_DISPATCH brkcnt: : 10 tskid : 2 } Program source

Example: Breaks when task 5 attempts to get semaphore 2.

Program source T\_RSBRK { brktype : BRK\_SVC brkcnt : BRK\_NOCNT tskid : 5 objtype : OBJ\_SEMAPHORE objid : 2 ext.svcfn : -0x25 (wai\_sem) } Program source The parameters to be ignored depending on the option selection will be basically excluded from consideration. However, if a vendor furnishes a special break setting function, the use of an argument section and the addition of parameters are permitted. However, the following flag must be set for "*flags*" to indicate above mentioned states.

## **OPT\_EXTPARAM (2)**

Specifies an extended parameter.

When a task dispatcher is used for setup, the RIM sets breaks at all locations where task dispatch may occur in the kernel.

## Supplementary explanation

This function is called by the debugging tool. However, the debugging tool must not set a break that it does not support. (For example, a debugging tool that does not support an access break must not use this function to request access break setup.)

When the function is executed successfully in situations where the automatic number assignment flag "*FLG\_AUTONUMBERING*" is specified, the function returns the value of 1 or greater (ID value), which is assigned to a break point. This is also true even when the automatic assignment flag is not specified.

## Flags

#### OPT\_NOCNDBREAK (1)

A conditional break can not be used for break setting.

#### **OPT\_EXTPARAM (2)**

Specifies an extended parameter.

## FLG\_NOREPORT (80000000<sub>H</sub>): Report function invalidation

The corresponding callback function will not be called.

## FLG\_AUTONUMBERING (40000000<sub>H</sub>): ID automatic assignment

Automatically assigns an ID. The function ignores an argument which is specified with ID. When successful, the function returns the automatically assigned ID.

#### Keys RIF

|   | 04 <sub>H</sub>     |
|---|---------------------|
| .RIF_SET_BRK                                  | 09 <sub>H</sub>     |
| .FLG_NOREPORT                                 | 03 <sub>H</sub> [1] |
| The <b>FLG_NOREPORT</b> flag is available.    |                     |
| .FLG_AUTONUMBERING                            | 04 <sub>H</sub> [1] |
| The <b>FLG_AUTONUMBERING</b> flag is avail    | able.               |
| .OPT_NOCNDBREAK                               | 10 <sub>H</sub> [1] |
| The <b>OPT_NOCNDBREAK</b> option is available | ole.                |
| .OPT_EXTPARAM                                 | 11 <sub>H</sub> [1] |
| The <b>OPT_EXTPARAM</b> option is available.  |                     |

## **Errors**

#### E\_OK (0)

Normally ended.

## E\_NOSPT (-137)

An unsupported operation was executed.

## E\_NOMEM (-161)

The request could not be executed due to insufficient host memory.

#### E\_FAIL (-227)

The operation failure was caused by some reason (although the opration could be continued).

## E\_SYS (-133)

An irrecoverable (fatal) error occurred for some reason.

#### E\_PAR (-145)

A parameter value was invalid.

#### E\_ID (-146)

The specified object ID was invalid.

#### E\_NOID (-162)

Count of IDs for automatic assignment was insufficient.

#### ET\_OBJ (-41)

The targeted object on the target was inoperative.

#### **ET\_OACV (-27)**

An invalid object on an target was accessed (tskid < 0).

#### ET\_ID (-18)

The specified kernel object ID was invalid.

#### ET\_NOEXS (-42)

The targeted object was not found on the target.

## 5.5.2 Delete of break point

## *rif\_del\_brk* Delete of break point

ER rif\_del\_brk (ID brkid, FLAG flags)

brkid

ID of the break point to be deleted

FLAG flags

Flags

This function requests the RIM to delete an RTOS-dependent break. When **brkid** is set to **ID\_ALL** (= 0), the function deletes all break points.

## Keys

| RIF          | 04 <sub>H</sub> |
|--------------|-----------------|
| .RIF_DEL_BRK | 0A <sub>H</sub> |

## Flags

None in particular

ID

## Errors

E\_OK (0)

Normally ended.

## E\_NOSPT (-137)

An unsupported operation was executed.

## E\_NOMEM (-161)

The request could not be executed due to insufficient host memory.

## E\_FAIL (-227)

The operation failure was caused by some reason (although the operation could be continued).

## E\_SYS (-133)

An irrecoverable (fatal) error occurred for some reason.

## E\_OBJ (-169)

The targeted object on the target was inoperative.

## E\_ID (-146)

The specified object ID was invalid.

[BRK]

## 5.5.3 Report of break hit

ID

## *rif\_rep\_brk* Report of break hit

void rif\_rep\_brk (ID brkid, VP\_INT exinf)

brkid

ID of the break hit

VP\_INT exinf Extended parameter

When a break set by *rif\_set\_brk* is reached and broken, the RIM uses this callback to report the break. Normally, the Debugging tool requires the "*tif\_rep\_brk*" callback function to the RIM for calling this function.

An extended parameter can be passed to the function. This parameter uses the value of *T\_RSBRK::brkprm* when break point is set with *rif\_set\_brk*.

## Keys RIF 04<sub>H</sub> .RIF\_REP\_BRK 0B<sub>H</sub>

## Errors

This function does not have any return value.

[BRK:callback]

## 5.5.4 Get of break information

| rif_ | _ <b>ref_brk</b> Get | of break information                                | [BRK] |
|------|----------------------|---|-------|
| ER   | rif_ref_brk          | : (ID brkid, T_RSBRK * <u>ppk_rsbrk</u> , FLAG flag | gs)   |
|      | ID                   | brkid   |       |
|      | Break point ID       |   |       |
|      | T_RSBRK *            | ppk_rsbrk   |       |
|      | Pointer to t         | he region that stores break information             |       |
|      | FLAG                 | flags   |       |
|      | Flags                |   |       |

This function gets the break point information that corresponds to the specified break point ID. When the function turns out to be successful, it stores the information about the specified break point ID in the region specified by **ppk\_sbrk**.

## Keys

| RIF          | 04 <sub>H</sub> |
|--------------|-----------------|
| .RIF_REF_BRK | 0C <sub>H</sub> |

## **Errors**

E\_OK (0)

Normally ended.

#### **E\_NOSPT (-137)**

An unsupported operation was executed.

## **E\_NOMEM (-161)**

The request could not be executed due to insufficient host memory.

## E\_FAIL (-227)

The operation failure was caused by some reason (although the operation could be continued).

## E\_SYS (-133)

An irrecoverable (fatal) error occurred for some reason.

#### E\_OBJ (-169)

The targeted object on the target was inoperative.

## E\_ID (-146)

The specified object ID was invalid.

#### E\_PAR (-145)

A parameter value was invalid.

## 5.5.5 Get of break condition

| <i>rif_ref_cnd</i> Get of break condition |  |   | [CND] ()     |
|---|--|---|--------------|
| ER  | rif_ref_cnd                                |   |              |
| (   | L_RRCND_DBG                                | S * <u>ppk_dbg</u> , T_RRCND_RTOS * pk_rtos,                          |              |
|   | FLAG flags)                                |   |              |
|   | T_RRCND_DBG <sup>,</sup><br>Pointer to the | * ppk_dbg<br>e region that stores the information to check conditions | that was set |
|   | T_RRCND_RTOS *<br>Pointer to the           | <pre>* pk_rtos e region that stores the conditions to be got</pre>    |              |
|   | FLAG<br>Flags                              | flags   |              |
| This fu                                   | nction is used to view                     | w the RTOS-dependent conditions that should be examined               | ined when a  |

debugging tool merely uses its own functions to perform an RTOS-dependent break.

The following RTOS-aware conditions are entered for *T\_RRCND\_RTOS*:

```
typedef struct t_rrcnd_rtos
{
    FLAG flags : Contents to be examined
    DT_ID objid : ID as a condition
} T_RRCND_RTOS;
```

The following value can be set for "*T\_RRCND\_RTOS::objid*":

#### • CND\_CURTSKID (0)

Conditions under which the ID of the currently executed task is equal to *id* 

This function returns the method of checking the conditions that is set to *T\_RRCND\_DBG*. The following items of information to be checked is returned:

## typedef struct t\_rrcnd\_dbg

{

| DT_VP execadr | : Execution address (NULL: NC)      |
|---------------|-------------------------------------|
| DT_VP valadr  | : Address for comparison (NULL: NC) |
| UINT vallen   | : Data length (1, 2, or 4 bytes)    |
| VP_INT value  | : Data or pointer value             |
| T DRAND DRA   |                                     |

} **T\_RRCND\_DBG**;

The conditions generated by **T\_RRCND\_DBG** is stated as "when program counter reachs **execadr** and **vallen** bytes data from the memory address **valadr** is **value**". When **NULL** is stored at **execadr**, this expression becomes a conditional expression that is independent of the program counter. If **valadr** is omitted, this expression turns out to be a conditional expression that is independent of memory data. However, if this function generates conditions under which **execadr** and **valadr** are both **NULL**, the debugging tool that has executed this function concludes that all the conditions are invalid.

*T\_RRCND\_DBG::value* stores the value that is compared. If the value is greater than *VP\_INT*, *value* must also store the pointer to the region that stores this value.

## Supplementary explanation

This function checks whether the range of specified IDs is valid. However, it does not check whether tasks exist.

## Keys

RIF

|              | 04 <sub>H</sub> |
|--------------|-----------------|
| .RIF_REF_CND | 0D <sub>H</sub> |

## Errors

E\_OK (0)

Normally ended.

## E\_NOSPT (-137)

An unsupported operation was executed.

## **E\_NOMEM (-161)**

The request could not be executed due to insufficient host memory.

## E\_FAIL (-227)

The operation failure was caused by some reason (although the operation could be continued).

## E\_SYS (-133)

An irrecoverable (fatal) error occurred for some reason.

#### E\_PAR (-145)

A parameter value was invalid.

## E\_CND (-228)

The conditions can not be set.

## ET\_ID (-18)

The specified kernel object ID was invalid.

# 5.6 Execution History (Trace Log)

## 5.6.1 Set of trace log

| <i>rif_set_log</i> Set of trace log   |  |  |  |
|---|--|--|--|
| ER_ID rif_set_log   |  |  |  |
| (ID logid, UINT I   | ogtype, VP pk_rslog, FLAG flags)                     |  |  |
| ID  | logid  |  |  |
| ID number to  | be assigned to the log to be set                     |  |  |
| UINT  | logtype  |  |  |
| Type of the log to be set   |  |  |  |
| VP  | pk_rslog   |  |  |
| Pointer to the  | e region that stores the trace log setup information |  |  |
| FLAG  | flags  |  |  |
| Flags   |  |  |  |
| (Return value) ID   | logid  |  |  |
| Unique value for identifying the log that is set  |  |  |  |
| This function passes the setup information for get trace log to the RIM and make a request to get it. |  |  |  |

The following values can be used as *logtype*:

- LOG\_TYP\_INTERRUPT (1) Interrupt
- LOG\_TYP\_ISR (2) Interrupt service routine
- LOG\_TYP\_TIMERHDR (3) Timer handler
- LOG\_TYP\_CPUEXC (4) CPU exception
- LOG\_TYP\_TSKEXC (5) Task exception
- LOG\_TYP\_TSKSTAT (6) Task state
- LOG\_TYP\_DISPATCH (7) Task dispatch
- LOG\_TYP\_SVC (8) Service call
- LOG\_TYP\_COMMENT (9) Comment (It is a log which consists of a character string only; mainly written by the user)

**LOG\_ENTER** ( $O_H$ ) and **LOG\_LEAVE** ( $8O_H$ ) exist. The former is used as an additional flag to activator or start. The latter is used to terminate an operation. If these desired position specifiers are omitted, it is concluded that **LOG\_ENTER** is specified (e.g., **LOG\_TYP\_TSK** | **LOG\_ENTER**: gets a log in relation to a task startup).

The following structures are assigned to the above-mentioned various types. These structures are used for **pk\_rslog**. When "**ID\_ALL (= -1)**" is specufued, parameters marked "ID\_ALL available", all IDs will be targeted. Substitution must be conducted by casting into the respective type as necessary.

```
LOG_TYP_INTERRUPT (1): Interrupt (start, end)
  typedef struct t rslog interrupt
  {
      DT_INTNO intno
                        : Interrupt number (ID_ALL available)
      T_RSLOG_INTERRUPT;
LOG_TYP_ISR (2): Interrupt service routine (start, end)
  typedef struct
                    t rslog isr
  {
      DT ID isrid
                        : Interrupt service routine ID (ID ALL available)
                        : Interrupt number (ID_ALL available)
      DT_INTNO intno
      T_RSLOG_ISR;
  }
Note: If intno is ID_ALL, isrid is automatically set to ID_ALL.
LOG_TYP_TIMERHDR (3): Timer event handler (start, end)
  typedef struct
                    t_rslog_timerhdr
  ł
                        : Handler type (OBJ_ALL available)
      UINT type
           (stores the "OBJ_xxx" constant that is used for rif_ref_obj::objtype.)
           (all types will be targeted when OBJ_ALL(= ID_ALL) is specified.)
                        : Handler ID (ID_ALL available)
      DT ID hdrid
      T_RSLOG_TIMERHDR;
  }
LOG_TYP_CPUEXC (4): CPU exception (start, end)
  typedef struct t_rslog_cpuexc
  {
      DT_EXCNO excno : CPU exception code (ID_ALL available)
      T_RSLOG_CPUEXC;
  }
LOG TYP TSKEXC (5): Task exception (start, end)
  typedef struct t_rslog_tskexc
  {
                         : Task ID (ID ALL available)
      DT ID tskid
      T_RSLOG_TSKEXC;
  }
LOG_TYP_TSKSTAT (6): Task state
  typedef struct t_rslog_tskstat
  ł
      DT ID tskid
                        : Task ID (ID_ALL available)
      T_RSLOG_TSKSTAT;
Note: The tasks state is regarded as the execution-ready state without distinction between exe-
      cuting state and execution-ready state.
```

```
LOG TYP DISPATCH (7): Task dispatch start
  typedef struct t rslog dispatch
  {
      DT ID tskid
                         : Task ID (ID ALL available)
  }
      T RSLOG DISPATCH;
LOG TYP SVC (8): System call (start, end)
  typedef struct
                    t rslog svc
  ł
      DT FN svcfn
                         : Function code
      DT ID objid
                         : Targeted object ID (ignored when the SVC does not have a tar-
                          get; ID_ALL available)
      DT ID tskid
                        : Task ID (ID_ALL available)
      BITMASK param
                         : Parameter to be targeted (ID_ALL available)
```

```
} T_RSLOG_SVC;
```

Note: When *ID\_NONTSKCTX(=0)* is specified for tskid, the nontask context will be targeted. *ID\_ALL* means both the task context and nontask context. *param* specifies the parameters to be logged and logs the parameters that correspond to the bit positions at which the value is 1. When *LOG\_ENTER* is specified, the leftmost argument corresponds to the first parameter. When *LOG\_LEAVE* is specified, the return value is the first parameter, and the second and subsequent parameters are the arguments.

```
LOG_TYP_COMMENT (9): Comment
```

```
typedef struct t_rslog_comment
```

{

- UINT length : Comment character string length
- } T\_RSLOG\_COMMENT;

## Supplementary explanation

Some logs are output in a specified order. The following logs are output in a predetermined order. The logs on the left-hand side are displayed first.

- LOG\_TYP\_DISPATCH/LOG\_LEAVE, LOG\_TYP\_TSKEXC
- LOG\_TYP\_DISPATCH/LOG\_ENTER, LOG\_TYP\_TSKSTAT

LOG\_TYP\_SVC/LOG\_LEAVE does not detect the end of the following service calls:

- ext\_tsk
- exd\_tsk

LOG\_TYP\_TSKEXC/LOG\_LEAVE will not be detected in the following situation:

• Non-local jump (longjmp) from task exception handler\*

**LOG\_TYP\_TSKSTAT** does not distinguish between the executable state (READY) and executing state (RUNNING). It recognizes both states as a READY state. The READY state and RUNNING state are acquired by **LOG\_TYP\_DISPATCH**.

<sup>\*.</sup> Refers to process that uses longjmp, setjmp, etc., to forcibly pass process to specific function irrespective of function execution order

When the function is successfully executed in situations where the automatic number assignment flag *FLG\_AUTONUMBERING* is specified, the function returns a value of 1 or greater (ID value), which is assigned to a log item. This is also true even when the automatic assignment flag is not specified.

## Flag

#### FLG\_AUTONUMBERING (40000000<sub>H</sub>): ID automatic assignment

Automatically assigns an ID. If an argument is specified as the ID, it is ignored by the function. When the function is successfully executed, it returns the automatically assigned ID.

## Keys

| RIF                    | 04 <sub>H</sub>                  |
|------------------------|----------------------------------|
| .RIF_SET_LOG           | 0E <sub>H</sub>                  |
| .FLG_AUTONUMBERING     | 04 <sub>H</sub> [1]              |
| The FLG_AUTONUMBERIN   | <b>G</b> flag is available.      |
| .OPT_BUFFUL_STOP       | 10 <sub>H</sub> [1]              |
| The OPT_BUFFUL_STOP op | otion is available.              |
| .OPT_BUFFUL_FORCEEXEC  | 11 <sub>H</sub> [1]              |
| The OPT_BUFFUL_FORCE   | <b>EXEC</b> option is available. |
|                        | -                                |

## Errors

**E\_NOSPT (-137)** 

An unsupported operation was executed.

#### E\_NOMEM (-161)

The request could not be executed due to insufficient host memory.

#### E\_FAIL (-227)

The operation failure was caused by some reason (although the operation could be continued).

#### E\_SYS (-133)

An irrecoverable (fatal) error occurred for some reason.

#### E\_ID (-146)

The specified object ID was invalid.

#### E\_NOID (-162)

Count of IDs for automatic assignment was insufficient.

#### E\_OBJ (-169)

The targeted object on the target was inoperative.

#### ET\_ID (-18)

The specified kernel object ID was invalid.

#### E\_PAR (-145)

A parameter value was invalid.

## 5.6.2 Delete of trace log

| <i>rif_del_log</i> Delete of trace log |   |   |  |
|--|---|---|--|
| rif_del_log                            | (ID logid, FLAG flags)                        |   |  |
| ID<br>ID of the trac                   | logid<br>e log to be deleted                  |   |  |
| FLAG<br>Flags                          | flags   |   |  |
|  | rif_del_log (<br>ID<br>ID of the trac<br>FLAG | rif_del_log (ID logid, FLAG flags)<br>ID logid<br>ID of the trace log to be deleted<br>FLAG flags |  |

This function deletes the trace log setting specified by *rif\_set\_log*. It deletes all the log setting when *logid* is set to *ID\_ALL (=-1)*.

## Supplementary explanation

Trace logs validated by *rif\_sta\_log* cannot be deleted.

## Keys

| RIF          | 04 <sub>H</sub> |
|--------------|-----------------|
| .RIF_DEL_LOG | 0F <sub>H</sub> |

## Errors

E\_OK (0)

Normally ended.

## E\_NOSPT (-137)

An unsupported operation was executed.

## **E\_NOMEM (-161)**

The request could not be executed due to insufficient host memory.

## E\_FAIL (-227)

The operation failure was caused by some reason (although the operation could be continued).

## E\_SYS (-133)

An irrecoverable (fatal) error occurred for some reason.

#### E\_ID (-146)

The specified object ID was invalid.

## E\_OBJ (-169)

The targeted object on the target was inoperative.

## E\_EXCLUSIVE (-226)

Another request has already been issued. The function could not receive a new request until execution of the previous request ends.

## 5.6.3 Request of trace log function start

| rif_ | _ <b>sta_log</b> Re | equest of trace log function start                           | [LOG]() |
|------|---------------------|--|---------|
| ER   | rif_sta_lo          | g (ID logid, FLAG flags)                                     |         |
|      | ID<br>ID numbe      | logid<br>or assigned to the trace log function to be started |         |
|      | FLAG<br>Flags       | flags  |         |

This function starts executing the trace log function in accordance with the setting defined by *rif\_set\_log*. When *ID\_ALL (=-1)* is specified, all the specified logs are validated.

## Supplementary explanation

Getting trace log takes place in non-blocking mode. You should therefore note that the end of this function does not mean the end of getting trace log. In reality, getting log operation is performed during a program run resumption after the call of this function.

## Supplementary explanation

Even when the trace log function is exercised two or more times for the log setting for the sigle ID, the function returns  $E_OK$ . The all specified log settings are stopped by a single stop procedure even if the trace log function is exercised two or more times.

## Keys

| RIF          | 04 <sub>H</sub> |
|--------------|-----------------|
| .RIF_STA_LOG | 10 <sub>H</sub> |

## **Errors**

E\_OK (0)

Normally ended.

## E\_NOSPT (-137)

An unsupported operation was executed.

## **E\_NOMEM (-161)**

The request could not be executed due to insufficient host memory.

## E\_FAIL (-227)

The operation failure was caused by some reason (although the operation could be continued).

## E\_SYS (-133)

An irrecoverable (fatal) error occurred for some reason.

## E\_ID (-146)

The specified object ID was invalid.

## E\_OBJ (-169)

The targeted object on the target was inoperative.

## 5.6.4 Request of trace log stop

| ri | f_stp_log R  | equest of trace log stop [L0   | ⊃G]⊖            |
|----|--|--|-----------------|
| ER | rif_stp_lo   | og (ID logid, FLAG flags)  |                 |
|    | ID   | logid  |                 |
|    | ID of the  | trace log to be stopped  |                 |
|    | FLAG   | flags  |                 |
|    | Flags  |  |                 |
|    | Function stops the stops t | specified trace logging operation. All logs are targeted when <b>I</b> | o <b>gid</b> is |

## Supplementary explanation

This function aims at clearing the break points or other settings for get trace log. It does not cancel the trace log settings.

Storage of the data specified by *rif\_set\_log* must be assured before and after this function.

## Supplementary explanation

Even when this function is executed for an already terminated log setting, it returns **E\_OK**.

#### Keys

| RIF          | 04 <sub>H</sub> |
|--------------|-----------------|
| .RIF_STP_LOG | 11 <sub>H</sub> |

## **Errors**

E\_OK (0)

Normally ended.

#### **E\_NOSPT (-137)**

An unsupported operation was executed.

#### E\_NOMEM (-161)

The request could not be executed due to insufficient host memory.

#### E\_FAIL (-227)

The operation failure was caused by some reason (although the operation could be continued).

#### E\_SYS (-133)

An irrecoverable (fatal) error occurred for some reason.

#### E\_ID (-146)

The specified object ID was invalid.

#### E\_OBJ (-169)

The targeted object on the target was inoperative.

## 5.6.5 Get of trace log

| rif_ | <b>_get_log</b> Get        | of trace log  | [LOG]() |
|------|----------------------------|---|---------|
| ER   |                            | (T_RGLOG * <u>ppk_rglog</u> , FLAG flags)                             |         |
|      | T_RGLOG *<br>Pointer to th | ppk_rglog<br>ne region that stores the standard trace log information |         |
|      | FLAG<br>Flags              | flags   |         |

*rif\_get\_log* requires to get logs stored in the RIM. The RIM issues *tif\_get\_log* as needed to get primitive log information and remakes this information into a return value. When a highly functional debugging tool is used, the RIM may use the data got by *tif\_get\_log* as the return value without remaking.

When *rif\_get\_log* gets one log, it moves the read position to the next log. To get all logs, the debugging tool calls this function two or more times. When no log remains, *rif\_get\_log* returns the *E\_OBJ* error.

The contents of *T\_RGLOG* are indicated below:

| typedef struct t_rglog |   |
|------------------------|---|
| {                      |   |
| UINT logty <u>pe</u>   | : Log type  |
| LOGTIM <u>logtim</u>   | : Time stamp  |
| BITMASK <u>valid</u>   | : Validation flag                                     |
| UINT <u>bufsz</u>      | : Buffer region (buf) size (in bytes)                 |
| char buf[]             | : Buffer region to store information (detailed later) |
| } T_RGLOG;             |   |

**T\_RGLOG** is required to have a sufficient region for storing "the type and the data to be stored in a buffer" (mentioned later) in addition to essential items, "**logtype**", "**logtim**", and "**valid**".

The generated log type enters the **T\_RGLOG::type** position. **T\_RSLOG::buf** stores the information that corresponds to the specified type. For a log type that permits the designation of startup and end, the specifiers "**LOG\_ENTER**" and "**LOG\_LEAVE**" are set to "**T\_RGLOG::type**". The log types and the information to be stored are detailed below. Note that the information logged at startup is different from information logged at termination only when **LOG\_TYP\_DISPATCH** is used.

#### LOG\_TYP\_INTERRUPT (1): Interrupt handler typedef struct t\_rglog\_interrupt

{

}

DT\_INHNO inhno : Interrupt handler number **T\_RGLOG\_INTERRUPT;** 

```
LOG TYP ISR (2): Interrupt service routine
  typedef struct t rglog isr
  {
      DT ID isrid
                       : Interrupt service routine ID
      DT INTNO inhno : Interrupt handler number
     T_RGLOG_ISR;
  }
LOG TYP TIMERHDR (3): Timer event handler
  typedef struct t_rglog_timerhdr
  {
      UINT type
                       : Timer type
           (stores the constant "OBJ_xxx" that is used for rif_ref_obj::objtype).
                       : Timer event handler ID
      DT ID hdrid
      DT_VP_INT exinf : Extension information
     T_RGLOG_TIMERHDR;
  }
LOG_TYP_CPUEXC (4): CPU exception
  typedef struct t_rglog_cpuexc
  ł
      DT ID tskid
                       : ID of a targeted task
     T_RGLOG_CPUEXC;
  }
If the cause of an CPU exception is outside the task, tskid is 0.
LOG_TYP_TSKEXC (5): Task exception
  typedef struct t_rglog_tskexc
  {
                      : ID of a targeted task
      DT_ID tskid
      T_RGLOG_TSKEXC;
  }
LOG TYP TSKSTAT (6): Task state
  typedef struct t_rglog_tskstat
  {
      DT ID tskid
                  : Task ID
      DT_STAT tskstat : Status of task at transition destination
      DT_STAT tskwait : Wait state
      DT ID wobjid : ID of waiting object
     T_RGLOG_TSKSTAT;
  }
LOG TYP DISPATCH|LOG ENTER (7): Task dispatch start
  typedef struct t_rglog_dispatch_enter
  {
                       : ID of executed task
      DT_ID tskid
      UINT disptype
                       : Dispatch type
      T_RGLOG_DISPATCH_ENTER;
  }
The dispatch types are as follows:
  DSP_NORMAL (0)
              Dispatch from task context
```

```
DSP_NONTSKCTX (1)
```

Dispatch from interrupt process or CPU exception

```
LOG TYP DISPATCH|LOG LEAVE (135): Task dispatch end
  typedef struct t rglog dispatch leane
     DT ID tskid
                       : ID of task about to be executed
     T RGLOG DISPATCH LEAVE;
  }
LOG TYP SVC (8): Service call
  typedef struct
                 t_rglog_svc
  {
     DT FN fncno
                       : Function code
     UINT prmcnt
                       : Parameter count
     DT_VP_INT prmary []:Parameters
     T RGLOG SVC:
  }
LOG_TYP_COMMENT (9): Comment (log consisting of a character string only)
  typedef structt_rglog_comment B
  {
```

```
UINT length : Character string length
char strtext [] : Character string (NULL-terminated string) - May be broken
T RGLOG COMMENT;
```

Before the call of this function, the debugging tool must store the size (in bytes) of the buffer region specified by *T\_RGLOG::buf* in the *T\_RGLOG* structure member *bufsz*.

## Supplementary explanation

}

As regards a log (*LOG\_TYP\_COMMENT::strtext*) that is marked "May be broken", a transfer is made to the extent possible even if the buffer region is insufficient. However, the minimum required meaningful unit must be assured even if the transfer has to be broken before completion due to buffer region insufficiency.<sup>\*</sup> The enable/disable bit map (explained later) for such a broken parameter remains enabled and the return value is *E\_NOMEM* error.

**T\_RSLOG::valid** indicates a valid field of items to be stored in **T\_RSLOG::buf**. The items are sequentially mapped into bit map in order. As regards **LOG\_TYP\_SVC\_ENT**, for instance, **fncno**, **prmcnt**, and **Prmary [n]** are assigned to the least significant bit, the second least bit, and the third+n least bit, respectively. | is stored in the enabled item, while 0 is stored in the disabled item. However, **T\_RGLOG\_COMMENT::strtext** is handled in the unit of the entire character string and not in the character unit. Bits irrelevant to items are all 0.

**T\_RGLOG\_SVC::prmcnt**, got by a log type-service call start (**LOG\_TYP\_SVC/LOG\_ ENTER**) stores the maximum number of obtained parameters. As regards the normally got portion of **T\_RGLOG\_SVC::prmary**, the leftmost argument is handled as the first one and the bit corresponding to **T\_RGLOG::valid** is 1. If, for example, parameter is got partially, note that the number of function arguments does not match **T\_RGLOG\_SVC::prmcnt**. **T\_RGLOG\_SVC::prmcnt**, got by a log type-service call end (**LOG\_TYP\_SVC/LOG\_ LEAVE**) stores the maximum number of got parameters, including the return value. For the normally got portion of **T\_RGLOG\_SVC::prmary**, the return value and function leftmost argument are handled as the first and second ones, respectively, and the bit corresponding to **T\_RGLOG::valid** is 1.

<sup>\*.</sup> Strtext is a NULL-terminated character string. To assure that a NULL-terminated character string is meaningful, it is necessary to add a terminal symbol to break when the remaining buffer size is 1 byte.

Some logs are output in a specified order. The following logs are output in a predetermined order. The logs on the left side are displayed first.

## • LOG\_TYP\_DISPATCH/LOG\_LEAVE, LOG\_TYP\_TSKEXC

• LOG\_TYP\_DISPATCH/LOG\_ENTER, LOG\_TYP\_TSKSTAT

**LOG\_TYP\_SVC/LOG\_LEAVE** does not detect termination of the following functions:

- ext\_tsk
- exd\_tsk

LOG\_TYP\_TSKEXC/LOG\_LEAVE will not be detected in the following situation:

• Non-local jump (longjmp) from task exception handler

**LOG\_TYP\_TSKSTAT** does not distinguish between the execution-ready state (READY) and executing state (RUNNING). It recognizes both states as a READY state. The READY state and RUNNING state are got by **LOG\_TYP\_DISPATCH**.

## Option

## **OPT\_PEEK (1)**

Gets a trace log without deleting it from the spool.

## Keys

| 04 <sub>H</sub>           |
|---------------------------|
| 12 <sub>H</sub>           |
| 10 <sub>H</sub> [1]       |
|                           |
| 11 <sub>H</sub> [1]       |
| d of <b>LOG_TYP_SVC</b> . |
|                           |

Errors

# E\_OK (0)

Normally ended.

## E\_NOSPT (-137)

An unsupported operation was executed.

## E\_NOMEM (-161)

The request could not be executed due to insufficient host memory.

## E\_FAIL (-227)

The operation failure was caused by some reason (although the operation could be continued).

#### E\_SYS (-133)

An irrecoverable (fatal) error occurred for some reason.

#### E\_OBJ (-169)

The targeted object on the target was inoperative.

#### E\_PAR (-145)

A parameter value was invalid.

## 5.6.6 Reconfigur of trace log mechanism

| rif_    | _ <b>cfg_log</b> Rec       | configur of trace log mechanism  | [LOG]()      |
|---------|----------------------------|--|--------------|
| ER      | rif_cfg_log                | (T_RCLOG * pk_rclog, FLAG flags)   |              |
|         | T_RCLOG *<br>Pointer to th | pk_rclog<br>ne packet that stores trace log configuration information                      |              |
|         | FLAG<br>Flags              | flags  |              |
| This fu | inction changes the        | trace log mechanism configuration.   |              |
|         |                            | " which stores trace log configuration information is deta<br>clog                         | ailed below: |
|         | UINT type<br>DT_VP bufptr  | <ul><li>: Trace log configuration type</li><li>: Pointer to the trace log buffer</li></ul> |              |

} T\_RCLOG; T\_RCLOG::type stores the trace log mechanism setup information. The buffer getting method and log buffer full state operation can be specified as the setup information. The following values can be used as setup information (The E\_NOSPT error occurs if an unsup-

: Trace log buffer size

## **Buffer getting method**

ported method is selected).

DT SIZE bufsz

- *LOG\_HARDWARE (0)* Gets buffer with TIF-based hardware log mechanism
- *LOG\_SOFTWARE (1)* Gets buffer with software-based log mechanism executed by RIM alone

## **Operation when buffer full**

- LOG\_BUFFUL\_STOP (0) Stops getting trace when buffer full
- LOG\_BUFFUL\_FORCEEXEC (4)

Continues getting buffer by discarding oldest information when buffer full

**T\_RCLOG::bufptr** and **T\_RCLOG::bufsz** set the guide for RTOS history storage region creation by the RIM and debugging tool. When getting log is intended, the specified region is used as the log buffer.

## Supplementary explanation

If a log mechanism is used without these setting mentioned above, the operation follows implement definition.

If **LOG\_HARDWARE** is specified and the RIM checks the key code **DEBUG-GER.LOG.NUM** and concludes that it has no hardware log mechanism, the function must return **E\_NOSPT**.

If the log buffer region overlaps with a program region (data or code region) or a nonexistent memory space is specified, the RIM returns the *ET\_MACV* error.

## Keys

RIF

|              | 04 <sub>H</sub> |
|--------------|-----------------|
| .RIF_CFG_LOG | 13 <sub>H</sub> |

## **Errors**

E\_OK (0)

Normally ended.

## E\_NOSPT (-137)

An unsupported operation was executed.

## E\_NOMEM (-161)

The request could not be executed due to insufficient host memory.

## E\_FAIL (-227)

The operation failure was caused by some reason (although the operation could be continued).

## E\_SYS (-133)

An irrecoverable (fatal) error occurred for some reason.

## E\_PAR (-145)

A parameter value was invalid.

## ET\_MACV (-26)

An invalid memory region on the target was accessed.

# 5.7 Other RTOS-related Information

## 5.7.1 Get of kernel configuration

| _r | <i>rif_ref_cfg</i> Get of kernel configuration |   |   |
|----|--|---|---|
| ER | rif_ref_cfg                                    |   |   |
|    | (T_INFO * <u>p_inf</u>                         | ormation, UINT packets, FLAG flags)                                 |   |
|    | T_INFO *<br>Pointer to tl                      | p_information<br>the beginning of a get information structure array |   |
|    | UINT   | packets   |   |
|    | Length of the                                  | he get information structure array indicated by p_information       | i |
|    | FLAG<br>Flags                                  | flags   |   |

This function gets a kernel configuration.\*

To get information, this function uses the function for getting information *T\_INFO* and key code. For details, see *Section 3.6. rif\_ref\_cfg* can get key codes under the *INF\_CFG* key.

| Keys     |                                      |  |
|----------|--------------------------------------|--|
| CFG      |                                      | 7 <sub>H</sub>   |
| .CPUEXCE | PTION                                | 17 <sub>H</sub>  |
| .MIN     |                                      | 1 <sub>H</sub> [W]                                       |
| .MAX     | Minimum value of the internal exce   | eption causes that the kernel uses<br>2 <sub>H</sub> [W] |
| .NUM     | Maximum value of the internal exc    | ception causes that the kernel uses $3_{H}$ [W]          |
|          | Count of internal exception causes   | that the kernel uses                                     |
| .SYSTIM  |                                      | 20 <sub>H</sub>  |
| .TICK    | _D                                   | 1 <sub>H</sub> [W]                                       |
|          | Denominator when the timer reso (ms) | lution is expressed in milliseconds                      |
| .TICK    | _N                                   | 2 <sub>H</sub> [W]                                       |
|          | Numerator when the timer resolution  | on is expressed in milliseconds (ms)                     |
| .UNIT    | _D                                   | 3 <sub>H</sub> [W]                                       |
| .UNIT    |                                      | 4 <sub>H</sub> [W]                                       |
|          | Numerator when the timer unit is e   | expressed in milliseconds (ms)                           |

<sup>\*.</sup> In the ITRON Debugging Interface Specification, the information changed by kernel reconfiguration is defined as the kernel configuration. You should remember this definition if you have difficulty selecting **dbg\_ref\_rim** (explained later) or **rif\_ref\_cfg** function as a new information item to add in.

| .LOGTIM           |   | 21 <sub>H</sub>                       |
|-------------------|---|---------------------------------------|
| .TICK_            | D   | 1 <sub>H</sub> [W]                    |
|                   | Denominator when the log time resolution is e     | xpressed in milliseconds              |
| .TICK             | (ms)  | 2 [\//]                               |
| .nck_             | Numerator when the log time resolution is ex      | 2 <sub>H</sub> [W]                    |
|                   | (ms)  | xpressed in miniseconds               |
| .UNIT_            |   | 3 <sub>H</sub> [W]                    |
|                   | Denominator when the log time unit is express     |                                       |
| .UNIT_            | -   | 4 <sub>H</sub> [W]                    |
| .INTERRUP         | Numerator when the log time unit is expressed     |                                       |
| .INTERROP         | 1   | 22 <sub>H</sub><br>1 <sub>H</sub> [W] |
|                   | Minimum value of the external interrupt factor    | ••                                    |
| .MAX              | winning value of the external metrupt factor      | 2 <sub>H</sub> [W]                    |
|                   | Maximum value of the external interrupt facto     | •••                                   |
| .NUM              | _   | 3 <sub>H</sub> [W]                    |
| 105               | Count of external interrupt factors that the kern |                                       |
| .ISR              |   | 25 <sub>H</sub>                       |
| .MIN              | Minimum ISD number offered by Iromal              | 1 <sub>H</sub> [W]                    |
| .MAX              | Minimum ISR number offered by kernel              | 2 <sub>H</sub> [W]                    |
|                   | Maximum ISR number offered by kernel              | -11]                                  |
| .NUM              |   | 3 <sub>H</sub> [W]                    |
|                   | Number of ISRs offered by kernel                  |                                       |
| .MAKER            |   | 23 <sub>H</sub> [W]                   |
| .PRIORITY         | Manufacturer code                                 | 24                                    |
| .PRIORITT<br>.MIN |   | 24 <sub>H</sub><br>1 <sub>H</sub> [W] |
|                   | Minimum value of the priority levels available    | •••                                   |
| .MAX              | inimitant value of the priority levels available  | 2 <sub>H</sub> [W]                    |
|                   | Maximum value of the priority levels available    | •••                                   |
| .OBJ_SEM          | APHORE  | 80 <sub>H</sub>                       |
| .MIN              |   | 1 <sub>H</sub> [W]                    |
| .MAX              | Minimum value of assignable IDs                   | O [\\\/]                              |
|                   | Maximum value of assignable IDs                   | 2 <sub>H</sub> [W]                    |
| .OBJ_EVEN         | 0   | 81 <sub>H</sub>                       |
| .MIN              |   | 1 <sub>H</sub> [W]                    |
|                   | Minimum value of assignable IDs                   |                                       |
| .MAX              | -   | 2 <sub>H</sub> [W]                    |
|                   | Maximum value of assignable IDs                   | <b>2</b> 2                            |
| .OBJ_DATA         | NQUEUE  | 82 <sub>H</sub>                       |
| .MIN              | Minimum value of assignable IDs                   | 1 <sub>H</sub> [W]                    |
|                   | Minimum value of assignable IDs                   |                                       |

| .MAX               |  | 2 <sub>H</sub> [W]                    |
|--------------------|--|---------------------------------------|
| .OBJ_MAILE<br>.MIN | Maximum value of assignable IDs<br><b>3OX</b>                      | 83 <sub>H</sub><br>1 <sub>H</sub> [W] |
| .MAX               | Minimum value of assignable IDs                                    | 2 <sub>H</sub> [W]                    |
| .OBJ_MUTE<br>.MIN  | Maximum value of assignable IDs<br>X                               | 84 <sub>H</sub><br>1 <sub>H</sub> [W] |
| .MAX               | Minimum value of assignable IDs                                    | 2 <sub>H</sub> [W]                    |
| .OBJ_MESS<br>.MIN  | Maximum value of assignable IDs<br>AGEBUFFER                       | 85 <sub>H</sub><br>1 <sub>H</sub> [W] |
| .MAX               | Minimum value of assignable IDs                                    | 2 <sub>H</sub> [W]                    |
| .OBJ_REND<br>.MIN  | Maximum value of assignable IDs<br>EZVOUSPORT                      | 86 <sub>H</sub><br>1 <sub>H</sub> [W] |
| .MAX               | Minimum value of assignable IDs<br>Maximum value of assignable IDs | 2 <sub>H</sub> [W]                    |
| .OBJ_REND<br>.MIN  |  | 87 <sub>H</sub><br>1 <sub>H</sub> [W] |
| .MAX               | Minimum value of assignable IDs<br>Maximum value of assignable IDs | 2 <sub>H</sub> [W]                    |
| .OBJ_FMEN<br>.MIN  | IPOOL  | 88 <sub>H</sub><br>1 <sub>H</sub> [W] |
| .MAX               | Minimum value of assignable IDs<br>Maximum value of assignable IDs | 2 <sub>H</sub> [W]                    |
| .OBJ_VMEN<br>.MIN  | IPOOL  | 89 <sub>H</sub><br>1 <sub>H</sub> [W] |
| .MAX               | Minimum value of assignable IDs<br>Maximum value of assignable IDs | 2 <sub>H</sub> [W]                    |
| .OBJ_TASK<br>.MIN  |  | 8A <sub>H</sub><br>1 <sub>H</sub> [W] |
| .MAX               | Minimum value of assignable IDs<br>Maximum value of assignable IDs | 2 <sub>H</sub> [W]                    |
| .OBJ_CYCL<br>.MIN  | ICHANDLER<br>Minimum value of assignable IDs                       | 8D <sub>H</sub><br>1 <sub>H</sub> [W] |
|                    |  |                                       |

| .MAX              |   | 2 <sub>H</sub> [W]                    |
|-------------------|---|---------------------------------------|
| .OBJ_ALAR<br>.MIN | Maximum value of assignable IDs<br>RMHANDLER                    | 8E <sub>H</sub><br>1 <sub>H</sub> [W] |
| .MAX              | Minimum value of assignable IDs                                 | 2 <sub>H</sub> [W]                    |
| .PRVER            | Maximum value of assignable IDs<br>Version number of the kernel | A0 <sub>H</sub> [S]                   |
| .SPVER            | ITRON Specification version number                              | A1 <sub>H</sub> [S]                   |

If the above **.MAX** key code is 0 and **.MIN** key code is 0, it means that the associated function is not supported.

**.***MIN* is a key code of getting information to indicate the lower limit for an object ID or other item used by the system. If the employed debugging tool does not display such system objects, their values can be replaced by the object ID minimum value (1) available to the user.<sup>\*</sup>

## Supplementary explanation

If a nonexistent key code of getting information is specified or if this function is called together with a buffer having a size of "0", the function returns  $E_PAR$  (parameter error).

## Errors

#### E\_OK (0)

Normally ended.

#### E\_NOSPT (-137)

An unsupported operation was executed.

## E\_NOMEM (-161)

The request could not be executed due to insufficient host memory.

#### E\_FAIL (-227)

The operation failure was caused by some reason (although the operation could be continued).

## E\_SYS (-133)

An irrecoverable (fatal) error occurred for some reason.

#### E\_PAR (-145)

A parameter value was invalid.

#### E\_OBJ (-169)

The targeted objuect on the target was inoperative.

<sup>\*.</sup> According to the ITRON Specification, system objects customarily have a negative object ID. Meanwhile, user tasks can only use a positive object ID. Therefore, if system objects are not displayed, the *INF\_MIN* value is not so important.

# **6.Target Access Interface**

## **6.1 Memory Operations**

## 6.1.1 Allocate memory (on host)

| tif_ | tif_alc_mbh Allocate memory (on host) [R] |   |           |
|------|---|---|-----------|
| ER   | tif_alc_mb                                | h (VP * <u>p_blk</u> , UINT blksz, FLAG flags)              |           |
|      | VP *                                      | p_blk   |           |
|      | Pointer to block                          | the region that stores the pointer to the beginning of an a | allocated |
|      | UINT                                      | blksz   |           |
|      | Block size                                |   |           |
|      | FLAG<br>Flags                             | flags   |           |

To create a work region for a memory read, the debugging tool provides the RIM with a means of memory allocation. When the C library is available to the host, the debugging tool only call the *malloc* function. However, the RIM must not assume that the C library is implemented in the host on which the debugging tool runs. Therefore, the RIM must not internally call the *malloc* function.

#### Keys

| TIF          | 05 <sub>H</sub> |
|--------------|-----------------|
| .TIF_ALC_MBH | 01 <sub>H</sub> |

#### **Errors**

E\_OK (0)

Normally ended.

#### E\_NOSPT (-137)

An unsupported operation was executed.

#### **E\_NOMEM (-161)**

The request could not be executed due to insufficient host memory.

#### E\_FAIL (-227)

The operation failure was caused by some reason (although the operation could be continued).

#### E\_SYS (-133)

An irrecoverable (fatal) error occurred for some reason.

#### E\_PAR (-145)

A parameter value was invalid.

## 6.1.2 Allocate memory (on target)

| tif_ | _alc_mbt /    | Allocate memory (on target)  | [E] 🗌 |
|------|---------------|--|-------|
| ER   | DT_VP *       | mbt (DT_VP * <u>p_blk</u> , DT_SIZE blksz, FLAG flags)<br>p_blk<br>for storing the pointer to the beginning of an allocated memory regio | n     |
|      | , ,           | blksz<br>bytes) of the memory region to be allocated   |       |
|      | FLAG<br>Flags | flags  |       |

When the debugging tool can manage the memory on the target,<sup>\*</sup> this function is executed to allocate the memory on the target for the purpose of performing an operation, for instance, "to let the RIM write a glue routine<sup>\*\*</sup> on the target".

If dynamic memory allocation is unable, there is no need to support this function. In such an instance, the RIM must allocate a region itself.

| Keys         |                     |
|--------------|---------------------|
| TIF          | 05 <sub>H</sub>     |
| .TIF_ALC_MBT | 02 <sub>H</sub> [1] |

Supports this function.

## **Errors**

E\_OK (0)

Normally ended.

#### **E\_NOSPT (-137)**

An unsupported operation was executed.

#### **E\_NOMEM (-161)**

The request could not be executed due to insufficient host memory.

#### E\_FAIL (-227)

The operation failure was caused by some reason (although the operation could be continued).

## E\_PAR (-145)

A parameter value was invalid.

## E\_SYS (-133)

An irrecoverable (fatal) error occurred for some reason.

#### ET\_NOMEM (-33)

The request could not be executed due to insufficient memory on the target.

<sup>\*:</sup> The assumed situation is such that a function for emulating a memory within a space where no physical memory exists, which some general-purpose debuggers have, is implemented.

<sup>\*\*:</sup> For an SVC issue, the RIM may generate a temporary program for calling a targeted SVC. Such a program is called a glue routine.

## 6.1.3 Free memory (on host)

| tif_ | <i>tif_fre_mbh</i> Free memory (on host) |  |  |
|------|--|--|--|
| ER   | tif_fre_mt                               | oh (VP blk, FLAG flags)                              |  |
|      | VP<br>Pointer to                         | blk<br>the beginning of the memory block to be freed |  |
|      | FLAG<br>Flags                            | flags  |  |

This function frees a memory that is allocated on a host. On most of the hosts, it is assumed that this function corresponds to the C library's "free" function.

## Supplementary explanation

When "*blk*" is contained in a closed section between the block start position and the "block length - 1" position, this function normally frees memory.

## Keys

| TIF          | 05 <sub>H</sub> |
|--------------|-----------------|
| .TIF_FRE_MBH | 03 <sub>H</sub> |

## **Errors**

E\_OK (0)

Normally ended.

## E\_NOSPT (-137)

An unsupported operation was executed.

## **E\_NOMEM (-161)**

The request could not be executed due to insufficient host memory.

## E\_FAIL (-227)

The operation failure was caused by some reason (although the operation could be continued).

#### E\_SYS (-133)

An irrecoverable (fatal) error occurred for some reason.

#### E\_PAR (-145)

A parameter value was invalid.

#### E\_OBJ (-169)

The targeted object on the target was inoperative.

## 6.1.4 Free memory (on target)

| tif_ | _ <b>fre_mbt</b> F | ree memory (on target)                                 | [E] 🗌 |
|------|--------------------|--|-------|
| ER   | tif_fre_n          | nbt (DT_VP blk, FLAG flags)                            |       |
|      | DT_VP<br>Pointer t | blk<br>o the beginning of the memory block to be freed |       |
|      | FLAG<br>Flags      | flags  |       |

This function frees a memory that is allocated to the target.

## Supplementary explanation

When **blk** is contained in a closed section between the block start position and the "block length - 1" position, this function normally frees memory.

## **Keys**

| TIF                     | 05 <sub>H</sub>     |
|-------------------------|---------------------|
| .TIF_FRE_MBT            | 04 <sub>H</sub> [1] |
| Supports this function. |                     |

## Errors

E\_OK (0)

Normally ended.

## E\_NOSPT (-137)

An unsupported operation was executed.

## **E\_NOMEM (-161)**

The request could not be executed due to insufficient host memory.

## E\_FAIL (-227)

The operation failure was caused by some reason (although the operation could be continued).

#### E\_SYS (-133)

An irrecoverable (fatal) error occurred for some reason.

#### E\_PAR (-145)

A parameter value was invalid.

#### ET\_NOMEM (-33)

The request could not be executed due to insufficient memory on the target.

#### ET\_OBJ (-41)

The targeted object on the target was inoperative.

## 6.1.5 Read memory (memory block)

| t  | <i>tif_get_mem</i> Read memory       |   |  |
|----|--------------------------------------|---|--|
| ER | tif_get_me                           | m                                       |  |
|    | (VP <u>p_result</u> , D <sup>-</sup> | T_VP memadr, DT_SIZE memsz, FLAG flags) |  |
|    | VP                                   | p_result                                |  |
|    | Pointer to th                        | e beginning of the storage region       |  |
|    | DT_VP                                | memadr                                  |  |
|    | Read startin                         | g address                               |  |
|    | DT_SIZE                              | memsz                                   |  |
|    | Length of th                         | e data to be read (in bytes)            |  |
|    | FLAG                                 | flags                                   |  |
|    | Flags                                |   |  |

*tif\_get\_mem* reads the data in the target memory that has a length of memsz and begins with memadr. Before a function call, the RIM creates a buffer with a length greater than memsz, and sets it in *p\_result*. The debugging tool stores the read memory data in *p\_result*-specified region as a byte string.

Extension

The following extended functionalities are defined:

## Flags

#### FLG\_NOCONSISTENCE (10000000<sub>H</sub>): Nonconsistency flag

When this flag is specified, the data that is got need not be consistent (e.g., the task is still in the waiting state although there is no factor of the task wait).

FLG\_NOSYSTEMSTOP (20000000<sub>H</sub>): An explicit system halt is not permitted.

When this flag is specified, *tif\_brk\_tgt* must not be used within the function to halt the system. If this flag is not supported, the *E\_NOSPT* error occurs.

Extension

#### Supplementary explanation

The read access size is determined by the debugging tool.

Keys<br/>TIF $05_H$ OSH $05_H$ .TIF\_GET\_MEM $05_H$ .FLG\_NOCONSISTENCE $01_H$  [1]Supports the FLG\_NOCONSISTENCE flag..FLG\_NOSYSTEMSTOP $02_H$  [1]Supports the FLG\_NOSYSTEMSTOP flag.

## **Errors**

#### E\_OK (0)

Normally ended.

## E\_NOSPT (-137)

An unsupported operation was executed.

### E\_NOMEM (-161)

The request could not be executed due to insufficient host memory.

#### E\_FAIL (-227)

The operation failure was caused by some reason (although the operation could be continued).

#### E\_SYS (-133)

An irrecoverable (fatal) error occurred for some reason.

#### ET\_MACV (-26)

An invalid memory region on the target was accessed.

#### E\_PAR (-145)

A parameter value was invalid.

#### E\_CONSIST (-225)

Consistency was not assured (however, it is not handled as an error if *FLG\_NOCONSISTENCE* is set).

## 6.1.6 Read memory (block set)

| <i>tif_get_bls</i> Read memory by block set |  |   | 0[R] |
|---|--|---|------|
| ER  | tif_get_bls                            |   |      |
|   | (VP <u>p_result</u> ,T                 | _BLKSET * blkset, FLAG flags )              |      |
|   | VP                                     | p_result                                    |      |
|   | Pointer to the                         | ne region that stores the results of a read |      |
|   | T_BLKSET *                             | blkset                                      |      |
|   | Structure specifying the read location |   |      |
|   | FLAG                                   | flags                                       |      |
|   | Flags                                  |   |      |

This function reads the contents of the target memory by a block set. The block set retains positions consisting of a memory address and byte length within a target memory space. *tif\_get\_bls* can read the target memory space indicated by the block set in batch processing.

The *T\_BLKSET* structure is an aggregate that stores memory blocks, which are read units. typedef struct t blkset

```
UINT blkcnt
                      : Count of blocks
   T_MEMBLK blkary []: Block array
   T_BLKSET;
}
```

typedef struct t memblk ł DT\_VP blkptr : Pointer to store the memory block data DT SIZE blksz : Byte count of memory block data T\_MEMBLK; }

The read contents of the target memory are stored sequentially in the *p\_result*-defined memory space in the order specified by the block set. If the memory is read with the following block set, the read data is stored as indicated in Table 22.

## $T_BLKSET pk_blkset = \{3, \{ \{ 0x1000, 128 \}, \{ 0x2000, 1 \}, \{ 0x3000, 64 \} \} \}$

| Starting offset | 0                | 128    | 129              |
|-----------------|------------------|--------|------------------|
| Data length     | 128 bytes        | 1 byte | 64 bytes         |
| Data address    | 0x1000 to 0x1080 | 0x2000 | 0x3000 to 0x3040 |

{

## Supplementary explanation

When this function returns  $E_OK$ , it assures that the required block set is normally read in accordance a with required conditions. If any one of requested blocks is unsuccessfully read, the  $E_MACV$  error occurs. Furthermore, if  $FLG_NONCONSISTENCE$  (described later) is not specified and consistency cannot be assured for all regions instead of on an individual memory block basis, the  $E_CONSIST$  error occurs, unlike when *tif\_get\_mem* is executed continuously.

The read access size is determined by the debugging tool.

Before a function call, the RIM must create a buffer that is large enough to store the result, and store it in *p\_result*.

**Extension** 

The following operation can be executed with extended functions:

## Flags

#### FLG\_NOCONSISTENCE (10000000<sub>H</sub>): Nonconsistency flag

When this flag is specified, the data that is got need not be consistent (e.g., the task is still in the wait state although there is no cause of the task's wait).

#### FLG\_NOSYSTEMSTOP (2000000 $_{\rm H}$ ): An explicit system halt is not permitted.

When this flag is specified, *tif\_brk\_tgt* must not be used within the function to halt the system. If this flag is not supported, the *E\_NOSPT* error occurs.

Extension

#### Keys TIF

|   | 05 <sub>H</sub>     |
|---|---------------------|
| .TIF_GET_BLS                                | 06 <sub>H</sub>     |
| .FLG_NOCONSISTENCE                          | 01 <sub>H</sub> [1] |
| Supports the <b>FLG_NOCONSISTENCE</b> flag. |                     |
| .FLG_NOSYSTEMSTOP                           | 02 <sub>H</sub> [1] |
| Supports the <b>FLG_NOSYSTEMSTOP</b> flag.  |                     |

## **Errors**

#### E\_OK (0)

Normally ended.

#### E\_NOSPT (-137)

An unsupported operation was executed.

#### **E\_NOMEM (-161)**

The request could not be executed due to insufficient host memory.

#### E\_FAIL (-227)

The operation failure was caused by some reason (although the operation could be continued).

#### E\_SYS (-133)

An irrecoverable (fatal) error occurred for some reason.

## ET\_MACV (-26)

An invalid memory region on the target was accessed.

## E\_PAR (-145)

A parameter value was invalid.

## E\_CONSIST (-225)

Consistency was not assured (however, it is not handled as an error if **FLG\_NOCONSISTENCE** is set).

## 6.1.7 Write memory (memory block)

| <i>tif_set_mem</i> Write memory by memory block |                |   | [R] |
|---|----------------|---|-----|
| ER  | tif_set_me     | em  |     |
|   | (VP storage, D | T_VP memadr, DT_SIZE memsz, FLAG flags)                         |     |
|   | VP             | storage   |     |
|   | Pointer to     | the beginning of the region that retains the data to be written |     |
|   | DT_VP          | memadr  |     |
|   | Address or     | the target where data is written                                |     |
|   | DT_SIZE        | memsz   |     |
|   | Length of      | data to be written (in bytes)                                   |     |
|   | FLAG           | flags   |     |
|   | Flags          |   |     |
|   |                |   |     |

This function writes to the target memory by memory block in accordance with the stored contents in *storage*. For details, see *Section 6.1.5*.

Extension

The following operation can be executed with extended function:

### Flags

#### FLG\_NOCONSISTENCE (10000000<sub>H</sub>): Nonconsistency flag

When this flag is specified, the data that is got need not be consistent (e.g., the task is still in the wait state although there is no factor of the task wait).

## **FLG\_NOSYSTEMSTOP (20000000<sub>H</sub>):** An explicit system halt is not permitted. When this flag is specified, *tif\_brk\_tgt* must not be used within the function

to halt the system. If this flag is not supported, the **E\_NOSPT** error occurs.

**Extension** 

## Supplementary explanation

The write access size is determined by the debugging tool.

Keys

TIF $05_{\rm H}$ .TIF\_SET\_MEM $07_{\rm H}$ .FLG\_NOCONSISTENCE $01_{\rm H}$  [1]Supports the FLG\_NOCONSISTENCE flag. $02_{\rm H}$  [1]Supports the FLG\_NOSYSTEMSTOP $02_{\rm H}$  [1]Supports the FLG\_NOSYSTEMSTOP flag. $02_{\rm H}$  [1]

## **Errors**

#### E\_OK (0)

Normally ended.

## E\_NOSPT (-137)

An unsupported operation was executed.

### E\_NOMEM (-161)

The request could not be executed due to insufficient host memory.

#### E\_FAIL (-227)

The operation failure was caused by some reason (although the operation could be continued).

#### E\_SYS (-133)

An irrecoverable (fatal) error occurred for some reason.

#### ET\_MACV (-26)

An invalid memory region on the target was accessed.

#### E\_PAR (-145)

A parameter value was invalid.

#### E\_CONSIST (-225)

Consistency was not assured (however, it is not handled as an error if *FLG\_NOCONSISTENCE* is set).

## 6.1.8 Write memory (block set)

| tif    | <i>tif_set_bls</i> Write memory by block set |   |         |
|--------|--|---|---------|
| ER     | tif_set_bls                                  | (VP <u>storage</u> , T_BLKSET * blkset, FLAG flags)         |         |
|        | VP<br>Pointer to th                          | storage<br>ne region that stores the data to be written     |         |
|        | T_BLKSET *<br>Pointer to th                  | blkset<br>be structure that indicates the write destination |         |
|        | FLAG<br>Flags                                | flags   |         |
| This f | unction writes data i                        | nto the memory on the target by block set. For details, see | Section |

This function writes data into the memory on the target by block set. For details, see *Section* 6.1.6.

This function and the *tif\_get\_bls* function are opposite. If the following operation is performed, it must be assured that the memory data remains unchanged (except for spaces with a real-time capability or dynamically changing contents).

Program source { //Writing the read data as it is if(get\_bls(buffer,blkset,0) == E\_OK) set\_bls(buffer,blkset,0); } Program source

## Supplementary explanation

If any of the specified block sets fails, the function ends with *E\_MACV*. In this instance, *tif\_set\_bls* does not assure or report the extent to which *blkset* is written.

The write access size is determined by the debugging tool.

Extension

The following operation can be executed as extended functions:

## Flags

## FLG\_NOCONSISTENCE (10000000<sub>H</sub>): Non consistency flag

When this flag is specified, the data that is got need not be consistent (e.g., the task is still in the wait state although there is no factor of the task's wait).

FLG\_NOSYSTEMSTOP (2000000<sub>H</sub>): An explicit system halt is not permitted. When this flag is specified, *tif\_brk\_tgt* must not be used within the function to halt the system. If this flag is not supported, the *E\_NOSPT* error occurs.

Extension

#### Keys TIF

|   | 05 <sub>H</sub>     |
|---|---------------------|
| .TIF_SET_BLS                                | 08 <sub>H</sub>     |
| .FLG_NOCONSISTENCE                          | 01 <sub>H</sub> [1] |
| Supports the <b>FLG_NOCONSISTENCE</b> flag. |                     |
| .FLG_NOSYSTEMSTOP                           | 02 <sub>H</sub> [1] |
| Supports the <b>FLG_NOSYSTEMSTOP</b> flag.  |                     |

## **Errors**

## E\_OK (0)

Normally ended.

## E\_NOSPT (-137)

An unsupported operation was executed.

#### **E\_NOMEM (-161)**

The request could not be executed due to insufficient host memory.

#### E\_FAIL (-227)

The operation failure was caused by some reason (although the operation could be continued).

#### E\_SYS (-133)

An irrecoverable (fatal) error occurred for some reason.

#### ET\_MACV (-26)

An invalid memory region on the target was accessed.

## E\_PAR (-145)

A parameter value was invalid.

## E\_CONSIST (-225)

Consistency was not assured (however, it is not handled as an error if *FLG\_NOCONSISTENCE* is set).

## 6.1.9 Set of change report

| tif_set_pol Set of | memory data change report                   | [E] 🗌 |
|--------------------|---|-------|
| ER_ID tif_set_pol  |   |       |
| (ID polid, DT_VP   | adr, DT_INT value, UINT length, FLAG flags) |       |
| ID                 | polid                                       |       |
| Polling ID         |   |       |
| DT_VP              | adr   |       |
| Memory addre       | ess where a change is detected              |       |
| DT_INT             | value                                       |       |
| Value to be co     | ompared                                     |       |
| UINT               | length                                      |       |
| Byte length of     | f a targeted memory block (1, 2, 4, or 8)   |       |
| FLAG               | flags                                       |       |
| Flags              |   |       |
| (Return value) ID  | polid                                       |       |
| Any value ide      | ntifying this polling setting               |       |
|                    |   |       |

This function sets a polling to be performed by a debugging tool. The debugging tool performs a polling to monitor data at a specific memory address. If there is any change in the data, the debugging tool uses a callback function to report it. However, this operation may not keep up with rapid data changes.

If **OPT\_CMPVALUE** is specified, the debugging tool compares **value** with the memory data. If they differ, the debugging tool calls the **tif\_rep\_pol**. If **OPT\_CMPVALUE** is not specified, the debugging tool saves the memory data at the time of **tif\_set\_pol** setting, and compares it with the current data. If they differ, the debugging tool calls the **tif\_rep\_pol** function.

## Supplementary explanation

Unlike an access break, *tif\_set\_pol* does not report unless the contents change.

A memory data update and a *tif\_rep\_pol* function call are not concurrent.

When the function is executed successfully in situations where the automatic number assignment flag *FLG\_AUTONUMBERING* is specified, the function returns a value of 1 or greater (ID value) that is assigned to a setup item. This is also true even when the automatic assignment flag is not specified.

## Flags

#### **OPT\_CMPVALUE (2)**

Sets a value to be compared.

### **FLG\_AUTONUMBERING (40000000<sub>H</sub>):** ID automatic assignment

Automatically assigns an ID. If a specified argument is same as the ID value, it is ignored by the function. When the function is successfully executed, it returns the automatically assigned ID.

## Keys

TIF

|   | 05 <sub>H</sub>     |
|---|---------------------|
| TIF_SET_POL                                 | 09 <sub>H</sub> [1] |
| Supports this function.                     |                     |
| .FLG_AUTONUMBERING                          | 04 <sub>H</sub> [1] |
| Supports the <b>FLG_AUTONUMBERING</b> flag. |                     |
| .OPT_CMPVALUE                               | 10 <sub>H</sub> [1] |
| Supports the <b>OPT_CMPVALUE</b> option.    |                     |

## Errors

E\_OK (0)

Normally ended.

#### E\_NOSPT (-137)

An unsupported operation was executed.

#### **E\_NOMEM (-161)**

The request could not be executed due to insufficient host memory.

#### E\_FAIL (-227)

The operation failure was caused by some reason (although the operation could be continued).

#### E\_SYS (-133)

An irrecoverable (fatal) error occurred for some reason.

#### ET\_MACV (-26)

An invalid memory region on the target was accessed.

#### E\_PAR (-145)

A parameter value was invalid.

#### E\_ID (-146)

The specified object ID was invalid.

#### E\_NOID (-162)

Count of IDs for automatic assignment was insufficient.

#### E\_OBJ (-169)

The targeted obuject on the target was inoperative

## 6.1.10 Delete of change report setting

| tif              | <b>_del_pol</b> De  | lete of change report setting                              | [E] 🗌         |
|------------------|---------------------|--|---------------|
| ER               | tif_del_p           | ol (ID polid, FLAG flags)                                  |               |
|                  | ID                  | polid  |               |
| ID to be deleted |                     | eleted   |               |
|                  | FLAG                | flags  |               |
|                  | Flags               |  |               |
| Thisf            | unation delates a a | hange report (polling) that is set by <b>tif set pol</b> W | han ID ALL (- |

This function deletes a change report (polling) that is set by *tif\_set\_pol*. When *ID\_ALL* (=-1) is specified, all the change reports are deleted.

## Supplementary explanation

This function can also be called from the report function *tif\_rep\_pol*.

## Keys

| TIF                     | 05 <sub>H</sub>     |
|-------------------------|---------------------|
| .TIF_DEL_POL            | 0A <sub>H</sub> [1] |
| Supports this function. |                     |

## Errors

E\_OK (0)

Normally ended.

## E\_NOSPT (-137)

An unsupported operation was executed.

## E\_NOMEM (-161)

The request could not be executed due to insufficient host memory.

## E\_FAIL (-227)

The operation failure was caused by some reason (although the operation could be continued).

## E\_SYS (-133)

An irrecoverable (fatal) error occurred for some reason.

## E\_ID (-146)

The specified object ID was invalid.

## E\_OBJ (-169)

The targeted object on the target was inoperative

## 6.1.11 Change report

| <i>tif_rep_pol</i> Report of memory data change |                                  |                                      | [E:callback] |
|---|----------------------------------|--------------------------------------|--------------|
| void  | tif_rep_pol                      | (ID polid, DT_INT value, FLAG flags) |              |
|   | ID                               | polid                                |              |
|   | Polling ID                       |                                      |              |
|   | DT_INT                           | value                                |              |
|   | Memory data value after a change |                                      |              |
|   | FLAG                             | flags                                |              |
|   | Flags                            |                                      |              |

When a debugging tool detects a memory data change with a polling process that is performed by *tif\_set\_pol*, this function reports the change.

## Keys

| TIF          | 05 <sub>H</sub> |
|--------------|-----------------|
| .TIF_REP_POL | 0B <sub>H</sub> |

## Errors

This function does not have a return value.

# 6.2 Register Operations

## 6.2.1 Read of register value

| <i>tif_get_reg</i> Read of register value |  |  | [R] |
|---|--|--|-----|
| ER  | tif_get_reg (VP <u>r_result</u> , BITMASK_8 * p_valid, FLAG flags) |  |     |
|   | VP<br>Pointer to   | r_result<br>the beginning of the region that stores a register value             |     |
|   |  | p_valid<br>validation flag about register table items<br>Targets entire context) |     |
|   | FLAG<br>Flags  | flags  |     |

This function gets the register value of the current target in accordance with the contents of the register set description table.

The variable **p\_result** is the pointer to the buffer for storing the register value that will be got by execution of this function. Before execution of this function, the debugging tool must create a region that is large enough to store the register value. The key code of getting information **RIF.RIF\_GET\_RDT.REGISTER.SIZE** should be used for the size of the buffer. The buffer size can also be calculated from the register table got by the function **rif\_get\_rdt**. In such a case, a region large enough to store all the registers indicated by the register table must be furnished.

 $p\_valid$  specifies whether the registers should be enabled or disabled. When it is given as a function argument, disabled registers will not be got. Furthermore, this function stores the got results of targeted registers in  $p\_valid$ . When all the targeted registers are got normally, this function returns  $ET\_SYS$  or other errors depending on the situation. The information stored in regions related to the registers which could not be got is implement-dependent. Even if the enabled/disabled information is given in excess of the number of registers ( $T\_GRDT::regcnt$ ), excessive registers will not be got.

If **NULL** is specified for **p\_valid**, all registers are targeted for getting so the result details will not be stored.

#### Extension

The following operation can be executed as extended function:

## Flags

## FLG\_NOCONSISTENCE (10000000<sub>H</sub>): Nonconsistency flag

When this flag is specified, the data that is get need not be consistent (e.g., the task is still in the wait state although there is no factor of the task's wait).

## FLG\_NOSYSTEMSTOP (20000000<sub>H</sub>): An explicit system halt is not permitted.

When this flag is specified, the *tif\_brk\_tgt* must not be used in the function to the function to halt the system. If this flag is not supported, the *E\_NOSPT* error occurs.

Extension

## Supplementary explanation

The read register value is stored in accordance with the endian of the target.

If a non-existent register is selected as the read operation target, the function returns the  $E_{PAR}$  error.

## Keys

| TIF                                     | 05 <sub>H</sub>     |
|---|---------------------|
| .TIF_GET_REG                            | 0C <sub>H</sub>     |
| .FLG_NOCONSISTENCE                      | 01 <sub>H</sub> [1] |
| Supports the <b>FLG_NOCONSISTENCE</b>   | flag.               |
| .FLG_NOSYSTEMSTOP                       | 02 <sub>H</sub> [1] |
| Supports the <b>FLG_NOSYSTEMSTOP</b> fl | ag.                 |

## Errors

E\_OK (0)

Normally ended.

#### E\_NOSPT (-137)

An unsupported operation was executed.

#### **E\_NOMEM (-161)**

The request could not be executed due to insufficient host memory.

#### E\_FAIL (-227)

The operation failure was caused by some reason (although the operation could be continued).

#### E\_SYS (-133)

An irrecoverable (fatal) error occurred for some reason.

#### E\_CONSIST (-225)

Consistency was not assured. (however, it is not handled as error if *FLG\_NOCONSISTENCE* is set).

#### E\_PAR (-145)

A parameter value was invalid.

#### ET\_MACV (-26)

An invalid memory region on the target was accessed.

| tif_    | _set_reg W  | rite of register value                     | [R] 🗌 |
|---------|---|--|-------|
| ER      | tif_set_reg (VP <u>storage</u> , BITMASK_8 * p_valid, FLAG flags) |  |       |
|         | VP  | storage                                    |       |
|         | Pointer re  | taining the value to be written            |       |
|         | BITMASK_8 *   | p_valid                                    |       |
|         | Pointer to  | validation flag about register table items |       |
|         | (NULL: 7  | Targets entire context)                    |       |
|         | FLAG  | flags                                      |       |
|         | Flags   |  |       |
| This fu | unction changes th  | e value of a register on the target.       |       |

## Supplementary explanation

The value to be written in a register must be stored in the endian of the target.

If a nonexisting register is specified as the write destination, the function returns the  $E_PAR$  error.

## Keys

| TIF          | 05 <sub>H</sub> |
|--------------|-----------------|
| .TIF_SET_REG | 0D <sub>H</sub> |

## **Errors**

E\_OK (0)

Normally ended.

## E\_NOSPT (-137)

An unsupported operation was executed.

## **E\_NOMEM (-161)**

The request could not be executed due to insufficient host memory.

## E\_FAIL (-227)

The operation failure was caused by some reason (although the operation could be continued).

## E\_SYS (-133)

An irrecoverable (fatal) error occurred for some reason.

## E\_CONSIST (-225)

Consistency was not assured (however, it is not handled as an error if *FLG\_NOCONSISTENCE* is set).

## E\_PAR (-145)

A parameter value was invalid.

## **ET\_MACV (-26)**

An invalid memory region on the target was accessed.

## 6.3 Target Operations

## 6.3.1 Start of target execution

| tif_ | _ <b>sta_tgt</b> Sta | rt of target execution        | [R] |
|------|----------------------|-------------------------------|-----|
| ER   | tif_sta_tg           | t (DT_VP staaddr, FLAG flags) |     |
|      | DT_VP                | staaddr                       |     |
|      | Starting address     |                               |     |
|      | FLAG                 | flags                         |     |
|      | Flags                |                               |     |

This function executes the target from a specified address. It starts to execute target from a specified address while retaining the current register values and target system status.

The write access size is determined by the debugging tool.

Extension

#### Flag

**OPT\_RESTART (1)** 

Restarts target (ignores argument *staadr*).

Extension

## Supplementary explanation

This function can be executed only when the target is stopped or temporarily broken. If the function cannot be executed in such a state, it returns the *E\_EXCLUSIVE* error.

#### Keys

TIF

.TIF\_STA\_TGT .OPT\_RESTART 05<sub>H</sub> 0E<sub>H</sub> 10<sub>H</sub> [B]

**OPT\_RESTART** is available.

#### Errors

E\_OK (0)

Normally ended.

#### E\_NOSPT (-137)

An unsupported operation was executed.

#### **E\_NOMEM (-161)**

The request could not be executed due to insufficient host memory.

## E\_FAIL (-227)

The operation failure was caused by some reason (although the operation could be continued).

## E\_SYS (-133)

An irrecoverable (fatal) error occurred for some reason.

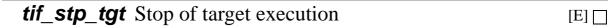
## E\_PAR (-145)

A parameter value was invalid.

## E\_EXCLUSIVE (-226)

Another request has already been issued. The function could not receive a new request until execution of the previous request ends.

## 6.3.2 Stop of target execution



ER tif\_stp\_tgt (FLAG flags) FLAG flags

Flags

This function stops the target when it is issued.

## Supplementary explanation

When this function executes target switches to a stop state even when it has been stopped or broken. Target execution resumption from the stop state depends on an implement definition.

## Keys

TIF

.TIF\_STP\_TGT

Supports this function.

## Errors

E\_OK (0)

Normally ended.

E\_NOSPT (-137)

An unsupported operation was executed.

## E\_NOMEM (-161)

The request could not be executed due to insufficient host memory.

## E\_FAIL (-227)

The operation failure was caused by some reason (although the operation could be continued).

## E\_SYS (-133)

An irrecoverable (fatal) error occurred for some reason.

05<sub>H</sub>

0F<sub>H</sub>[1]

## 6.3.3 Break of target execution

| tif    | _brk_tgt          | Break of target execution   | [E] 🗌 |
|--------|-------------------|---|-------|
| ER     | tif_brk           | _tgt (FLAG flags)   |       |
|        | FLAG              | flags   |       |
|        | Flags             |   |       |
| This f | unction stops the | he target in such a manner that its execution can be resumed later. |       |

## Keys

| TIF |       |     |     |
|-----|-------|-----|-----|
|     | .TIF_ | BRK | TGT |

Supports this function.

# 10<sub>H</sub> [1]

05<sub>H</sub>

## Supplementary explanation

If this function is executed while the target is stopped, the  $E\_EXCLUSIVE$  error occurs. ( $E\_OK$  occurs in a break state.)

## **Errors**

E\_OK (0)

Normally ended.

E\_NOSPT (-137)

An unsupported operation was executed.

#### **E\_NOMEM (-161)**

The request could not be executed due to insufficient host memory.

## E\_FAIL (-227)

The operation failure was caused by some reason (although the operation could be continued).

## E\_SYS (-133)

An irrecoverable (fatal) error occurred for some reason.

#### E\_EXCLUSIVE (-226)

Another request has already been issued. The function could not receive a request until the execution of previous request ends.

## 6.3.4 Resumption of target execution

| tif_cnt_tgt Res | sumption of target execution | [R] |
|-----------------|------------------------------|-----|
|                 |                              |     |

ER tif\_cnt\_tgt (FLAG flags)

FLAG Flags

This function resumes a target execution in break state.

flags

## Supplementary explanation

If this function is executed when the target is not in a break state, the  $E\_EXCLUSIVE$  error occurs.

#### Keys TIF

|              | 05 <sub>H</sub> |
|--------------|-----------------|
| .TIF_CNT_TGT | 11 <sub>H</sub> |

## **Errors**

E\_OK (0)

Normally ended.

### E\_NOSPT (-137)

An unsupported operation was executed.

## E\_NOMEM (-161)

The request could not be executed due to insufficient host memory.

## E\_FAIL (-227)

The operation failure was caused by some reason (although the operation could be continued).

## E\_SYS (-133)

An irrecoverable (fatal) error occurred for some reason.

## E\_EXCLUSIVE (-226)

Another request has already been issued. The function could not receive a new request until execution of the previous request ends.

# 6.4 Hardware Break Operations

## 6.4.1 Set of break point

| tif_set_brk Set of            | f break point   | [R]      |
|-------------------------------|---|----------|
| ER_ID tif_set_brk (           | (ID brkid, T_TSBRK * pk_tsbrk, FLAG flags)                    |          |
| ID                            | brkid   |          |
| Break poin                    | nt ID   |          |
| T_TSBRK *                     | pk_tsbrk  |          |
| Pointer to                    | the structure having break point information                  |          |
| FLAG                          | flags   |          |
| Flags                         |   |          |
| (Return value) ID             | brkid   |          |
| Assigned                      | break point ID  |          |
| This function not only sets a | break point on the target but also sets a callback routine fo | r such a |

The contents of *T***\_***TSBRK* are given below:

```
typedef struct t_tsbrk
```

| ι |               |                                   |
|---|---------------|-----------------------------------|
|   | UINT brktype  | : Break type                      |
|   | DT_VP brkadr  | : Address at which a break is set |
|   | VP_INT brkprm | : Callback routine report flag    |
| } | T_TSBRK;      |                                   |

The meaning and the value that the *brktype* parameter can be set are shown below:

```
• BRK_EXECUTE (1)
Execution break
```

## Supplementary explanation

When the function is executed successfully in situations where the automatic number assignment flag *FLG\_AUTONUMBERING* is specified, the function returns the value of 1 or greater (ID value), which is assigned to a setup item. This is also true even when the automatic assignment flag is not specified.

## Flag

break.

## FLG\_NOREPORT (80000000<sub>H</sub>): Report function invalidation

The paired callback function will not be called.

Extension

The following operation can be executed as extended functions:

For the *brktype* parameter, the following value can also be set:

• BRK\_ACCESS (2) Access break

When an access break is specified, at least one of the following access specifiers must be set. However, two or more can be specified simultaneously.

#### • ACS\_READ (0x100)

Invokes break when read performed at target address

• ACS\_WRITE (0x200) Invokes break when write performed at target address

#### • AS\_MODIFY (0x400)

Invokes break when modification made at target address

When the employed debugging tool supports a conditional break function recommended by the ITRON Debugging Interface Specification, setting **OPT\_CNDBRK** to the **flags** parameter enables to use the following **T\_TSBRK\_CND** instead of **T\_TSBRK**. For use of **T\_TSBRK\_CND**, the RIM must cast a **T\_TSBRK\_CND** type variable into the **T\_TSBRK** type and pass it to **tif\_set\_brk**.

#### typedef struct t\_tsbrk\_cnd

{

| UINT brktype   | : Break type  |
|----------------|---|
| DT_VP brkadr   | : Address at which a break is set   |
| VP_INT brkprm  | : Callback routine report flag  |
| DT_VP cndadr   | : Address to be set for a conditional break                               |
| VP_INT cndval  | : Value to be set for a conditional break                                 |
| UINT cndvallen | : Byte lenght (1, 2, or 4) of the value to be set for a conditional break |

} **T\_TSBRK\_CND**;

When this structure and **OPT\_CNDBRK** are used, a conditional expression (\*cndadr == cnd-val) is added to regular break conditions. A break is regarded as a provisional break hit only when these two conditions are satisfied, and **tif\_rep\_brk** is called as needed.

## Flags

#### **OPT\_CNDBREAK (4)**

Uses a conditional break mechanism of the debugging tool.

#### FLG\_AUTONUMBERING (40000000<sub>H</sub>): ID automatic assignment

Automatically assigns an ID. If the ID value is specified as an argument, it is ignored by the function. When the function is successfully executed, it returns the automatically assigned ID.

#### Extension

#### Keys TIF

| F |  | 05 <sub>H</sub>     |
|---|--|---------------------|
|   | .TIF_SET_BRK                               | 13 <sub>H</sub>     |
|   | .FLG_AUTONUMBERING                         | 04 <sub>H</sub> [1] |
|   | Supports the <i>FLG_AUTONUMBERING</i> flag |                     |
|   | .OPT_CNDBREAK                              | 10 <sub>H</sub> [1] |
|   | Supports the <b>OPT_CNDBREAK</b> option.   |                     |
|   | .BRK_ACCESS                                | 11 <sub>H</sub> [1] |
|   |  |                     |

An access break is available.

## **Errors**

E\_NOSPT (-137)

An unsupported operation was executed.

#### **E\_NOMEM (-161)**

The request could not be executed due to insufficient host memory.

#### E\_FAIL (-227)

The operation failure was caused by some reason (although the operation could be continued).

## E\_SYS (-133)

An irrecoverable (fatal) error occurred for some reason.

#### E\_NOID (-162)

Count of ID for automatic assignment was insufficient .

## E\_OBJ (-169)

The targeted object on the target was inoperative.

#### ET\_ID (-18)

The specified kernel object IDs was invalid.

#### E\_PAR (-145)

A parameter value was invalid.

## ET\_MACV (-26)

An invalid memory region on the target was accessed.

### 6.4.2 Delete of break point

| tit    | f_del_brk                            | Delete of break point                                  | [R] 🗌 |
|--------|--------------------------------------|--|-------|
| ER     | tif_de                               | el_brk (ID brkid, FLAG flags)                          |       |
|        | ID                                   | brkid  |       |
|        | B                                    | reak point ID  |       |
|        | FLAG                                 | flags  |       |
|        | Fl                                   | ags  |       |
| This f | function delete                      | es a break point that corresponds to a specified ID.   |       |
| The fo | ollowing speci                       | al parameter can be set to specify the ID for deletion | n.    |
|        | • <b>ID_ALL</b> (-1<br>Deletes all b | ·  |       |

### Keys

TIF

| TIF DEL BRK |  |  |
|-------------|--|--|

### **Errors**

#### E\_OK (0)

Normally ended.

#### E\_NOSPT (-137)

An unsupported operation was executed.

#### **E\_NOMEM (-161)**

The request could not be executed due to insufficient host memory.

#### E\_FAIL (-227)

The operation failure was caused by some reason (although the operation could be continued).

05<sub>H</sub> 14<sub>H</sub>

#### E\_SYS (-133)

An irrecoverable (fatal) error occurred for some reason.

#### E\_ID (-146)

The specified object ID was invalid.

#### E\_OBJ (-169)

The targeted object in the target was inoperative.

### 6.4.3 Break report

| <i>tif_rep_brk</i> Break report |                  | [R:callback]                 |  |
|---------------------------------|------------------|------------------------------|--|
| ER                              | tif_rep_         | _brk (ID brkid, VP_IN        | Г param)   |
|                                 | ID               | brkid                        |  |
| Break point ID                  |                  |                              |  |
|                                 | VP_INT           | param                        |  |
|                                 | Rep              | ort parameter (see Section   | 5.4.1)   |
| This f                          | function reports | that the target is stopped a | a break point specified by <b>tif rep brk</b> In |

This function reports that the target is stopped at a break point specified by *tif\_rep\_brk*. In this callback function, the RIM checks whether the conditions for this break are satisfied and determines whether or not to break the system. When this function concludes that the conditions are satisfied, the debugging tool performs a specified operation and escapes the function. And then, it continues a target stop process. If the function does not conclude that the conditions are satisfied, it cancels a target stop process and resumes target execution.

A series of break operations is show below:

- 1. A break setting request is delivered by *tif\_set\_brk* to the RIM.
- 2. The RIM uses *tif\_set\_brk* to set a break point at a location that satisfies the request.
- 3. When the debugging tool reaches the break point, it checks whether it has been set by *tif\_set\_brk*.
- 4. If so, the debugging tool executes *tif\_rep\_brk* using the break ID and report flag as arguments.
- 5. The callback function check whether the currently stopped conditions satisfiey the requested break setting on the basis of the report parameter, break ID, and *tif\_set\_brk* argument (when the request is satisfied, proceed to the step 6. If not, proceed to the step 6').
- 6. When the request is satisfied, *tif\_rep\_brk* calls *rif\_rep\_brk*.
- 7. After a necessary process is performed by *rif\_rep\_brk*, *tif\_rep\_brk* returns *E\_TRUE*.
- 8. The debugging tool reports the user that the target is broken (the target is in a break state in the steps 3 or later operation).
- 6'. If the request is not satisfied, *E\_FALSE* is returned.
- 7'. The debugging tool resumes the target operation.

### Supplementary explanation

When this function returns  $E_TRUE$ , the debugging tool continues a break operation. On the other hand, when this function returns  $E_FALSE$ , the debugging tool suspends a break operation to stop the election of target. However, if  $BRK_REPORT$  is specified as a stop state operation for the target break point, the break operation does not continue even if this function returns  $E_TRUE$ .

While this function is making a decision, target execution is in a break state. However, this does not hold true when **BRK\_REPORT** is specified as the stop state operation for the target break point.

#### Keys TIF

|                               | 05 <sub>H</sub>     |
|-------------------------------|---------------------|
| .TIF_REP_BRK                  | 12 <sub>H</sub>     |
| Supports this function.       |                     |
| .FLG_AUTONUMBERING            | 04 <sub>H</sub> [1] |
| Supports the FLG_AUTONUMBERIN | <b>VG</b> flag.     |

### Errors

#### E\_TRUE (0)

Decision routine return parameter (**TRUE**) Concludes that a break hit has occurred, and continues a break process.

#### **E\_FALSE (-229)**

Decision routine return parameter (**FALSE**) Concludes that the conditions are false, and continues target execution.

#### E\_NOSPT (-137)

An unsupported operation was executed.

#### **E\_NOMEM (-161)**

The request could not be executed due to insufficient host memory.

#### E\_FAIL (-227)

The operation failure was caused by some reason (although the operation could be continued).

#### E\_SYS (-133)

An irrecoverable (fatal) error occurred for some reason.

# 6.5 Symbol Table Operations

### 6.5.1 Reference of symbol table value

| <i>tif_ref_sym</i> Reference of symbol table value |        |   | [R] |
|--|--------|---|-----|
| ER   | tif_   | _ref_sym (INT * <u>p_value</u> , char * strsym , FLAG flags)    |     |
|  | INT *  | p_value   |     |
|  |        | Pointer to the region that stores a value indicated by a symbol |     |
|  | char * | strsym  |     |
|  |        | Symbol name (NULL-terminated string)                            |     |
|  | FLAG   | flags   |     |
|  |        | Flags   |     |

This function gets a value of the symbol table that is specified by *strsym*.

### Supplementary explanation

Only a symbol value (address) can be got by *tif\_ref\_sym*. An equation cannot be evaluated in principle. More specifically, arithmetic operation, logic operation, array (*dummy[n]*), indirect operator (*\*dummy*), address operator (*&dummy*), and member selection equation (*a.b, c->d*) cannot be used.

### Keys

TIF

|              | 05 <sub>H</sub> |
|--------------|-----------------|
| .TIF_REF_SYM | 15 <sub>H</sub> |

### Errors

E\_OK (0)

Normally ended.

#### E\_NOSPT (-137)

An unsupported operation was executed.

#### E\_NOMEM (-161)

The request could not be executed due to insufficient host memory.

#### E\_FAIL (-227)

The operation failure was caused by some reason (although the operation could be continued).

#### E\_SYS (-133)

An irrecoverable (fatal) error occurred for some reason.

#### E\_OBJ (-169)

The targeted object on the target was inoperative.

#### E\_PAR (-145)

### 6.5.2 Reference of symbol in symbol table

| ti | if_rrf_sy        | m Reference of symbol in symbol table   | [E] 🗌 |
|----|------------------|---|-------|
| ER | tif_             | _rrf_sym  |       |
|    | (char * <u>p</u> | <u>sym</u> , UINT maxlen , INT value , FLAG flags)                            |       |
|    | char *           | p_sym<br>Stores the corresponding symbol                                      |       |
|    | UINT             | maxlen<br>Maximum size (termination code excluded) of a symbol storage region | 1     |
|    | INT              | value<br>The key value for reverse search                                     |       |
|    | FLAG             | flags<br>Flags  |       |

This function searches for a symbol that is closest to the key.

For a symbol search, the following flags can be exclusively used:

#### **OPT\_SEARCH\_COMPLETELY (0)**

Searches for only a symbol that perfectly matches the search key (default).

#### **OPT\_SEARCH\_FORWARD (1)**

Search forward (in increasing address direction) for symbol closest to specified value.

#### **OPT\_SEARCH\_BACKWARD (2)**

Search forward (in decreasing address direction) for symbol closest to specified value.

### Supplementary explanation

When **OPT\_SEARCH\_FORWARD** or **OPT\_SEARCH\_BACKWARD** is specified, the search ends when the start or end of the address space is reached. **OPT\_SEARCH\_FORWARD** and **OPT\_SEARCH\_BACKWARD** are provided to get the name of the service call that is currently being executed by the RIM. The operation to be performed when more than one symbol is assigned to the searched value is implementation-dependent. However, for the above reason, a function name, etc., should be prefered in a code region, and a global variable name, etc., should be prefered in a data region.

**maxlen** indicates the size of a symbol name storage buffer. **maxlen** indicates the prevailing length when a terminating character is included. Therefore, when **maxlen** is 1, the character string is void so that  $E_OK$  is returned. When **maxlen** is 0, the  $E_PAR$  error occurs.

#### Keys TIF

|                             | 05 <sub>H</sub>      |
|-----------------------------|----------------------|
| .TIF_RRF_SYM                | 16 <sub>H</sub> [1]  |
| Supports this function.     |                      |
| .OPT_SEARCH_FORWARD         | 10 <sub>H</sub> [1]  |
| The OPT_SEARCH_FORWARD opti | on is available.     |
| .OPT_SEARCH_BACKWARD        | 11 <sub>H</sub> [1]  |
| The OPT_SEARCH_BACKWARD or  | tion is available.   |
| .OPT_SEARCH_COMPLETELY      | 12 <sub>H</sub> [1]  |
| The OPT_SEARCH_COMPLETELY   | option is available. |

### Errors

#### E\_OK (0)

Normally ended.

#### E\_NOSPT (-137)

An unsupported operation was executed.

#### **E\_NOMEM (-161)**

The request could not be executed due to insufficient host memory.

#### E\_FAIL (-227)

The operation failure was caused by some reason (although the operation could be continued).

#### E\_SYS (-133)

An irrecoverable (fatal) error occurred for some reason.

### E\_OBJ (-169)

The targeted object on the target was inoperative.

#### E\_PAR (-145)

# 6.6 Function Execution

### 6.6.1 Function call

| tif_cal_fnc Fur                                       | nction call [E]   |
|---|---|
| ER tif_cal_fnd  | c (T_TCFNC * pk_tcfnc, FLAG flags)  |
| T TCFNC *   | pk_tcfnc  |
| —   | to the structure that stores the service call information to be issued  |
|   |   |
| FLAG  | flags   |
| Flags   |   |
|   | agging tool's function to call a function. Function execution basically cking mode. Upon completion of function execution, the callback s called. |
| The contents of the " <b>7_7</b><br>typedef struct t_ | <b>CFNC</b> " structure are show below:<br>_tcfnc_prmary  |
| UINT prmsz  | : Parameter size (in bytes)   |
| VP prmptr   | : Pointer to the parameter storage region   |
| } T_TCFNC_PRN   | 1 0 0   |
| typedef struct t_                                     | _tcfnc  |
| {<br>DT_VP fncadr                                     | : Function address  |
| DT_VP stkadr  |   |
| UINT retsz  | : Size (in bytes) of the result storage region  |
| VP retptr   | : Pointer to the region that stores execution results   |
| UINT resultsz   | : Count of parameter  |
| T_TCFNC_PRM   | ±   |
| _   | : Parameter   |
| } T_TCFNC;  |   |

To store the function return value, the RIM creates a buffer and stores the pointer to the buffer region in  $T\_TCFNC::resultptr$  and the buffer region size in  $T\_TCFNC::resultsz$ . After function execution, *tif\_cal\_fnc* stores the function return value in the buffer. If the debugging tool concludes that the size is inadequate for return value storage, an error occurs before issuing. Whether the debugging tool conducts a return value type check or not is implementation-dependent.

When the debugging tool passes parameters, it expands the parameters so that  $T\_TCFNC::param[0]$  is the leftmost parameter of the function to be executed. The debugging tool may sometimes place the parameters in the target stack area as they are. Therefore, if the size setting is smaller than the size required by the function to be executed, two parameters may be combined.

If the ITRON Debugging Interface Specification cannot be implemented in non-blocking mode, the get information key code item "*TIF.TIF\_CAL\_FNC.NON-BLOCKING*" must be set to *FALSE (=0)*. If, in this instance, this function is executed without specifying *OPT\_BLOCKING*, it returns *E\_NOSPT*. Even when this function is executed in a non-blocking mode, the callback function *tif\_rep\_fnc* is called.

### Supplementary explanation

When *tif\_cal\_fnc* is executed in blocking mode, this function does not return control until the called function terminates in the strict sense. In the strict sense, the called function terminates when the stack frame at function termination is equivalent to the stack frame when a function is called by *tif\_cal\_fnc*. More specifically, if dispatching occurs within the called function and control is passed to another task, this function does not conclude that the function is terminated. In some cases, this function does not return control until the associated function is exited, irrespective of the context status. This also holds true for the end report *tif\_rep\_fnc* for *tif\_cal\_fnc*.

### Flags

#### FLG\_NOREPORT (80000000<sub>H</sub>): Report function invalidation

The paired callback function will not be called.

#### **OPT\_BLOCKING (1)**

Performs execution in blocking mode.

### Keys

| TIF |   | 05 <sub>H</sub>     |
|-----|---|---------------------|
|     | .TIF_CAL_FNC                                | 17 <sub>H</sub> [1] |
|     | Supports this function.                     |                     |
|     | .FLG_NOREPORT                               | 03 <sub>H</sub> [1] |
|     | Supports the <b>FLG_AUTONUMBERING</b> flag  | g.                  |
|     | .OPT_BLOCKING                               | 11 <sub>H</sub> [1] |
|     | Supports the <b>OPT_NON-BLOCKING</b> option | 1.                  |
|     | .NON-BLOCKING                               | 12 <sub>H</sub> [1] |
|     | Supports a non-blocking function call       |                     |

Supports a non-blocking function call.

### **Errors**

E\_OK (0)

Normally ended.

#### E\_NOSPT (-137)

An unsupported operation was executed.

#### **E\_NOMEM (-161)**

The request could not be executed due to insufficient host memory.

#### E\_FAIL (-227)

The operation failure was caused by some reason (although operation could be continued).

### E\_SYS (-133)

An irrecoverable (fatal) error occurred for some reason.

### E\_EXCLUSIVE (-226)

Another request has already been issued. The function could not receive a function execution request until the execution of the previous request ends.

### E\_PAR (-145)

A parameter value was invalid.

#### ET\_MACV (-26)

An invalid memory region on the target was accessed.

#### ET\_NOMEM (-33)

The request could not be executed due to insufficient memory on the target.

### 6.6.2 Report of function execution end

| tif_ | _rep_fnc ] | Report of function execution end | [E:callback] |
|------|------------|----------------------------------|--------------|
| void | tif_rep_   | _fnc (FLAG flags)                |              |
|      | FLAG       | flags                            |              |
|      | Flag       | 8                                |              |

This function reports the end of a function that was issued by *tif\_cal\_fnc* in a non-blocking mode. The return value is to be stored in the region specified by *tif\_cal\_fnc*.

### Keys

TIF

.TIF\_REP\_FNC

Supports this function.

05<sub>H</sub> 18<sub>H</sub> [1]

### Error

This function does not have a return value.

# 6.7 Trace Log Operations

### 6.7.1 Set of trace log

| tif_set_log Set               | of trace log   | [E] |
|-------------------------------|--|-----|
| ER_ID tif_set_log             | (ID logid, T_TSLOG * pk_tslog, FLAG flags)   |     |
| ID<br>ID assign               | logid<br>ed to selected log information  |     |
| T_TSLOG *                     | pk_tslog<br>the structure that stores trace log setting information  |     |
| FLAG<br>Flags                 | flags  |     |
| (Return value) ID<br>Assigned | logid<br>log ID (independent of <i>rif_set_log</i> )   |     |
| This function performs trac   | e log setting.   |     |
|                               | <ul> <li>Starting address</li> <li>Ending address (NULL if the range is not specified)</li> <li>Read start position (NULL: event occurrence position)</li> </ul> |     |

The following values can be set for *T\_TSLOG::logtype*:

The following values can be used exclusively:

- LOG\_INSTRUCTION (0) Instruction (default)
- *LOG\_DATA (1)* Data

When *LOG\_DATA* is specified for *logtype*, at least one of the following operation options must be specified. However, two or more can be specified simultaneously.

- ACS\_READ (0x100) Read
- ACS\_WRITE (0x200) Write
- ACS\_MODIFY (0x400) Modification (Read Modify Write)

When the buffer for getting log is full, the following options can be selected exclusively as the performed operation.

### LOG\_BUFFUL\_STOP (0)

Stops getting a trace when the buffer becomes full (default).

### LOG\_BUFFUL\_CALLBACK (2)

Executes callback function when the buffer becomes full.

### LOG\_BUFFUL\_ FORCEEXEC (1)

Continues with getting log by discarding oldest data when the buffer becomes full.

The above options are valid for a log that is set by the execution of this function.

Let us assume that three different logs are activated. The first log (ID: 1) is the one for which no option is set. For the second log (ID: 2), **OPT\_BUFFUL\_CALLBACK** is set. For the third log (ID: 3), **FLG\_NOREPORT** is set. When the buffer later becomes full due to target program execution and the debugging tool concludes that the currently got log event cannot be stored, a forced termination is issued to the logs having ID 1 and ID 3 for which **OPT\_BUFFUL\_STOP** is set by default, and **tif\_rep\_log** receives an ID1 end event (**EV\_STOP**). The debugging tool does not report to the ID 3 because **FLG\_NOREPORT** is set for it. Since **OPT\_BUFFUL\_CALLBACK** is set for the ID 2, **tif\_rep\_log** is called by **EV\_REPORT**. If, in this instance, a buffer read or other appropriate process is not performed in **tif\_rep\_log** and the buffer becomes full again, **EV\_BUFFER\_FULL** calls **tif\_rep\_log** for all existing logs.

### Supplementary explanation

The *T\_TSLOG::staadr* and *T\_TSLOG::endadr* variables define the memory region to be targeted for log event generation. This region is a closed section [*staadr, endadr*], and the address *endadr* is targeted. If *staadr > endadr*, the *E\_PAR* error occurs.

The variable  $T_TSLOG::endadr$  defines the memory region to be targeted for event generation. The variable  $T_TSLOG::valsz$  defines the length of memory to be read at the time of event generation. If  $T_TSLOG::valsz$  is set to 0, only events will be stored.

The variable  $T\_TSLOG::valptr$  specifies the address where a read operation begins when an event occurs. When a log event occurs in a closed section **[staadr, endadr]** in situations where a specific address is set,  $T\_TSLOG::valsz$  bytes are read beginning with  $T\_TSLOG::valptr$  and recorded. On the other hand, if  $T\_TSLOG::valptr$  is set to **NULL**, the address where an event is generated becomes the start point. If, in this situation, an event is generated, to access a certain address (**evtadr**) in a closed section [**staadr, endadr**], **length** bytes data is read from **evtadr** and stored.

When the function is executed successfully in situations where the automatic number assignment flag *FLG\_AUTONUMBERING* is specified, the function returns the value of 1 or more (ID value), which is assigned to a setup item. This is also true even when the automatic assignment flag is not specified.

#### Flags

#### **FLG\_NOREPORT (80000000)**: Report function invalidation

The paired callback function will not be called.

#### **FLG\_AUTONUMBERING (40000000<sub>H</sub>):** ID automatic assignment

Automatically assigns an ID. If an argument is used to specify the ID, it is ignored by the function. When the function is successfully executed, it returns the automatically assigned ID.

#### **OPT\_BUFFUL\_STOP (0)**

When the buffer becomes full, this flag stops getting trace operation (default)

#### **OPT\_BUFFUL\_FORCEEXEC (1)**

When the buffer becomes full, this flag discards the oldest data and continues to get logs.

#### **OPT\_BUFFUL\_CALLBACK (2)**

When the buffer becomes full, this flag executes tif\_rep\_log.

#### Keys TIF

|  | 05 <sub>H</sub>     |
|--|---------------------|
| .TIF_SET_LOG                                   | 19 <sub>H</sub> [1] |
| Supports this function.                        |                     |
| .FLG_NOREPORT                                  | 03 <sub>H</sub> [1] |
| The " <b>FLG_NOREPORT</b> ' flag is available. |                     |
| .FLG_AUTONUMBERING                             | 04 <sub>H</sub> [1] |
| Supports the <b>FLG_AUTONUMBERING</b> flag     | g.                  |
| .OPT_BUFFUL_FORCEEXEC                          | 11 <sub>H</sub> [1] |
| The <b>OPT_BUFFUL_FORCEEXEC</b> option         | is available        |
| .OPT_BUFFUL_CALLBACK                           | 12 <sub>H</sub> [1] |
| The <b>OPT_BUFFUL_CALLBACK</b> option is       | available.          |
| .LOG_INSTRUCTION                               | 13 <sub>H</sub> [1] |
| The log type <b>LOG_INSTRUCTION</b> is availa  | ıble.               |
| .LOG_DATA                                      | 14 <sub>H</sub> [1] |
| The log type <b>LOG_DATA</b> is available.     |                     |
| .LOG_READ                                      | 15 <sub>H</sub> [1] |
| <b>LOG_READ</b> is available.                  |                     |
| .LOG_WRITE                                     | 16 <sub>H</sub> [1] |
| <b>LOG_WRITE</b> is available.                 |                     |
| .LOG_MODIFY                                    | 17 <sub>H</sub> [1] |
| LOG_MODIFY is available.                       |                     |

#### Errors

#### E\_NOSPT (-137)

An unsupported operation was executed.

#### E\_NOMEM (-161)

The request could not be executed due to insufficient host memory.

#### E\_FAIL (-227)

The operation failure was caused by some reason (although the operation could be continued).

#### E\_SYS (-133)

An irrecoverable (fatal) error occurred for some reason.

#### E\_ID (-146)

The specified object ID was invalid.

#### E\_NOID (-162)

Count of IDs for automatic assignment was insufficient.

#### E\_OBJ (-169)

The targeted object on the target was inoperative.

#### ET\_MACV (-26)

An invalid memory region on the target was accessed.

#### E\_PAR (-145)

### 6.7.2 Delete of trace log setting

| tif | _del_l                    | og Delete of trace log setting [E]  |             |
|-----|---------------------------|---|-------------|
| ER  | tif_                      | _del_log (ID logid, FLAG flags)   |             |
|     | ID                        | logid<br>ID of the log to be deleted  |             |
|     | FLAG                      | flags<br>Flags  |             |
|     | unction de<br>ned earlier | eletes logs that are set by <i>tif_set_log</i> completely or partially. <i>tif_set_log</i> r. | <b>y</b> is |

### Supplementary explanation

When **logid** is set to **ID\_ALL(=1)**, all the logs will be targeted. Note that this **logid** is given by **tif\_set\_log**. It is independent of the ID of lag that is used for **rif\_set\_log**.

### Keys

| TIF          | 05 <sub>H</sub>     |
|--------------|---------------------|
| .TIF_DEL_LOG | 1A <sub>H</sub> [1] |
|              |                     |

Supports this function.

### **Errors**

E\_OK (0)

Normally ended.

#### E\_NOSPT (-137)

An unsupported operation was executed.

#### **E\_NOMEM (-161)**

The request could not be executed due to insufficient host memory.

#### E\_FAIL (-227)

The operation failure was caused by some reason (although the operation could be continued).

#### E\_SYS (-133)

An irrecoverable (fatal) error occurred for some reason.

#### E\_ID (-146)

The specified object ID was invalid.

#### E\_OBJ (-169)

The targeted object on the target was inoperative.

#### E\_EXCLUSIVE (-226)

Another request has already been issued. The function could not receive a new request until the execution of the previous request ends.

| tif  | <b>Sta_log</b> Start of trace log [E]   |  |
|--|---|--|
| ER   | tif_sta_log (ID logid, FLAG flags)  |  |
|  | ID logid  |  |
|  | ID of the log to be activated   |  |
|  | FLAG flags<br>Flags   |  |
| This function starts to get a trace log in accordance with the data set by <i>tif_set_log</i> . When <i>logid</i> is set to <i>ID_ALL(=1)</i> , this function validates all the log settings defined by <i>tif_set_log</i> . |   |  |
| Even<br>alread<br>by a si  | <b>plementary explanation</b><br>when this function is executed for a second time with respect to a log setting that h<br>y been started, the function ends normally. However, the specified log setting is stopp<br>ingle stop procedure even if it has plurally been activated. |  |
| Keys   |   |  |
| 116  | - 05 <sub>H</sub><br>.TIF_STA_LOG 1B <sub>H</sub> [1]   |  |
|  | Supports this function.   |  |
| Erro   | rs  |  |
| E_   | OK (0)  |  |
| -  | Normally ended.   |  |
| E_   | NOSPT (-137)<br>An unsupported operation was executed.  |  |
| E_   | <b>NOMEM (-161)</b><br>The request could not be executed due to insufficient host memory.   |  |

# E\_FAIL (-227)

The operation failure was caused by some reason (although the operation could be continued).

#### E\_SYS (-133)

An irrecoverable (fatal) error occurred for some reason.

#### E\_ID (-146)

The specified object ID was invalid.

#### E\_OBJ (-169)

The targeted object on the target was inoperative.

## 6.7.4 Stop of trace log

| <i>tif_stp_log</i> Stop of trace log |          |                            | [E] 🗌 |
|--------------------------------------|----------|----------------------------|-------|
| ER                                   | tif_stp_ | log (ID logid, FLAG flags) |       |
|                                      | FLAG     | flags                      |       |
|                                      | Flag     | 5                          |       |

This function stops a specified trace log which is currently got.

### Supplementary explanation

This function does not concern the target execution status.

Even when this function is executed for a second time with respect to an already stopped log setting, the function ends normally. However, the specified log setting is started by a single start procedure even if it has plurally been stopped.

### Keys

TIF

|                         | 05 <sub>H</sub>     |
|-------------------------|---------------------|
| .TIF_STP_LOG            | 1C <sub>H</sub> [1] |
| Supports this function. |                     |

Errors

E\_OK (0)

Normally ended.

#### E\_NOSPT (-137)

An unsupported operation was executed.

#### **E\_NOMEM (-161)**

The request could not be executed due to insufficient host memory.

#### E\_FAIL (-227)

The operation failure was caused by some reason (although the operation could be continued).

#### E\_SYS (-133)

An irrecoverable (fatal) error occurred for some reason.

#### E\_ID (-146)

The specified object ID was invalid.

#### E\_OBJ (-169)

The operation targeted was not found or operative.

151

### 6.7.5 Trace logs callback

| tif_ | _rep_l | og Trace logs callback                         | [E:callback] () |
|------|--------|--|-----------------|
| void | tif_   | _rep_log (ID logid, UINT event, FLAG flags)    | )               |
|      | ID     | logid  |                 |
|      |        | ID of the log that is the factor of generation |                 |
|      | UINT   | event  |                 |
|      |        | Factor of the call of this function            |                 |
|      | FLAG   | flags  |                 |
|      |        | Flags  |                 |

This function is called to perform an appropriate process when a factor is generated by a trace log operation or when a callback is set by the function for getting trace log *tif\_set\_log*. The function also performs a process when, for instance, a log is deleted due to a buffer-full condition.

The probable factors of generation are enumerated below:

#### EV\_BUFFER\_FULL (1)

The trace buffer is full.

### EV\_STOP (2)

The trace log function is stopped.

#### EV\_REPORT (4)

The report conditions specified by *tif\_set\_log* are satisfied.

### Supplementary explanation

When a log is brought to a forced termination due, for instance, to a buffer-full condition, the RIM needs not to call *tif\_stp\_log* for the targeted ID.

If it is necessary to get trace log on the target while this callback is being called, this function does not assure to get trace log data.

As regards a log for which **OPT\_BUFFUL\_CALLBACK** is specified by **tif\_set\_log**, the first buffer-full condition is reported as **EV\_REPORT**. If there are two or more logs for which **OPT\_BUFFUL\_CALLBACK** is specified, **EV\_REPORT** is issued for all such logs. If no appropriate process is performed later and the buffer-full condition, which was the factor for the issue of **EV\_REPORT**, is not cleared, **EV\_BUFFER\_FULL** is called for all remaining logs as an unrecoverable error. If no appropriate process is performed for this buffer-full condition, the debugging tool forcibly terminates all the logs and reports an **EV\_STOP** to terminate the process.

## Keys

TIF

.TIF\_REP\_LOG

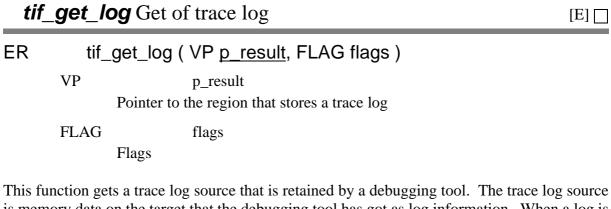
Supports this function.

### Errors

This function does not have a return value.

05<sub>H</sub>

1D<sub>H</sub>[1]



This function gets a trace log source that is retained by a debugging tool. The trace log source is memory data on the target that the debugging tool has got as log information. When a log is directly written into memory or onto a disk not with debugging tool, but with a debugging task and so on, this function cannot got a log.

After *tif\_set\_log* gets one log, it moves the read position to the next log. To get all the logs, the RIM has to call this function two or more times. When the remaining log count is 0, *tif\_get\_log* returns the *E\_OBJ* error.

The data of structure for getting log *T\_TGLOG* are shown below:

| typedef struct t_tg  | glog   |
|----------------------|--|
| {                    |  |
| ID <u>logid</u>      | : Corresponding log ID                         |
| DT_VP <u>staadr</u>  | : Preselected starting address                 |
| DT_VP endadr         | : Preselected ending address                   |
| UINT logtype         | : Log type information                         |
| LOGTIM <u>logtim</u> | : Time stamp                                   |
| DT_SIZE <u>bufsz</u> | : Buffer size                                  |
| char <u>buff[]</u>   | : The region that stores a value which was got |
| } T_TGLOG;           | -  |
| otes                 |  |

Notes:

- 1. When the **tlogid** does not exist **(tlogid=0)**, it is necessary to be determined from an address and so on.
- The value specified for *bufsz* indicates the maximum length that can be get by *buf*. When the function is executed, *bufsz* stores the size of the stored data. For details, see *Section* 5.2.

# Option

OPT\_PEEK (1)

Gets a trace log without deleting it from the spool.

### Keys

| TIF                          | 05 <sub>H</sub>     |
|------------------------------|---------------------|
| .TIF_GET_LOG                 | 1E <sub>H</sub> [1] |
| Supports this function.      |                     |
| .OPT_PEEK                    | 10 <sub>H</sub> [1] |
| Supports the ODT DEEK antion |                     |

Supports the **OPT\_PEEK** option.

### **Errors**

#### E\_OK (0)

Normally ended.

#### E\_NOSPT (-137)

An unsupported operation was executed.

#### E\_NOMEM (-161)

The request could not be executed due to insufficient host memory.

#### E\_FAIL (-227)

The operation failure was caused by some reason (although the operation could be continued).

#### E\_SYS (-133)

An irrecoverable (fatal) error occurred for some reason.

### E\_OBJ (-169)

The targeted object on the target was inoperatve.

### E\_PAR (-145)

# 7. Other Interfaces

# 7.1 Debugging Tool Operations

### 7.1.1 Get of debugging tool information

| d  | bg_ref_dbg                          | Bet of debugging tool information                                  | [R] 🗌        |
|----|-------------------------------------|--|--------------|
| ER | dgb_ref_c                           | lbg  |              |
|    | (T_INFO * pk_r                      | dbg, UINT packets, FLAG flags)                                     |              |
|    | T_INFO *<br>Pointer to<br>ging tool | pk_rdbg<br>beginning of array of structure that stores informatior | about debug- |
|    | UINT                                | packets  |              |
|    | T_INFO s                            | tructure array length  |              |
|    | FLAG<br>Flags                       | flags  |              |

The RIM uses this function to examine the type of a debugging tool, the operations the debugging tool performs, and other information.

The function for getting information *T\_INFO* and key codes are used for getting information about this function. For details, see Section 3.6.

```
The contents of T INFO are shown below:
  typedef struct t_info_result_buf
  {
```

UINT sz : Buffer size VP ptr : Pointer to region storing character string or special type T\_INFO\_RESULT\_BUF; }

```
typedef union
                  t_info_result
   INT value
                       : 32-bit signed integer
    T_INFO_RESULT_BUF buf
                       : Value of special type
```

```
}
  T_INFO_RESUT;
```

```
typedef struct
                  t info
```

: Key for indentifying information char key [4] T\_INFO\_RESULT result : Value corresponding to key

T\_INFO; }

{

| Keys<br>DEB | UGGER     |   | 1 <sub>H</sub>      |
|-------------|-----------|---|---------------------|
|             | .CNDBREAK | κ   | 1 <sub>H</sub>      |
|             | .NUM      |   | 3 <sub>H</sub> [W]  |
|             |           | Count of conditional breaks that can be set (0:   | ••                  |
|             | .LOG      |   | 2 <sub>H</sub>      |
|             | .NUM      |   | 3 <sub>H</sub> [W]  |
|             |           | Count of hardware logs that can be set (0: not    | supported)          |
|             | .NAME     |   | 80 <sub>H</sub> [S] |
|             |           | Any character(s) for debugging tool identificat   | tion                |
| HOS         | T         |   | 2 <sub>H</sub>      |
|             | .ENDIAN   |   | 1 <sub>H</sub> [W]  |
|             |           | Host computer endian (0: little; 1: big)          |                     |
|             | .NAME     |   | 80 <sub>H</sub> [S] |
|             |           | Any character(s) for host computer identification |                     |
| TAR         | GET       |   | 3 <sub>H</sub>      |
|             | .ENDIAN   |   | 1 <sub>H</sub> [W]  |
|             |           | Target computer endian (0: little; 1: big)        |                     |
|             | .REGISTER |   | 2 <sub>H</sub>      |
|             | .NUM      |   | 3 <sub>H</sub> [W]  |
|             |           | Count of target computer registers                |                     |
|             | .NAME     |   | 80 <sub>H</sub> [S] |
|             |           | Any character(s) for target device identificatio  | n                   |
|             |           |   |                     |

#### Supplementary explanation

The information that can be got with this function includes all the key codes with *INF\_TIF* as the first key as described in *Chapter 6*.

#### Errors

E\_OK (0)

Normally ended.

#### E\_NOSPT (-137)

An unsupported operation was executed.

#### **E\_NOMEM (-161)**

The request could not be executed due to insufficient host memory.

#### E\_FAIL (-227)

The operation failure was caused by some reason (although the operation could be continued).

#### E\_SYS (-133)

An irrecoverable (fatal) error for some reason

#### E\_OBJ (-169)

The targeted object on the target was inoperative.

#### E\_PAR (-145)

# 7.2 RIM Operations

### 7.2.1 RIM initialization

# dbg\_ini\_rim RIM initialization

ER

VP

dbg\_ini\_rim (VP param)

Parameter sent from debugging tool

This function initializes the RIM at a debugging tool activation. Callback functions are registered at this stage. This function is executed after the *dbg\_ini\_inf* function described in *Section 7.3*. Therefore, it is assured that all the functions offered by the debugging tool side are available on the interface.

The parameter value is not especially stipulated. However, it is possible that parameters will be standardized in compliance with the guidelines (e.g., Windows-DLL guidelines) within the debugging interface.

### Supplementary explanation

When this function returns an error other than  $E_OK$ , debugging tool judges that the function failed in RIM initialization. In such a case, the debugging tool must not read the other interface functions that belong to the RIM side.

## Errors

#### E\_OK (0)

Normally ended.

### E\_SYS (-133)

An irrecoverable (fatal) error occurred for some reason (No implicit error exists.)

[R] ()

[**R**](

### 7.2.2 RIM finalization process

# *dbg\_fin\_rim* RIM finalization process

ER dbg\_fin\_rim (VP param)

VP

param

Parameter sent from debugging tool

This function performs the RIM finalization process. The debugging tool must call this function before the end of the program, and the RIM must free all got sources within this function. The parameter value is not especially stipulated. However, it is possible that parameters will be standardized in compliance with the guidelines (e.g., Windows-DLL guidelines) within the debugging interface.

### Supplementary explanation

When this function ends with other than  $E_OK$ , the debugging tool must not call any functions that are offered subsequently by the RIM.

### Errors

E\_OK (0)

Normally ended.

### E\_SYS (-133)

An irrecoverable (fatal) error occurred for some reason.

(No implicit error exists.)

### 7.2.3 Get RIM-related information

| <i>dbg_ref_rim</i> Get RIM-related information  | [R] () |
|---|--------|
| ER dbg_ref_rim  |        |
| (T_INFO * ppk_rrim, UINT packets, FLAG flags)   |        |
| T_INFO * ppk_rrim<br>Pointer to beginning of array of information storage structure   |        |
| UINT packets  |        |
| Length of array indicated by <b>ppk_rrim</b>  |        |
| This function gets the RIM function and other RIM-related information.<br>obtained in this manner enables the debugging tool to acquire information |        |

The function for getting information  $T_{INFO}$  and key codes are used to get information with this function. For details, see *Section 3.6*.

| Keys |       |   |
|------|-------|---|
| OS   |       | 8 <sub>H</sub>  |
|      | .NAME | 80 <sub>H</sub> [S]                                     |
|      |       | Any character(s) for target OS identification ("ITRON") |

#### Supplementary explanation

The information that can be got with this function includes all the key codes with *INF\_RIF* (described in *Chapter 5*) as the first key.

### **Errors**

E\_OK (0)

Normally ended.

function that are available on the RTOS access interface.

#### E\_NOSPT (-137)

An unsupported operation was executed.

#### **E\_NOMEM (-161)**

The request could not be executed due to insufficient host memory.

#### E\_FAIL (-227)

The operation failure was caused by some reason (although the operation could be continued).

#### E\_SYS (-133)

An irrecoverable (fatal) error occurred for some reason.

#### E\_OBJ (-169)

The targeted object on the target was inoperative.

#### E\_PAR (-145)

# 7.3 Interface Operations

### 7.3.1 Interface initialization

| dbg_ini_inf Interface initialization |      |   | [E] () |
|--------------------------------------|------|---|--------|
| ER                                   |      | dbg_ini_inf (T_INTERFACE * ppk_interface, VP param)             |        |
|                                      | T_II | NTERFACE * ppk_interface  |        |
|                                      |      | Pointer to the region that stores entry point for each function |        |
|                                      | VP   | param   |        |
|                                      |      | Parameter offered by debugging tool side                        |        |

This function reports the location of the function pointer table to access interface functions and initializes the function pointer table. It is executed by the debugging tool side. In this function, the RIM registers the pointer to a function to be offered by RIM itself on the interface in *ppk\_interface*.

Before execution of this function, the debugging tool must offer pointers to the following functions:

#### • dbg\_ref\_dbg

#### • Functions on TIF

(Note: No callback on RIF need to be registered at this stage.)

In this function, the RIM must offer pointers to the following functions:

- dbg\_ini\_rim
- dbg\_ref\_rim
- dbg\_fin\_rim
- Functions on RIM (Note: No callback on the TIF need be registered at this stage.)

*T\_INTERFACE* is a structure that has the pointers to all functions offered in compliance with the ITRON Debugging Interface Specification.

This function need not to be executed in an environment where all the functions are bound statically.

### Errors

E\_OK (0)

Normally ended.

#### E\_NOSPT (-137)

An unsupported operation was executed.

#### **E\_NOMEM (-161)**

The request could not be executed due to insufficient host memory.

### E\_FAIL (-227)

The operation failure was caused by some reason (although the operation could be continued).

### E\_SYS (-133)

An irrecoverable (fatal) error occurred for some reason.

#### E\_PAR (-145)

# 8. Recommended Guidelines

This chapter explains the recommended guidelines for the ITRON Debugging Interface Specification. The recommended guidelines need not to be complied with. However, they contain items concerning compatibility. It is therefore best if debugging tool or RIM implementation is in compliance with the guidelines to provide support for a large number of debugging tools and RIMs.

# 8.1 RIM Guideline

### 8.1.1 RIM operation guideline

#### • Access in undefined state before target initialization

In a situation where the target is not initialized, the debugging tool might not be able to gain accessing. If any operation is performed in such a state, function returns a system error " $E_SYS$ ". Also, the resulting information is invalid.

### 8.1.2 RIM data format for supplying

The RIM is implemented in the manufacturer's debugging tool. Therefore, specific guidelines apply to its data format for supply.

The following data formats are supported in the current specifications:

- Supplies C source program
- Supplied with library

With the use of any other method of supply is intended, the RIM creation side must introduce a thunk layer to establish a link between the module main body and C language interface.

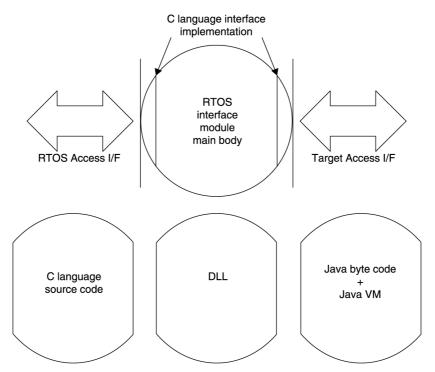


Figure 22: Special RIM Supply Method

### 8.1.3 Speed enhancement and debugging agent

The current debugging interface uses a callback to check for a break point hit. However, when actual devices are used instead of simulation, the information transfer between host and target is mostly via a serial interface. Therefore, frequent callbacks lowers the debugging tool speed. Under such circumstances, RTOS manufacturers should introduce 'debugging tasks geared to increase speed' to operate debugging tools at high speed (this function is effective for breaks and trace logs whose speed should be increased).

Function examples of debugging tasks used for such purposes are listed below:

- Break-related function
- Function for satisfying some break conditions in debugging task
- Trace log function
- Function for getting trace log closed only in target without resort to debugging tool

In addition to the above, we think it is possible to offer more effective functions and higherspeed operations depending on the RTOS characteristics.

When a debugging agent incorporating the above functions is offered, the user can conduct debugging operations in an appropriate environment by selecting one of three environments (or two out of three environments in some situations).

• Debugging environment in which this functions operates with large debugging agent and small RIM to eliminate bugs that can be detected with relative ease

- Debugging environment with small debugging agent and large RIM can minimize relative load on target with a view to simulating real environment though the function is limited. The environment is suitable for eliminating bugs that cannot easily be detected, for example, a bug with time limitations
- Debugging environment in which only RIM is used to impose no load on target

We expect that the user debugging situation will be improved when two or more sets of RIM and debugging agent are offered to permit selective use depending on the debugging situation (trade-off between overhead and function).

# 8.2 Windows-DLL Creation Guideline (32-bit RIM)

## 8.2.1 Type

Host-side types offered by a Windows-DLL are fixed as shown below:

| Type<br>Name | Meaning   | Bit<br>Length |
|--------------|---|---------------|
| BOOL         | Boolean value   | 32 bits       |
| ER_ID        | Greater integer between <i>ID</i> and <i>ER</i> . <i>ID</i> represents a positive value. <i>ER</i> represents a negative value. | 32 bits       |
| ID           | Unsigned integer with sufficiently large size to store object number on debugging interface                                     | 32 bits       |
| INT          | Signed integer that exists on host and has natural length   | 32 bits       |
| UINT         | Unsigned integer that exists on host and has natural length   | 32 bits       |
| VP           | Void pointer on host  | 32 bits       |
| VP_INT       | Type with sufficiently large size to store VP and INT   | 32 bits       |
| LOGTIM       | Log time (accuracy stipulated by 'implement defini-<br>tion')   | 64 bits       |

| Table 23: | 32-bit | RIM | DLL | Host | Types |
|-----------|--------|-----|-----|------|-------|
|-----------|--------|-----|-----|------|-------|

#### Table 24: 32-bit RIM DLL Target Types

| Type Name                                     | Meaning   | Bit<br>Length        |  |
|---|---|----------------------|--|
| DT_B, DT_UB, DT_VB                            | 8-bit data type   | 8 bits               |  |
| DT_H, DT_UH, DT_VH                            | 16-bit data type  | 16 bits              |  |
| DT_W, DT_UW, DT_VW                            | 32-bit data type  | 32 bits              |  |
| DT_D, DT_UD, DT_VD                            | 64-bit data type  | 64 bits              |  |
| DT_SYSTIM,<br>DT_RELTIM,<br>DT_OVRTIM, DT_TMO | <i>Time-related type (type of<br/>the absolute time, the rela-<br/>tive time, or the period of<br/>relative time)</i> | 64 bits              |  |
| Other   | All other types   | 32 bits <sup>*</sup> |  |

\*. For a 64-bit RIM DLL, this is handled as 64-bit data.

In some cases, these types might be duplicates of those that are stipulated by Windows. Such duplication can be avoided by the following method:

Program source #define TYPE WINDOWS\_TYPE #include <windows.h> #undef TYPE //Subsequently, TYPE can be used as *WINDOWS\_TYPE*. Program source

### 8.2.2 Structure bits alignment

As with Windows, a RIM created as a Windows-DLL and a debugging tool to accept such a RIM-DLL must comply with the following alignment rules when they declare their respective structures defined by the debugging interface.

| Data Type            | Alignment   |
|----------------------|---|
| DT_B, DT_UB          | Aligned at byte boundary  |
| DT_H, DT_UH          | Aligned at even-numbered byte boundary  |
| 32-bit data type     | Aligned at 32-bit boundary  |
| LOGTIM,<br>DT_SYSTIM | Aligned at 64-bit boundary  |
| Structure            | Adjusting to alignment require-<br>ments of the member which has<br>maximum size in the same<br>structure |
| Union                | Adjusting to alignment require-<br>ments of first member  |

Table 25: Windows DLL Creation Guideline Bits Alignment

### 8.2.3 Function export

A RIM-DLL must export the symbol of the following function:

• dbg\_ini\_inf: Interface initialization

# 8.3 File Format of Standard Execution History

The ITRON Debugging Interface Specification stipulates a standard format for storing an got execution history in a file.

The file is stored in ASCII format with tokens separated by one or more blank characters.<sup>\*</sup> Also, note that the symbols '.', '|', ':', and ';' are treated as delimiters.<sup>\*\*</sup> The syntax is shown below:

Syntax format

| Non-termination symbol   | Italic   |  |  |  |
|--|--|--|--|--|
| Termination symbol   | Bold Gothic  |  |  |  |
| Comment  | Character string following symbol '#'  |  |  |  |
| Character string   | Expressed by character string (xxx) and comment  |  |  |  |
| Standard history file<br>Configuration data grou   | p Execution history data group   |  |  |  |
| <i>Configuration data group</i><br>Configuration data Configuration data group<br>Configuration data |  |  |  |  |
| Configuration data<br>Key code: Value list;  |  |  |  |  |
| • • •  | Subsequent key<br>Subsequent key   |  |  |  |
| Subsequent key<br>. Key  |  |  |  |  |
| Key<br>xxx   | #Key name  |  |  |  |
| Value list<br>Value Value list<br>Value  |  |  |  |  |
|  | #When value setting skipped, hyphen must be used.<br>#Value notation conforms to C language (decimal and hexa- |  |  |  |
| Character string   | decimal only).<br># Value notation conforms to C.  |  |  |  |

<sup>\*.</sup> Space, carriage return, line feed, and tab

<sup>\*\*.</sup> Blank characters before and after a delimiter can be omitted.

| Execution history data group<br>Execution history data<br>Execution history data | Execution history data group  |  |  |
|--|---|--|--|
| Execution history data<br>Execution history header Type-dependent history data;  |   |  |  |
| Execution history header<br>History type: History time                           |   |  |  |
| History type<br>xxx<br>xxx   ENTER<br>xxx   LEAVE                                | #Name of all log types indicated by LOG_TYP_xxx<br>#LOG_TYP_xxx LOG_ENTER<br>#LOG_TYP_xxx LOG_LEAVE |  |  |
| History time<br>-<br>Integer value   | #When value setup skipped, hyphen must be used.   |  |  |
| <i>Type-dependent history data</i><br>Value list                                 | #As many as parameter members of each log needed type.  |  |  |
| Language examples generated from above syntax                                    |   |  |  |

Program source CFG.LOGTIM.TICK\_N: 1; CFG.LOGTIM.TICK\_D: 1000; INTERRUPT|ENTER: 0 4; TASK|ENTER: 180 1; COMMENT: 200 25 "The program is started."; Program source

# 9. Reference

# 9.1 Structures

```
• T_MEMBLK [tif_get_bls, tif_set_bls]
typedef struct t_memblk
{
   DT_VP blkptr
                       : Pointer to store memory block data
                       : Byte count of memory block data
   DT_SIZE blksz
}
   T_MEMBLK;
  • T_BLKSET [tif_get_bls, tif_set_bls]
typedef struct
                  t blkset
{
    UINT blkcnt
                       : Count of blocks
    T MEMBLK blkary []:Block array
   T_BLKSET;
}
  • T_RCSVC [rif_cal_svc]
typedef struct
                  t_rcsvc
{
   DT FN svcfn
                       : Functional code to be issued
   BOOL tskctx
                       : Execution with task context (= TRUE)
   DT_ID tskid
                       : ID of targeted task (when tskctx = TRUE)
    UINT prmcnt
                       : Parameter count
   VP_INT prmary[] : Array that stores list of all parameters
}
  T_RCSVC;
  • T_GRDT [rif_get_rdt, tif_get_reg, tif_set_reg]
typedef struct
                  t_grdt_regary
{
   char * strname
                       : Pointer to register name
    UINT length
                       : Length (in bytes)
    UINT offset
                       : Storage offset position
   T_GRDT_REGARY;
}
typedef struct
                  t_grdt
                       : Count of registers
    UINT regent
    UNIT ctxcnt
                       : Count of registers that can be contained in context
    T_GRDT_REGARY regary[]
                       : Register information
```

T\_GRDT; }

ł

```
    T_INFO [rif_ref_cfg, dbg_ref_dbg, dbg_ref_rim]

typedef struct t info result buf
ł
   UINT sz
                      : Buffer size
   VP ptr
                      : Pointer to region storing caracter string or special type
   T_INFO_RESULT_BUF;
}
typedef struct t info result
ł
   INT value
                      : 32-bit signed integer
   T INFO RESULT BUF buf
                      : Value of special type
   T_INFO_RESULT;
}
typedef struct
                 t info
ł
   char key[4]
                      : Key for information identification
   T_INFO_RESULT result
                      : Value corresponding to key
}
   T_INFO;

    T_RCLOG [rif_cfg_log]

typedef struct
                  t_rclog
{
   UINT type
                      : Trace log configuration information
   DT_BP bufptr
DT_SIZE bufsz
                      : Pointer to trace log buffer
                     : Size of trace log buffer
  T_RCLOG;
}

    T_RGLOG_COMMENT [rif_get_log]

typedef struct t_rglog_commnet
{
   UINT length
char strtext []
                      : Character string length
                      : Character string (NULL-terminated) - May be broken
}
  T_RGLOG_COMMENT;

    T_RGLOG_CPUEXC [rif_get_log]

typedef struct t_rglog_cpuexc
{
   DT_ID tskid
                      : Targeted task ID
}
   T_RGLOG_CPUEXC;
  • T_RGLOG_DISPATCH_ENTER [rif_get_log]
typedef struct t_rglog_dispatch_enter
{
   DT_ID tskid
                      : ID of task in executing state
   UINT disptype : Dispatch type
   T_RGLOG_DISPATCH_ENTER;
}
```

```
    T_RGLOG_DISPATCH_LEAVE [rif_get_log]

typedef struct t_rglog_dispatch_leave
{
                     : ID of task going to be in executing state
   DT ID tskid
}
  T_RGLOG_DISPATCH_LEAVE;
  • T_RGLOG_INTERRUPT [rif_get_log]
typedef struct t_rglog_interrupt
ł
   DT_INHNO inhno : Interrupt handler number
  T_RGLOG_INTERRUPT;
}
  • T_RGLOG_ISR [rif_get_log]
typedef struct t_rglog_isr
{
                     : Interrupt service routine ID
   DT_ID isrid
   DT_INHNO inhno : Interrupt handler number
  T_RGLOG_ISR;
}

    T_RGLOG_SVC [rif_get_log]

typedef struct t_rglog_svc
{
                     : Functional code
   DT FN fncno
   UINT prmcnt
                    : Parameter count
   DT_VP_INT prmary[]: Parameter
} T_RGLOG_SVC;
  • T_RGLOG_TIMERHDR [rif_get_log]
typedef struct t rglog timerhdr
{
   UINT type
                     : Timer type
        (stores constant OBJ_xxx used for rif_ref_obj::objtype)
                    : Time event handler ID
   DT ID hdrid
   DT_VP_INT exinf : Extension information
  T_RGLOG_TIMERHDR;
}

    T_RGLOG_TSKEXC [rif_get_log]

typedef struct t_rglog_tskexc
{
   DT_ID tskid
                     : Targeted task ID
  T_RGLOG_TSKEXC;
}

    T_RGLOG_TSKSTAT [rif_get_log]

typedef struct t_rglog_tskstat
{
   DT_ID tskid
                     : Task ID
   DT_STAT tskstat : Status of task at transition destination
   DT_STAT tskwait : Wait state
   DT_ID wobjid
                 : ID of waiting object
   T_RGLOG_TSKSTAT;
ł
```

| • T_ROALM [rif_ref<br>typedef struct t_roa<br>{ | •                            |
|---|------------------------------|
| BITMASK valid                                   | : Valid field flag           |
| DT_ART almatr                                   | : Attribute                  |
| DT_VP_INT exinf                                 | : Extension information      |
| DT_FP almhdr                                    | : Startup address            |
| DT_STAT <u>almstat</u>                          | : Alarm handler start status |
| DT_RELTIM lefttim                               | : Remaining time             |
| } T_ROALM;                                      | -                            |

### • T\_ROCYC [rif\_ref\_obj] typedef struct t\_rocyc

{

| BITMASK valid     | : | Valid field flag            |
|-------------------|---|-----------------------------|
| DT_ART cycatr     | : | Attribute                   |
| DT_VP_INT exinf   | : | Extension information       |
| DT_FP cychdr      | : | Startup address             |
| DT_RELTIM cyctim  | : | Cycle                       |
| DT_RELTIM cycphs  | : | Initial phase               |
| DT_STAT cycstat   | : | Cyclic handler start status |
| DT_RELTIM lefttim | : | Remaining time              |
|                   |   |                             |

} T\_ROCYC;

#### • T\_RODTQ [rif\_ref\_obj] typedef struct t\_rodtq

{

| BITMASK valid          | : Valid field flag   |
|------------------------|--|
| DT_ATR <u>dtqatr</u>   | : Data queue attribute   |
| DT_UINT dtqcnt         | : Data queue capacity  |
| DT_UINT stskcnt        | : Count of tasks waiting for sending (also used as upper limit for wstsklst)   |
| DT_ID * <u>stsklst</u> | : Pointer to region storing ID list of tasks waiting for transmission          |
| DT_UINT <u>rtskcnt</u> | : Count of tasks waiting for reception (also used as upper limit for wrtsklst) |
| DT_ID * <u>rtsklst</u> | : Pointer to region storing ID list of tasks waiting for reception             |
| DT_UINT itement        | : Count of queued data (also used as upper limit for dtqlst)                   |
| DT_VP_INT * itemIst    | : Pointer to region storing list of all items                                  |
|                        |  |

} **T\_RODTQ;** 

```
• T_ROEXC [rif_ref_obj]
typedef struct t_roexc
{
```

| ſ | BITMASK valid       | : Valid field flag                |
|---|---------------------|-----------------------------------|
|   | DT_FP <u>excrtn</u> | : Exception handler start address |
| } | T_ROEXC;            |                                   |

```
• T_ROFLG[rif_ref_obj]
typedef struct t_roflg_wflglst
ł
   DT ID wtskid
                      : ID of waiting task
   DT_FLGPTN wflgptn: Task wait flag pattern
   DT_UINT wflgmode: Task wait mode
   T_ROFLG_WFLGLST;
}
typedef struct t_roflg
{
   BITMASK valid
                     : Valid field flag
   DT_ATR flgatr : Flag attribute
   DT_FLGPTN iflgptn : Initial flag pattern
   DT_FLGPTN <u>flgptn</u> : Flag pattern
   DT_UINT wflagcnt : Waiting task count (also used as upper limit for wflglst)
   T_ROFLG_WFLGLST * wflglst
                       : Pointer to information about task with this flag
} T_ROFLG;
```

```
• T_ROISR [rif_ref_obj]
```

```
typedef struct t_roisr
```

{

| } | T_ROISR;               |  |
|---|------------------------|--|
|   | DT_INHNO inhno         | : Corresponded interrupt handler number  |
|   | DT_FP <u>isrfnclst</u> | : Starting address of registered routine |
|   | DT_VP_INT exinf        | : Extension information                  |
|   | DT_ATR isratr          | : Attribute                              |
| · | BITMASK valid          | : Valid field flag                       |
|   |                        |  |

# T\_ROKER [rif\_ref\_obj]

#### typedef struct t\_roker

{

| BITMASK valid       | : | Valid field flag                         |
|---------------------|---|--|
| BOOL actker         | : | Kernel start status (TRUE = activated)   |
| BOOL inker          | : | Kernel code execution (TRUE = executing) |
| BOOL <u>ctxstat</u> | : | Context status (sns_ctx)                 |
| BOOL loccpu         | : | CPU locked (sns_cpu)                     |
| BOOL <u>disdsp</u>  | : | Dispatch disabled (sns_dsp)              |
| BOOL <u>dsppnd</u>  | : | Dispatch suspended (sns_dpn)             |
| DT_SYSTIM systim    | : | System time                              |
| DT_VP intstk        | : | Stack for nontask context                |
| DT_SIZE intstksz    | : | Stack size for nontask context           |
| T DOMED.            |   |  |

} T\_ROKER;

```
• T ROMBX [rif ref obj]
typedef struct
                   t rombx
    BITMASK valid
                        : Valid field flag
    DT ATR mbxatr
                        : Mailbox attribute
    DT_PRI maxmpri : Maximum priority
    DT UINT wtskcnt : Count of waiting tasks (also used as upper limit for wtsklst)
    DT ID * wtsklst
                        : Pointer to region storing ID list of waiting tasks
    DT_UINT msgcnt
                        : Count of message headers (also used as upper limit for msglst)
    DT_T_MSG ** msglst: Pointer to region storing list of all messages
   T ROMBX;
}
   •T ROMBF [rif ref obj]
typedef struct t_rombf_msglst
{
    DT VP msgadr
                        : Message address
    DT_UINT msgsz
                        : Message length
    T_ROMBF_MSGLST;
}
typedef struct
                   t rombf
ł
    BITMASK valid
                        : Valid field flag
    DT_ATR <u>mbfatr</u>
                        : Message buffer attribute
    DT_UINT <u>maxmsz</u> : Message maximum size
    DT_SIZE <u>mbfsz</u>
                        : Buffer region size
                        : Count of tasks waiting for sending (also used as upper limit for
    DT_UINT <u>stskcnt</u>
                          wtsklst)
    DT_ID * <u>stsklst</u>
                        : Pointer to region storing ID list of waiting tasks
    DT_UINT <u>rtskcnt</u>
                        : Count of tasks waiting for reception (also used as upper limit
                          for rtsklst)
    DT_ID * <u>rtsklst</u>
                        : Pointer to region storing ID list of waiting tasks
    DT_SIZE <u>fmbfsz</u>
                        : Free region size
    DT_UINT <u>msgcnt</u>
                        : Count of messages (also used as upper limit for msglst)
    T_ROMBF_MSGLST * msglst
                        : Pointer to information about messages
   T_ROMBF;
}
   •T_ROMPF [rif_ref_obj]
typedef struct t_rompf_blklst
{
    DT_ID <u>htskid</u>
                        : ID number of task that got block
```

DT\_VP <u>blkadr</u> : Block start address

} T\_ROMPF\_BLKLST;

| typedef  | struct  | tr  | om       | pf |
|----------|---------|-----|----------|----|
| iy pouoi | 011 401 | ·_· | <b>U</b> | μ. |

| BITMASK valid: Valid field flagDT_ATR mpfatr: Fixed-length memorDT_SIZE blksz: Block size | ked-length memory pool attribute |
|---|----------------------------------|
|---|----------------------------------|

|   | DT_UINT <u>fblkcnt</u> | : Count of remaining fixed-length memory blocks                |
|---|------------------------|--|
|   | DT_UINT <u>blkcnt</u>  | : Count of all memory blocks                                   |
|   | DT_UINT <u>ablkcnt</u> | : Count of allocated block (upper limit for blklst)            |
|   | T_ROMPF_BLKLS          | T * ablklst  |
|   |                        | : Pointer to detailed information about each block             |
|   | DT_UINT wtskcnt        | : Count of tasks waiting for acquisition (wtsklst upper limit) |
|   | DT_ID * wtsklst        | : Pointer to region storing IDs of tasks waiting for getting   |
| } | T_ROMPF;               |  |
|   |                        |  |
|   |                        |  |

```
• T_ROMPL [rif_ref_obj]
typedef struct t_rompl_blklst
```

{

```
DT_SIZE <u>blksz</u>
                     : Block size
                     : ID number of task that got block
DT_ID htskid
DT_VP <u>blkadr</u>
                     : Block start address
```

```
T_ROMPL_BLKLST;
}
```

#### typedef struct t\_rompl

{

| BITMASK valid          | : Valid field flag   |
|------------------------|--|
| DT_ATR <u>mplatr</u>   | : Variable-length memory pool attribute                      |
| DT_SIZE mplsz          | : Variable-length memory pool region size                    |
| DT_UINT <u>fblksz</u>  | : Maximum size that can be got                               |
| DT_UINT <u>ablkcnt</u> | : Count of blocks that have got (upper limit for blklst)     |
| T_ROMPL_BLKLS          | T * ablklst  |
|                        | : Pointer to detailed information about each block           |
| DT_UINT wtskcnt        | : Count of tasks waiting for get (wtsklst upper limit)       |
| DT_ID * wtsklst        | : Pointer to region storing IDs of tasks waiting for getting |
|                        | • • •  |

} I\_ROMPL;

#### • T\_ROMTX [rif\_ref\_obj] typedef struct t\_romtx

{

```
: Valid field flag
BITMASK valid
DT_ATR <u>mtxatr</u>
                      : Mutex attribute
DT_PRI <u>ceilpri</u>
                      : Upper-limit priority
DT_ID <u>htskid</u>
                      : ID of task that locks mutex
DT_UINT <u>wtskcnt</u>
                     : Count of waiting tasks (also used as upper limit for wtsklst)
DT_ID * <u>wtsklst</u>
                       : Pointer to region storing ID list of waiting tasks
```

T ROMTX; }

#### • T ROOVR [rif ref obj] typedef struct t\_roovr

```
BITMASK valid
                   : Valid field flag
DT_ATR ovratr
                   : Attribute
DT_FP ovrhdr
                  : Startup address
DT_STAT <u>ovrstat</u> : Handler start status
DT_OVRTIM lefttmo: Remaining processor time
```

```
} T_ROOVR;
```

#### • T\_ROPOR [rif\_ref\_obj] typedef struct t\_ropor

```
{
```

}

}

| BITMASK valid          | : Valid field flag  |
|------------------------|---|
| DT_ATR <u>poratr</u>   | : Rendezvous port attribute                                       |
| DT_UINT maxcmsz        | : Call message maximum size                                       |
| DT_UINT <u>maxrmsz</u> | : Response message maximum size                                   |
| DT_UINT ctskcnt        | : Count of tasks waiting for a call (also used as upper limit for |
|                        | ctsklst)  |
| DT_ID * <u>ctsklst</u> | : Pointer to region storing IDs of all tasks waiting for call     |
| DT_UINT <u>atskcnt</u> | : Count of waiting tasks (also used as upper limit for atsklst)   |
| DT_ID * <u>atsklst</u> | : Pointer to region storing IDs of all waiting tasks              |
| T_ROPOR;               |   |

#### •T\_RORDV [rif\_ref\_obj] typedef struct t\_rordv {

| BITMASK valid      | : Valid field flag                  |
|--------------------|-------------------------------------|
| DT_ID <u>tskid</u> | : ID of task waiting for rendezvous |
| T_RORDV;           | -                                   |

```
•T_RORDQ [rif_ref_obj]
typedef struct t_rordq
```

```
      BITMASK valid
      : Valid field flag

      DT_ID runtskid
      : ID of currently executing task

      DT_UINT tskcnt
      : Count of ready tasks (running ones included) (upper limit for tsklst)

      DT_ID * tsklst
      : Pointer to region storing IDs of all executable tasks

      }
      T_RORDQ;
```

#### • T\_ROSEM [rif\_ref\_obj] typedef struct t\_rosem

```
BITMASK valid: Valid field flagDT_ATR sematr: Semaphore attributeDT_UINT isement: Initial semaphore countDT_UINT maxsem: Semaphore maximum valueDT_UINT sement: Semaphore count valueDT_UINT wtskent: Semaphore count (also used as upper limit for wtsklst)DT_ID * wtsklst: Pointer to region to storing ID list of waiting tasks
```

```
} T_ROSEM;
```

```
• T_ROTEX [rif_ref_obj]
typedef struct
                  t totex
ł
   BITMASK valid
                       : Valid field flag
   DT_TEXPTN pndptn: Suspended exception cause
   DT_FP texrtn
                       : Exception handler startup address
}
   T ROTEX;
  • T_ROTMQ [rif_ref_obj]
typedef struct
                  t_rotmq_quelst
ł
   UINT <u>objtyp</u>
                       : Pointer to region storing types of waiting objects
   DT_ID wobjid
                       : Pointer to region storing IDs of waiting objects
   DT_TMO lefttmo
                       : Pointer to region storing remaining wait time
}
   T_ROTMQ_QUELST;
typedef struct
                  t_rotmq
{
```

```
BITMASK valid: Valid field flagSYSTIM systim: System time prevailing at getting informationDT_UINT quecnt: Count of waiting objects in timer queue (upper limit for quelst)T_ROTMQ_QUELST * quelst: Pointer to information about waiting objects in timer queue
```

```
} T_ROTMQ;
```

#### • T\_ROTSK [rif\_ref\_obj] typedef struct t\_rotsk

{

| BITMASK valid          | : Valid field flag                     |
|------------------------|--|
| DT_ATR <u>tskatr</u>   | : Task attribute                       |
| DT_VP_INT exinf        | : Extension information                |
| DT_FP <u>task</u>      | : Startup address                      |
| DT_PRI <u>itskpri</u>  | : Initial priority                     |
| DT_VP <u>stk</u>       | : Initial stack start address          |
| DT_SIZE <u>stksz</u>   | : Stack size                           |
| DT_STAT <u>tskstat</u> | : Task status                          |
| DT_PRI <u>tskpri</u>   | : Task current priority                |
| DT_PRI <u>tskbpri</u>  | : Task base priority                   |
| DT_STAT tskwait        | : Factor of task wait                  |
| DT_ID <u>wobjid</u>    | : ID of object to be waited for        |
| DT_TMO lefttmo         | : Time remaining before timeout        |
| DT_UINT actent         | : Count of queued start requests       |
| DT_UINT wupcnt         | : Count of queued wake-up request      |
| DT_UINT suscnt         | : Count of nested forced wait requests |
| _                      |  |

} **T\_ROTSK**;

```
• T_RRCND_DBG [rif_ref_cnd]
typedef struct t_rrcnd_dbg
   DT VP execadr
                       : Execution address (NULL: NC)
   DT VP valadr
                       : Address (NULL: NC)
   UINT vallen
                       : Data length (1, 2, or 4 bytes)
    VP_INT value
                       : Data or pointer value
  T RRCND DBG;
}
  • T_RRCND_RTOS [rif_ref_cnd]
typedef struct t_rrcnd_rtos
{
                       : Contents to be examined
   FLAG type
   DT_ID objid
                       : ID as condition
  T_RRCND_RTOS;
}

    T_RSBRK [rif_set_brk]

typedef struct
                  t rsbrk
{
    UINT brktype
                       : Break type
    UINT brkcnt
                       : Count before break
   DT_ID tskid
                       : Task ID
   DT_ID objid
                       : Object ID
    UINT objtype
                       : Object type
                       : Parameter for callback function
    VP_INT brkprm
   DT_VP brkadr
                       : Address for break setting
   DT FN svcfn
                       : Functional code
}
  T_RSBRK;
  • T_RGLOG [rif_get_log]
typedef struct
                  t_rglog
{
    UINT logtype
                       : Log type
                       : Occurrence time
    LOGTIM <u>logtim</u>
    BITMASK valid
                      : Valid field bit map
                       : Size of buffer region 'buf' (in bytes)
    UINT bufsz
    char buf[]
                       : Buffer region for information storage (detailed later)
} T RGLOG;
```

```
• T_RSLOG_CPUEXC [rif_set_log]
typedef struct t_rslog_cpuexc
```

- DT\_EXCNO excno : CPU exception code (*ID\_ALL* available)
- } T\_RSLOG\_CPUEXC;

```
    T_RSLOG_DISPATCH [rif_set_log]

typedef struct t_rslog_dispatch
                      : Task ID (ID ALL available)
   DT ID tskid
   T_RSLOG_DISPATCH;
}
  • T_RSLOG_INTERRUPT [rif_set_log]
                t_rslog_interrupt
typedef struct
ł
   DT_INTNO intno : Interrupt number (ID_ALL available)
   T_RSLOG_INTERRUPT;
}

    T_RSLOG_ISR [rif_set_log]

typedef struct
                 t_rslog_isr
ł
                      : Interrupt service routine ID (ID_ALL available)
   DT_ID isrid
   DT INTNO intno
                      : Interrupt number (ID_ALL available)
  T_RSLOG_ISR;
}
  • T RSLOG SVC [rif set log]
typedef struct
                t_rslog_svc
{
   DT FN svcfn
                      : Functional code (ID_ALL available)
   DT_ID objid
                      : Targeted object ID (ignored when SVC does not have target,
                        ID ALL available)
                      : Task ID (ID ALL available)
   DT ID tskid
                      : Parameter to be got (ID_ALL available)
   BITMASK param
}
   T_RSLOG_SVC;
typedef struct
                  t_rslog_svc
ł
                      : Functional code (ID ALL available)
   DT FN svcfn
   DT_ID objid
                      : Targeted object ID (ignored when SVC does not have target,
                        ID_ALL available)
   DT ID tskid
                      : Task ID (ID ALL available)
   BITMASK param
                      : Parameter to be got (ID_ALL available)
}
   T_RSLOG_SVC;
                  t_T_RSLOG_TIMERHDR [rif_set_log]
typedef struct
typedef struct
                  t_rslog_timerhdr
{
                      : Handler type (OBJ ALL available)
   UINT type
        (Stores constant OBJ_xxx used for rif_ref_obj::objtype)
        (All types are targeted when OBJ_ALL(= ID_ALL) is specified.)
                      : Handler ID (ID ALL available)
   DT ID hdrid
```

} T\_RSLOG\_TIMERHDR;

```
• T_RSLOG_TSKEXC [rif_set_log]
typedef struct t_rslog_tskexc
   DT ID tskid : Task ID (ID ALL available)
  T_RSLOG_TSKEXC;
  • T_RSLOG_TSKSTAT [rif_set_log]
typedef struct t_rslog_tskstat
   DT_ID tskid : Task ID (ID_ALL available)
  T_RSLOG_TSKSTAT;
  • T_RSLOG_USEREVT [rif_set_log]
typedef struct t_rslog_comment
   UINT length
                   : Comment character string length
  T_RSLOG_COMMENT;
  • T_TCFNC[tif_cal_fnc]
typedef struct t_tcfnc_prmary
                   : Parameter size (in bytes)
   UINT prmsz
   VP prmptr
                   : Pointer to region storing parameter
  T_TCFNC_PRMARY;
typedef struct t_tcfnc
```

```
{
```

{

}

ł

}

{

}

{

}

| DT_VP fncadr  | : Function address                            |
|---------------|---|
| DT_VP stkadr  | : Stack pointer for function issue            |
| UINT retsz    | : Size (in bytes) of region storing parameter |
| VP retptr     | : Pointer to region storing execution results |
| UINT prmcnt   | : Parameter count                             |
| T_TCFNC_PRMAH | RY prmary[]                                   |
|               | : Parameter                                   |

} T\_TCFNC;

## • T\_TGLOG [tif\_get\_log] typedef struct t\_tglog

```
{
```

| ID <u>logid</u>      | : Corresponding log ID                         |
|----------------------|--|
| DT_VP staaddr        | : Set starting address                         |
| DT_VP <u>endaddr</u> | : Set ending address                           |
| UINT logtype         | : Log type information                         |
| LOGTIM <u>logtim</u> | : Time stamp                                   |
| DT_SIZE <u>bufsz</u> | : Buffer size                                  |
| char <u>buf[]</u>    | : The region that stores a value which was got |
| T_TGLOG;             |  |

}

| • T_TSBRK [tif_set_brk] |   |  |  |  |
|-------------------------|---|--|--|--|
| ty                      | typedef struct t_tsbrk                            |  |  |  |
| {                       |   |  |  |  |
|                         | UINT brktype                                      | : Break type   |  |  |
|                         | DT_VP brkadr                                      | : Address to set a break   |  |  |
|                         | VP_INT brkprm                                     | : Callback routine report flag   |  |  |
| }                       | T_TSBRK;  |  |  |  |
|                         |   |  |  |  |
|                         |   |  |  |  |
|                         | • T_TSBRK_CND [                                   | tif_set_brk]   |  |  |
|                         | • T_TSBRK_CND [ cedef struct t_ts                 |  |  |  |
|                         |   |  |  |  |
|                         |   |  |  |  |
|                         | bedef struct t_ts                                 | sbrk_cnd   |  |  |
|                         | <b>Dedef struct</b> t_ts<br>UINT brktype          | sbrk_cnd : Break type  |  |  |
|                         | Dedef struct t_ts<br>UINT brktype<br>DT_VP brkadr | <ul> <li>sbrk_cnd</li> <li>: Break type</li> <li>: Address to set a break</li> <li>: Callback routine report flag</li> </ul> |  |  |

- : Byte length (1, 2, or 4) of value to be set for conditional break UINT cndlen
- } **T\_TSBRK\_CND**;

# • T\_TSLOG [tif\_set\_log]

#### typedef struct t\_slog

{

| UINT logtype  | : Log type flag   |
|---------------|---|
| DT_VP staadr  | : Starting address                                      |
| DT_VP endadr  | : Ending address (NULL if range not to be specified)    |
| DT_VP valptr  | : Read start position (NULL: event occurrence position) |
| DT_SIZE valsz | : Data length (in bytes)                                |
| T TSLOG:      |   |

} **T\_TSLOG;** 

# 9.2 Function List

| Get of object status<br>ER rif_ref_obj   | [OBJ] ()           |
|--|--------------------|
| (VP p_result, UINT objtype, DT_ID objid, FLAG flags)   |                    |
| Get of description table<br>ER rif_get_rdt (const T_GRDT ** ppk_pgrdt, FLAG flags)                   | [CTX] ()           |
| Get of task context<br>ER rif_get_ctx<br>(VP p_ctxblk, BITMASK_8 * p_valid, DT_ID tskid, FLAG flags) | [СТХ] ()           |
| Set of task context<br>ER rif_set_ctx<br>(VP p_ctxblk, BITMASK_8 * valid, FLAG flags)                | [CTX] ()           |
| Issue of service call<br>ER rif_cal_svc (T_RCSVC * pk_psvc, FLAG flags)                              | [SVC]              |
| Cancel of an issued service call<br>ER rif_can_svc (FLAG flags )                                     | [SVC] ()           |
| Report of service call end         [SVC:c           void         rif_rep_svc (DT_ER result)          | callback] 🗌        |
| Get of function code<br>ER rif_ref_svc (DT_FN * p_svcfn, char * strsvc, FLAG flags)                  | [SVC] ()           |
| Get of service call name<br>ER rif_rrf_svc (char * p_strsvc, UINT buf, DT_FN svcfn, FLAG             | [SVC] ()<br>flags) |
| Set of break point<br>ER_ID rif_set_brk (ID brkid, T_RSBRK * pk_rsbrk, FLAG flags)                   | [BRK] ()           |
| Delate of break point<br>ER rif_del_brk (ID brkid, FLAG flags)                                       | [BRK] ()           |
| Report of break hit         [BRK:c           void         rif_rep_brk (ID brkid, VP_INT exinf)       | callback] 🗌        |
| Get of break informationt<br>ER rif_ref_brk (ID brkid, T_RSBRK * ppk_rsbrk, FLAG flags )             | [BRK] ()           |
| Get of break condition<br>ER rif_ref_cnd   |                    |
| (T_RRCND_DBG * ppk_dbg, T_RRCND_RTOS * pk_rtos, FLAG<br>Set trace log                                |                    |
| ER_ID rif_set_log<br>(ID logid, UINT logtype, VP pk_rslog , FLAG flags)                              |                    |
| Delete of trace log<br>ER rif_del_log (ID logid, FLAG flags)   | [LOG] ()           |
| Request of trace log function start           ER         rif_sta_log (ID logid, FLAG flags)          | [LOG] ()           |
| Request of trace log stop         ER       rif_stp_log (ID logid, FLAG flags)                        | [LOG] ()           |
| Get of trace log<br>ER rif_get_log (T_RGLOG * ppk_rglog, FLAG flags)                                 | [LOG] ()           |

| Reconfigure of Trace log mechanism<br>ER rif_get_log (T_RGLOG * ppk_rglog, FLAG flags)                               | [LOG] ()            |
|--|---------------------|
| Get of kernel configuration<br>ER rif_ref_cfg<br>(T_INFO * p_information, UINT packets, FLAG flags)                  | [R] ()              |
| Allocate memory (on host)<br>ER tif_alc_mbh (VP * p_blk, UINT blksz, FLAG flags)                                     | [R] 🗌               |
| Allocate Memory (on target)<br>ER tif_alc_mbt (DT_VP * p_blk, DT_SIZE blksz, FLAG flags)                             | (E) 🗌               |
| Free Memory (on host)<br>ER tif_fre_mbh (VP blk, FLAG flags)   | [R] 🗌               |
| Free Memory (on target)<br>ER tif_fre_mbt (DT_VP blk, FLAG flags)  | (E) 🗌               |
| Read memory<br>ER tif_get_mem<br>(VP p_result, DT_VP memadr, DT_SIZE memsz, FLAG flags)                              | [R] 🗌               |
| Read memory by block set<br>ER tif_get_bls   | [R] 🗌               |
| (VP p_result, T_BLKSET * blkset, FLAG flags)<br>Write memory<br>ER tif_set_mem                                       | [R] 🗌               |
| (VP storage, DT_VP memadr, DT_SIZE memsz, FLAG flags)  |                     |
| Write memory by block set           ER         tif_set_bls (VP storage, T_BLKSET * blkset, FLAG flags)               | [R] 🗌               |
| Set of memory data change report<br>ER_ID tif_set_pol<br>(ID polid, DT_VP adr, DT_INT value, UINT length, FLAG flags | (E] 🗌               |
| Delete of change report setting<br>ER tif_del_pol (ID polid, FLAG flags)   | [E] 🗌               |
| Report of memory data change[lvoidtif_rep_pol (ID polid, DT_INT value, FLAG flags)                                   | E:callback] ()      |
| Read of register value<br>ER tif_get_reg (VP r_result, BITMASK_8 * p_valid, FLAG fla                                 | [R] 🗌<br>gs)        |
| Write of register value<br>ER tif_set_reg (VP storage, BITMASK_8 * p_valid, FLAG fla                                 | [R] <u>□</u><br>gs) |
| Start of target execution<br>ER tif_sta_tgt (DT_VP staaddr, FLAG flags)  | [R] 🗌               |
| Stop of target execution<br>ER tif_stp_tgt (FLAG flags)  | (E) 🗌               |
| Break of target execution<br>ER tif_brk_tgt (FLAG flags)   | (E) 🗆               |
| Resumption of target executionERtif_cnt_tgt (FLAG flags)   | [R] 🗌               |

| Set of break point<br>ER_ID tif_set_brk (ID brkid, T_TSBRK * pk_tsbrk, FLAG flags          | (R] 🗆           |
|--|-----------------|
| Delete of break point  | ,,<br>[R] □     |
| ER tif_del_brk (ID brkid, FLAG flags)  | [, 1]           |
| Report break<br>ER tif_rep_brk (ID brkid, VP_INT param)                                    | [R:callback]    |
| Reference of in symbol table valueERtif_ref_sym (INT * p_value, char * strsym, FLAG flags) | [R] 🗌           |
| Reference of symbol in symbol table  | [E] 🗆           |
| ER tif_rrf_sym<br>( char * p_sym, UINT maxlen, INT value, FLAG flags)                      |                 |
| Function call  | (E) 🖂           |
| ER tif_cal_fnc (T_TCFNC * pk_tcfnc, FLAG flags)  |                 |
| Report of function execution endvoidtif_rep_fnc (FLAG flags)                               | [E:callback] () |
| Set of trace log<br>ER_ID tif_set_log (ID logid, T_TSLOG * pk_tslog, FLAG flags            | (E) 🗌           |
| Delete of trace log setting<br>ER tif_del_log (ID logid, FLAG flags)                       | [E] 🗆           |
| Start of trace log<br>ER tif_sta_log (ID logid, FLAG flags)                                | [E] 🗖           |
| Stop of trace log<br>ER tif_stp_log (ID logid, FLAG flags)                                 | (E) 🗌           |
| Trace logs callback<br>void tif_rep_log (ID logid, UINT event, FLAG flags)                 | [E:callback]    |
| Get of trace log<br>ER tif_get_log (VP p_result, FLAG flags)                               | [E] 🗆           |
| Get of debugging tool information<br>ER dgb_ref_dbg  | [R] 🗌           |
| (T_INFO * pk_rdbg, UINT packets, FLAG flags)   |                 |
| RIM initialization<br>ER dbg_ini_rim (VP param)  | [R] ()          |
| RIM finalization process<br>ER dbg_fin_rim (VP param)                                      | [R] ()          |
| Get of RIM information   | [R] ()          |
| ER dbg_ref_rim<br>(T_INFO * ppk_rrim, UINT packets, FLAG flags)                            |                 |
| Interface initialization   | [E] ()          |
| ER dbg_ini_inf (T_INTERFACE * ppk_interface, VP param                                      |                 |

# 9.3 Option Flags

# 9.3.1 Common flags

### FLG\_AUTONUMBERING (40000000<sub>H</sub>): ID automatic assignment

Automatically assigns ID. If an argument is used to specify the ID, it is ignored by the function. When the function is successfully executed, it returns the automatically assigned ID.

#### FLG\_NOCONSISTENCE (10000000<sub>H</sub>): Nonconsistency flag

When this flag is specified, the got data need not be consistent (e.g., the task is not freed from the waiting state although there is no factor for the task wait).

### FLG\_NOREPORT (80000000<sub>H</sub>): Report function invalidation

The paired callback function is not called.

FLG\_NOSYSTEMSTOP (20000000<sub>H</sub>): An explicit system stop is not permitted When this flag is specified, *tif\_brk\_tgt* must not be used within the function to halt the system. If this flag is not supported, the *E\_NOSPT* error occurs.

# 9.3.2 Unique flags

#### **OPT\_APPCONTEXT (1)**

Handles context on application level

#### **OPT\_BLOCKING (1)**

Performs execution in blocking mode

#### **OPT\_CANCEL (0)**

Does not consider effect of issued service call (default)

#### **OPT\_CMPVALUE (2)**

Sets value targeted for comparison

#### OPT\_CNDBREAK (4)

Uses conditional break mechanism of debugging tool

#### **OPT\_EXTPARAM (2)**

Specifies extension parameter

#### **OPT\_GETMAXCNT (1)**

Even when the upper limit value is smaller than the variable-length data count, this flag tracks to get the data count.

#### OPT\_NOCNDBREAK (1)

Does not use conditional break for break setting

#### **OPT\_NORDT (2)**

Does not get register set description table

#### **OPT\_PEEK (1)**

Gets trace log without deleting it from spool

#### **OPT-RESTART (1)**

Restarts target (ignores argument staadr)

### **OPT\_SEARCH\_BACKWARD (2)**

Search backward (in decreasing address direction) to locate symbol closest to specified value

#### **OPT\_SEARCH\_COMPLETELY (0)**

Searches for only symbol that perfectly matches search key (default)

#### **OPT\_SEARCH\_FORWARD (1)**

Search backward (in increasing address direction) to locate symbol closest to specified value

#### **OPT\_UNDO (1)**

Returns to state before issue.

#### **OPT\_VENDORDEPEND (2)**

Gets implement-dependent information.

# 9.4 Constants

# 9.4.1 Object identification constants

- OBJ\_SEMAPHORE (1) Semaphore
- OBJ\_EVENTFLAG (2) Event flag
- OBJ\_DATAQUEUE (3) Data queue
- OBJ\_MAILBOX (4) Mailbox
- OBJ\_MUTEX (5) Mutex
- OBJ\_MESSAGEBUFFER (6) Message buffer
- OBJ\_RENDEZVOUSPORT (8) Rendezvous port
- OBJ\_RENDEZVOUS (9) Rendezvous
- OBJ\_FMEMPOOL (10) Fixed-length memory pool
- OBJ\_VMEMPOOL (11) Variable-length memory pool
- OBJ\_TASK (12) Task
- OBJ\_READYQUEUE (14) Ready queue
- OBJ\_TIMERQUEUE (15) Timer queue
- OBJ\_CYCLICHANDLER (17) Cyclic handler
- OBJ\_ALARMHANDLER (18) Alarm handler
- **OBJ\_OVERRUNHANDLER (19)** Overrun handler
- OBJ\_ISR (20)

Interrupt service routine

- OBJ\_KERNELSTATUS (21) Kernel information
- OBJ\_TASKEXCEPTION (22) Task exception handler
- OBJ\_CPUEXCEPTION (23) CPU Exception handler

# OBJ\_ALL (-1u)

Special constant that denotes all objects

# 9.4.2 Error constants

### E\_CONSIST (-225)

Consistency was not assured (however, it is not handled as an error if *FLG\_NOCONSISTENCE* is set).

### E\_EXCLUSIVE (-226)

Another request is already issued. The function could not receive a new request until execution of the previous request ends.

#### E\_FAIL (-227)

The operation failure was caused by some reason (although the operation could be continued)

### E\_ID (-146)

The specified object ID was invalid.

#### E\_NOID (-162)

Count of IDs form automatic assignment was insufficient.

### E\_NOMEM (-161)

The request could not be executed due to insufficient host memory.

#### E\_NOSPT (-137)

An unsupported operation was executed.

#### E\_OBJ (-169)

The targeted object on teh target was inoperative.

## E\_OK (0)

Normally ended.

#### E\_PAR (-145)

A parameter value was invalid.

### E\_SYS (-133)

An irrecoverable (fatal) error occurred for some reason.

### E\_TMOUT (-178)

The process timed out (when **OPT\_BLOCKING** specified).

#### E\_ID (-18)

The specified kernel object ID was invalid.

#### **ET\_MACV (-26)**

An invalid memory region on the target was accessed.

#### ET\_NOEXS (-42)

The targeted object was not found on the target.

#### ET\_NOMEM (-33)

The request could not be executed due to insufficient memory on teh target.

#### **ET\_OACV (-27)**

An illegal target on an target was accessed (tskid < 0).

### ET\_OBJ (-41)

The targeted object on the target was inoperative.

## 9.4.3 Break constants

#### **BRK\_ACCESS (2)**

Sets access break.

#### BRK\_DISPATCH (3)

Sets break for task dispatcher (after execution)

#### **BRK\_ENTER (0)**

Places break at starting position (**BRK\_DISPATCH**, **BRK\_SVC**)

#### **BRK\_EXECUTE (1)**

Sets execution break.

#### BRK\_LEAVE (128)

Places break at escape position (BRK\_DISPATCH, BRK\_SVC)

#### BRK\_REPORT (32)

Report only (and does not perform break)

#### BRK\_SVC (4)

Breaks with SVC.

#### BRK\_SYSTEM (0)

Stops entire system when break occurs.

#### BRK\_TASK (64)

Stops only task when break occurs.

# 9.4.4 Log constants

# Log type - Object

# LOG\_TYP\_INTERRUPT (1)

Interrupt

#### LOG\_TYP\_ISR (2) Interrupt service routine

LOG\_TYP\_TIMERHDR (3) Timer event handler

- LOG\_TYP\_CPUEXC (4) CPU exception
- LOG\_TYP\_TSKEXC (5) Task exception
- LOG\_TYP\_TSK STAT (6) Task status

#### LOG\_TYP\_DISPATCH (7) Task dispatch

LOG\_TYP\_SVC (8) Service call

### LOG\_TYP\_COMMENT (9)

Comment (log consisting of character string only; to be written mainly by user)

# Log type - Break method

#### LOG\_INSTRUCTION (0)

Instruction

LOG\_DATA (4) Data

## Log type - Break conditions

LOG\_READ (8) Read

LOG\_WRITE (16) Write

#### LOG\_MODIFY (32)

Modification (Read Modify Write)

# Log mechanism - Configuration setup

#### LOG\_HARDWARE (0)

Uses TIF-based hardware log mechanism for getting

#### LOG\_SOFTWARE (1)

Uses software-based log mechanism executed by RIM alone, for getting

#### LOG\_BUFFUL\_STOP (0)

Stops getting log when buffer full

### LOG\_BUFFUL\_CALLBACK (2)

Executes callback function when buffer full

### LOG\_BUFFUL\_FORCEEXEC (4)

Continues getting by discarding oldest data when buffer full

### **Report events**

EV\_BUFFER\_FULL (1)

The trace buffer is full.

#### EV\_STOP (2)

The trace log function is stopped.

#### **EV\_REPORT (4)**

The report conditions specified by *tif\_sta\_log* are satisfied.

### **Dispatch type**

DSP\_NORMAL (0)

Dispatch from task context

#### DSP\_NONTSKCTX (1)

Dispatch from interrupt process or CPU exception

# 9.4.5 Other constants

### ADR\_SYSTEMSTART (0)

Restarts target

# CND\_CURTSKID (0)

Generates expression in which task ID used as condition

#### ID\_ALL (-1)

Targets all IDs

#### ID\_NONTSKCTX (-127)

Targets nontask context

# 9.5 Key Code List of Getting Information

| First | key         |   | Value [type]              |
|-------|-------------|---|---------------------------|
|       |             | Explanation of the information that this key ca   | n get                     |
|       | .Second key | /   | Value [type]              |
|       |             | Explanation of the information that this key ca   | n get                     |
|       | .Third      | key   | Value [type]              |
|       |             | Explanation of the information that this key ca   | n get                     |
|       | .F          | ourth key   | Value [type]              |
|       |             | Explanation of the information that this key ca   | n get                     |
| RIF   |             |   | 4 <sub>H</sub>            |
|       | .UNIT       |   | 20 <sub>H</sub>           |
|       | .OBJ        |   | 1 <sub>H</sub> [1]        |
|       |             | Supports the "getting Object status" functiona    |                           |
|       | .LOG        |   | 2 <sub>H</sub> [1]        |
|       |             | Supports the "getting execution history" functi   |                           |
|       | .SVC        |   | 3 <sub>H</sub> [1]        |
|       |             | Supports the "service call invocation" function   |                           |
|       | .BRK        |   | 4 <sub>H</sub> [1]        |
|       |             | Supports the "break setting" functional unit.     |                           |
|       | .CND        |   | 5 <sub>H</sub> [1]        |
|       |             | Supports the "getting break condition" function   | ••                        |
|       | .CTX        |   | 6 <sub>H</sub> [1]        |
|       |             | Supports the "getting context" functional unit.   |                           |
| RIF   |             |   | 4 <sub>H</sub>            |
|       | .RIF_REF_C  | )BJ   | 1 <sub>H</sub>            |
|       | .FLG_N      | NOCONSISTENCE                                     | 1 <sub>H</sub> [1]        |
|       |             | The "FLG_NOCONSISTENCE" flag is available         |                           |
|       | .FLG_N      | NOSYSTEMSTOP                                      | 2 <sub>H</sub> [1]        |
|       |             | The "FLG_NOSYSTEMSTOP" flag is available          |                           |
|       | .OPT_\      | /ENDORDEPEND                                      | 10 <sub>H</sub> [1]       |
|       |             | The "OPT_VENDORDEPEND" option is av               | ailable.                  |
|       | .OPT_C      | GETMAXCNT   | 11 <sub>H</sub> [1]       |
|       |             | The "OPT_GETMAXCNT' option is available           | e.                        |
|       | .STATI      | CPARAMETER  | 12 <sub>H</sub>           |
|       | .C          | BJ_SEMAPHORE                                      | 80 <sub>H</sub> [T]       |
|       |             | This structure has semaphore information that     | is statically determina-  |
|       |             | tive.   |                           |
|       | .0          | BJ_EVENTFLAG                                      | 81 <sub>H</sub> [T]       |
|       |             | This structure has event flag information that is | statically determinative. |
|       | .C          | BJ_DATAQUEUE                                      | 82 <sub>H</sub> [T]       |
|       |             | This structure has data queue information that    | is statically determina-  |
|       |             | tive.   |                           |
|       | .0          | BJ_MAILBOX  | 83 <sub>H</sub> [T]       |
|       |             | This structure has mailbox information that is    | statically determinative. |

| .OBJ_MUTEX  | 84 <sub>H</sub> [T]                                 |
|---|---|
| This structure has mutex information that                                     | -   |
| .OBJ_MESSAGEBUFFER<br>This structure has message box informatic<br>tive.      | 85 <sub>H</sub> [T]<br>on that is statically determ |
| .OBJ_RENDEZVOUSPORT<br>This structure has rendezvous port inform<br>minative. | 86 <sub>H</sub> [T]<br>ation that is statically de  |
| .OBJ_RENDEZVOUS<br>This structure has rendezvous information<br>tive.         | 87 <sub>H</sub> [T]<br>a that is statically determ  |
| .OBJ_FMEMPOOL   | 88 <sub>H</sub> [T]                                 |
| This structure has fixed-length memory poly determinative.                    |   |
| .OBJ_VMEMPOOL   | 89 <sub>н</sub> [T]                                 |
| This structure has variable-length memory ically determinative.               | 115 2   |
| .OBJ_TASK   | 8A <sub>H</sub> [T]                                 |
| This structure has task information that is                                   | statically determinative.                           |
| .OBJ_READYQUEUE   | 8B <sub>H</sub> [T]                                 |
| This structure has ready queue informatio tive.                               | n that is statically determ                         |
| .OBJ_TIMERQUEUE   | 8C <sub>H</sub> [T]                                 |
| This structure has timer queue information tive.                              | n that is statically determ                         |
| .OBJ_CYCLICHANDLER<br>This structure has cyclic handler informat<br>native.   | 8D <sub>H</sub> [T]<br>ion that is statically deter |
| <b>.OBJ_ALARMHANDLER</b><br>This structure has alarm handler informat native. | 8E <sub>H</sub> [T]<br>ion that is statically deter |
| .OBJ_OVERRUNHANDLER   | 8F <sub>H</sub> [T]                                 |
| This structure has overrun handler informanative.                             |   |
| .OBJ_ISR  | 90 <sub>н</sub> [T]                                 |
| This structure has interrupt service routine determinative.                   |   |
| .OBJ_KERNELSTATUS   | 91 <sub>Н</sub> [T]                                 |
| This structure has kernel information that                                    |   |
| .OBJ_TASKEXCEPTION<br>This structure has task exception informat<br>native.   | 92 <sub>H</sub> [T]                                 |
| .OBJ_CPUEXCEPTION<br>This structure has CPU exception information             | 93 <sub>H</sub> [T]<br>tion that is statically dete |

| RIF |  | 04 <sub>H</sub>                    |
|-----|--|------------------------------------|
|     | .RIF_GET_RDT   | 02 <sub>H</sub>                    |
|     | .REGISTER  | 2 <sub>H</sub>                     |
|     | .SIZE  | 04 <sub>H</sub> [W]                |
|     | Size (in bytes) of enough region for register s          |                                    |
|     | .CONTEXT   | 12 <sub>H</sub>                    |
|     | .SIZE  | 04 <sub>H</sub> [W]                |
|     | Size (in bytes) of enough region for context s           | torage                             |
| RIF |  | 04 <sub>H</sub>                    |
|     | .RIF_GET_CTX   | 03 <sub>H</sub>                    |
|     | .FLG_NOCONSISTENCE                                       | 01 <sub>H</sub> [1]                |
|     | The " <b>FLG_NOCONSISTENCE</b> " flag is ava             |                                    |
|     |  | 02 <sub>H</sub> [1]                |
|     | The " <b>FLG_NOSYSTEMSTOP</b> " flag is avai             |                                    |
|     | .OPT_APPCONTEXT<br>The "OPT_APPCONTEXT" option is availa | 10 <sub>H</sub> [1]                |
| RIF | The OFI_AFFCONTEXT option is available                   |                                    |
| КIГ |  | 04 <sub>H</sub><br>12              |
|     | .RIF_SET_CTX   | 13 <sub>H</sub>                    |
|     | .FLG_NOSYSTEMSTOP<br>The "FLG_NOSYSTEMSTOP" flag is avai | 02 <sub>H</sub> [1]<br>Jable       |
|     | .OPT_APPCONTEXT  | 10 <sub>H</sub> [1]                |
|     | The " <b>OPT_APPCONTEXT</b> ' option is available        |                                    |
| RIF | _ 1  | 04 <sub>H</sub>                    |
|     | .RIF_CAL_SVC   | 04 <sub>H</sub>                    |
|     | <br>.FLG_NOREPORT  | 03 <sub>H</sub> [1]                |
|     | The " <b>FLG_NOREPORT</b> ' flag is available.           | 111.1                              |
|     | .OPT_BLOCKING  | 10 <sub>H</sub> [1]                |
|     | The " <b>OPT_BLOCKING</b> " flag is available.           |                                    |
|     | .NONBLOCKING   | 12 <sub>H</sub> [1]                |
|     | A nonblocking SVC issue is supported.                    |                                    |
| RIF |  | 04 <sub>H</sub>                    |
|     | .RIF_CAN_SVC   | 05 <sub>H</sub> [1]                |
|     | <i>rif_can_svc</i> is implemented.                       | 40 [4]                             |
|     | .OPT_CANCEL<br>The "OPT_CANCEL" option is available.     | 10 <sub>H</sub> [1]                |
|     | .OPT UNDO  | 11 <sub>H</sub> [1]                |
|     | The " <b>OPT_UNDO</b> " option is available.             | ''H[']                             |
| RIF |  | 04 <sub>H</sub>                    |
|     | .RIF_CAL_SVC   | 06 <sub>н</sub>                    |
| RIF |  | 00 <sub>H</sub><br>04 <sub>H</sub> |
|     | .RIF_REF_SVC   | 0- <sub>Н</sub><br>07 <sub>Н</sub> |
| RIF |  | 04 <sub>H</sub><br>04 <sub>H</sub> |
| 111 | .RIF_RRF_SVC   | 04 <sub>H</sub><br>08 <sub>H</sub> |
|     |  | vчн                                |

| RIF |   | 04 <sub>H</sub>                       |
|-----|---|---------------------------------------|
|     | .RIF_SET_BRK  | 09 <sub>H</sub>                       |
|     | .FLG_NOREPORT   | 03 <sub>H</sub> [1]                   |
|     | The " <b>FLG_NOREPORT</b> ' flag is available.            |                                       |
|     | .FLG_AUTONUMBERING  | 04 <sub>H</sub> [1]                   |
|     | The " <b>FLG_AUTONUMBERING</b> " flag is ava              | ulable.                               |
|     | .OPT_NOCNDBREAK   | 10 <sub>H</sub> [1]                   |
|     | The " <b>OPT_NOCNDBREAK</b> " option is avail             |                                       |
|     | .OPT_EXTPARAM   | 11 <sub>H</sub> [1]                   |
|     | The " <b>OPT_EXTPARAM</b> ' option is available           |                                       |
| RIF |   | 04 <sub>H</sub>                       |
|     | .RIF_DEL_BRK  | 0A <sub>H</sub>                       |
| RIF |   | 04 <sub>H</sub>                       |
|     | .RIF_REP_BRK  | 0B <sub>H</sub>                       |
| RIF |   | 04 <sub>H</sub>                       |
|     | .RIF_REF_BRK  | 0C <sub>H</sub>                       |
| RIF |   | 04 <sub>H</sub>                       |
|     | .RIF_REF_CND  | 0D <sub>H</sub>                       |
| RIF |   | 04 <sub>H</sub>                       |
|     | .RIF_SET_LOG  | 0E <sub>H</sub>                       |
|     | .FLG_AUTONUMBERING  | 04 <sub>H</sub> [1]                   |
|     | The " <b>FLG_AUTONUMBERING</b> " flag is ava              |                                       |
|     | .OPT_BUFFUL_STOP  | 10 <sub>H</sub> [1]                   |
|     | The " <b>OPT_BUFFUL_STOP</b> " option is avail            |                                       |
|     | .OPT_BUFFUL_FORCEEXEC<br>The "OPT_BUFFUL_FORCEEXEC" optio | 11 <sub>H</sub> [1]<br>n is available |
| RIF |   | 04 <sub>H</sub>                       |
|     | .RIF_DEL_LOG  | 0F <sub>H</sub>                       |
| RIF |   | 04 <sub>H</sub>                       |
|     | .RIF_STA_LOG  | 10 <sub>H</sub>                       |
| RIF | 0   | 04 <sub>H</sub>                       |
|     | .RIF_STP_LOG  | 11 <sub>H</sub>                       |
| RIF | 0000  | 04 <sub>H</sub>                       |
|     | .RIF_GET_LOG  | 12 <sub>H</sub>                       |
|     | .OPT PEEK   | 10 <sub>H</sub> [1]                   |
|     | The " <b>OPT_PEEK</b> ' option is available.              | · ~H [ ']                             |
|     | .STRUCT_SVC   | 11 <sub>H</sub> [1]                   |
|     | Uses a dedicated structure for the start/end of           |                                       |
| RIF |   | 04 <sub>H</sub>                       |
|     | .RIF_CFG_LOG  | 13 <sub>H</sub>                       |
|     |   |                                       |

| CFG |          |   | 7 <sub>H</sub>                          |
|-----|----------|---|---|
|     | CPUEXCEF | TION  | 17 <sub>H</sub>                         |
|     | .MIN     |   | 1 <sub>H</sub> [W]                      |
|     |          | Minimum value of the internal exception facto     | r that the kernel uses                  |
|     | .MAX     |   | 2 <sub>H</sub> [W]                      |
|     |          | Maximum value of the internal exception factor    | or that the kernel uses                 |
|     | .NUM     |   | 3 <sub>H</sub> [W]                      |
|     |          | Count of internal exception factor that the kern  | el uses                                 |
|     | SYSTIM   |   | 20 <sub>H</sub>                         |
|     | .TICK_   |   | 1 <sub>H</sub> [W]                      |
|     |          | Denominator when the timer resolution is expr     | ressed in milliseconds                  |
|     |          | (ms)  | - D.1.7                                 |
|     | .TICK_   |   | 2 <sub>H</sub> [W]                      |
|     |          | Numerator when the timer resolution is express    |   |
|     | .UNIT_   | Denominator when the timer unit is expressed      | 3 <sub>H</sub> [W]                      |
|     |          | -   |   |
|     | .UNIT_   | Numerator when the timer unit is expressed in     | 4 <sub>H</sub> [W]<br>milliseconds (ms) |
|     | LOGTIM   | i tunierator when the timer time is expressed in  | 21 <sub>H</sub>                         |
| •   | .TICK    | П   | 2 гн<br>1 <sub>н</sub> [W]              |
|     | .non_    | Denominator when the log time resolution is ex    |   |
|     |          | (ms)  | -p                                      |
|     | .TICK    | N   | 2 <sub>H</sub> [W]                      |
|     | _        | Numerator when the log time resolution is exp     |   |
|     |          | (ms)  |   |
|     | .UNIT_   |   | 3 <sub>H</sub> [W]                      |
|     |          | Denominator when the log time unit is express     | ed in milliseconds (ms)                 |
|     | .UNIT_   |   | 4 <sub>H</sub> [W]                      |
|     |          | Numerator when the log time unit is expressed     |   |
| •   | INTERRUP | T   | 22 <sub>H</sub>                         |
|     | .MIN     |   | 1 <sub>H</sub> [W]                      |
|     |          | Minimum value of the external interrupt factor    |   |
|     | .MAX     |   | 2 <sub>H</sub> [W]                      |
|     |          | Maximum value of the external interrupt factor    |   |
|     | .NUM     | Count of external interrupt factor that the kerne | 3 <sub>H</sub> [W]                      |
|     | ISR      | Count of external interrupt factor that the Kerne |   |
| •   | .MIN     |   | 25 <sub>H</sub>                         |
|     | .IVIIIN  | Minimum ISR number offered by kernel              | 1 <sub>H</sub> [W]                      |
|     | .MAX     | winning is a number offered by kerner             | 2 <sub>H</sub> [W]                      |
|     |          | Maximum ISR number offered by kernel              | ~H[vv]                                  |
|     | .NUM     |   | 3 <sub>H</sub> [W]                      |
|     |          | Number of ISRs offered by kernel                  | -41.1                                   |
|     | MAKER    | -   | 23 <sub>H</sub> [W]                     |
|     |          | Manufacturer code                                 |   |

| .PRIORITY         |  | 24 <sub>H</sub>                       |
|-------------------|--|---------------------------------------|
| .MIN              | Minimum value of the priority levels available | 1 <sub>H</sub> [W]<br>to the kernel   |
| .MAX              |  | 2 <sub>H</sub> [W]                    |
|                   | Maximum value of the priority levels available | e to the kernel                       |
| .OBJ_SEM/         | APHORE   | 80 <sub>H</sub>                       |
| .MIN              | Minimum value of assignable IDs                | 1 <sub>H</sub> [W]                    |
| .MAX              | Winning value of assignable 125                | 2 <sub>H</sub> [W]                    |
|                   | Maximum value of assignable IDs                | ,,,,,,                                |
| .OBJ_EVEN         | ITFLAG   | 81 <sub>H</sub>                       |
| .MIN              |  | 1 <sub>H</sub> [W]                    |
| .MAX              | Minimum value of assignable IDs                | 2 <sub>H</sub> [W]                    |
|                   | Maximum value of assignable IDs                | ∠H[vv]                                |
| .OBJ_DATA         | AQUEUE   | 82 <sub>H</sub>                       |
| .MIN              |  | 1 <sub>H</sub> [W]                    |
|                   | Minimum value of assignable IDs                |                                       |
| .MAX              | Maximum value of assignable IDs                | 2H [W]                                |
| .OBJ_MAIL         | C  | 83H                                   |
| .MIN              |  | 1 <sub>H</sub> [W]                    |
|                   | Minimum value of assignable IDs                |                                       |
| .MAX              | Maximum value of assignable IDs                | 2 <sub>H</sub> [W]                    |
| .OBJ_MUTE         | -  | 84 <sub>H</sub>                       |
| .MIN              |  | 1 <sub>H</sub> [W]                    |
|                   | Minimum value of assignable IDs                |                                       |
| .MAX              | Maximum value of assignable IDs                | 2 <sub>H</sub> [W]                    |
| OBJ MESS          | Maximum value of assignable IDs<br>SAGEBUFFER  | 85 <sub>H</sub>                       |
| .MIN              |  | оон<br>1 <sub>Н</sub> [W]             |
|                   | Minimum value of assignable IDs                |                                       |
| .MAX              |  | 2 <sub>H</sub> [W]                    |
|                   | Maximum value of assignable IDs<br>DEZVOUSPORT | 96                                    |
| .005_RENI         |  | 86 <sub>H</sub><br>1 <sub>H</sub> [W] |
|                   | Minimum value of assignable IDs                |                                       |
| .MAX              |  | 2 <sub>H</sub> [W]                    |
|                   | Maximum value of assignable IDs                | 07                                    |
| .OBJ_RENI<br>.MIN | JEZYUUS  | 87 <sub>H</sub><br>1 <sub>H</sub> [W] |
| .141114           | Minimum value of assignable IDs                | 'H [ v v ]                            |
|                   | -  |                                       |

|     | .MAX                   | Maximum value of assignable IDs              | 2 <sub>H</sub> [W]                      |
|-----|------------------------|--|---|
|     | .OBJ_FMEM              | -  | 88 <sub>H</sub>                         |
|     | .MIN                   | Minimum value of assignable IDs              | 1 <sub>H</sub> [W]                      |
|     | .MAX                   | Maximum value of assignable IDs              | 2 <sub>H</sub> [W]                      |
|     | .OBJ VMEN              | -  | 89 <sub>H</sub>                         |
|     | .MIN                   | Minimum value of assignable IDs              | 1 <sub>H</sub> [W]                      |
|     | .MAX                   | Maximum value of assignable IDs              | 2 <sub>H</sub> [W]                      |
|     |                        | -  | 0 1                                     |
|     | .OBJ_TASK              |  | 8A <sub>H</sub>                         |
|     | .MIN                   | Minimum value of assignable IDs              | 1 <sub>H</sub> [W]                      |
|     | .MAX                   |  | 2 <sub>H</sub> [W]                      |
|     | .OBJ_CYCL              | Maximum value of assignable IDs<br>ICHANDLER | 8D <sub>H</sub>                         |
|     | .MIN                   |  | 1 <sub>H</sub> [W]                      |
|     |                        | Minimum value of assignable IDs              |   |
|     | .MAX                   | Maximum value of assignable IDs              | 2 <sub>H</sub> [W]                      |
|     | .OBJ_ALAR              | MHANDLER                                     | 8E <sub>H</sub>                         |
|     | .MIN                   |  | 1 <sub>H</sub> [W]                      |
|     |                        | Minimum value of assignable IDs              | 111 3                                   |
|     | .MAX                   | C  | 2 <sub>H</sub> [W]                      |
|     |                        | Maximum value of assignable IDs              | ,,,,,,,,,,,,,,,,,,,,,,,,,,,,,,,,,,,,,,, |
|     | .PRVER                 | -  | A0 <sub>H</sub> [S]                     |
|     |                        | Version number of the kernel                 |   |
|     | .SPVER                 |  | A1 <sub>H</sub> [S]                     |
|     |                        | ITRON Specification version number           |   |
| TIF |                        |  | 05 <sub>H</sub>                         |
|     | .TIF_ALC_M             | IBH  | 01 <sub>H</sub>                         |
| TIF |                        |  | 05 <sub>H</sub>                         |
|     | .TIF_ALC_N             | IBT  | 02 <sub>H</sub> [1]                     |
|     | ALO_I                  | Supports this function.                      |   |
| TIF |                        | TT       | 05 <sub>Н</sub>                         |
|     | .TIF_FRE_N             | IBH  | 03 <sub>H</sub>                         |
| TIF | ···· _· ··· <b>_</b> · |  | • •                                     |
| 111 |                        | рт   | 05 <sub>H</sub>                         |
|     | .TIF_FRE_N             | <b>ID I</b> Supports this function           | 04 <sub>H</sub> [1]                     |

Supports this function.

| TIF |  | 05 <sub>H</sub>      |
|-----|--|----------------------|
|     | .TIF_GET_MEM                                 | 05 <sub>H</sub>      |
|     | .FLG_NOCONSISTENCE                           | 01 <sub>H</sub> [1]  |
|     | Supports the "FLG_NOCONSISTENCE" f           | lag.                 |
|     | .FLG_NOSYSTEMSTOP                            | 02 <sub>H</sub> [1]  |
|     | Supports the "FLG_NOSYSTEMSTOP" fla          | ng.                  |
| TIF |  | 05 <sub>H</sub>      |
|     | .TIF_GET_BLS                                 | 06 <sub>H</sub>      |
|     | .FLG_NOCONSISTENCE                           | 01 <sub>H</sub> [1]  |
|     | Supports the " <b>FLG_NOCONSISTENCE</b> " f  | lag.                 |
|     | .FLG_NOSYSTEMSTOP                            | 02 <sub>H</sub> [1]  |
|     | Supports the " <b>FLG_NOSYSTEMSTOP</b> " fla | ag.                  |
| TIF |  | 05 <sub>H</sub>      |
|     | .TIF_SET_MEM                                 | 07 <sub>H</sub>      |
|     | .FLG_NOCONSISTENCE                           | 01 <sub>H</sub> [1]  |
|     | Supports the " <b>FLG_NOCONSISTENCE</b> " f  | lag.                 |
|     | .FLG_NOSYSTEMSTOP                            | 02 <sub>H</sub> [1]  |
|     | Supports the " <b>FLG_NOSYSTEMSTOP</b> " fla | ag.                  |
| TIF |  | 05 <sub>H</sub>      |
|     | .TIF_SET_BLS                                 | 08 <sub>H</sub>      |
|     | .FLG_NOCONSISTENCE                           | 01 <sub>H</sub> [1]  |
|     | Supports the " <b>FLG_NOCONSISTENCE</b> " f  | lag.                 |
|     | .FLG_NOSYSTEMSTOP                            | 02 <sub>H</sub> [1]  |
|     | Supports the " <b>FLG_NOSYSTEMSTOP</b> " fla | 0                    |
| TIF |  | 05 <sub>H</sub>      |
|     | .TIF_SET_POL                                 | 09 <sub>H</sub> [1]  |
|     | Supports this function.                      |                      |
|     | .FLG_AUTONUMBERING                           | _04 <sub>H</sub> [1] |
|     | Supports the " <b>FLG_AUTONUMBERING</b> " 1  | U                    |
|     |  | 10 <sub>H</sub> [1]  |
| -   | Supports the " <b>OPT_CMPVALUE</b> " option. | 05                   |
| TIF |  | 05 <sub>H</sub>      |
|     | .TIF_DEL_POL                                 | 0A <sub>H</sub> [1]  |
| TIE | Supports this function.                      | 05                   |
| TIF |  | 05 <sub>H</sub>      |
|     | .TIF_REP_POL                                 | 0B <sub>H</sub>      |
| TIF |  | 05 <sub>H</sub>      |
|     | .TIF_GET_REG                                 | 0C <sub>H</sub>      |
|     | .FLG_NOCONSISTENCE                           | 01 <sub>H</sub> [1]  |
|     | Supports the " <b>FLG_NOCONSISTENCE</b> " f  | lag.                 |
|     | .FLG_NOSYSTEMSTOP                            | 02 <sub>H</sub> [1]  |
|     | Supports the "FLG_NOSYSTEMSTOP" fla          | ng.                  |

| TIF |   | 05 <sub>H</sub>     |
|-----|---|---------------------|
|     | .TIF_SET_REG                                | 0D <sub>H</sub>     |
| TIF |   | 05 <sub>H</sub>     |
|     | .TIF_STA_TGT                                | 0E <sub>H</sub>     |
|     | .OPT RESTART                                | 10 <sub>H</sub> [B] |
|     | <b>OPT_RESTART</b> is available.            | -115 3              |
| TIF |   | 05 <sub>H</sub>     |
|     | .TIF_STP_TGT                                | 0F <sub>H</sub> [1] |
|     | Supports this function.                     |                     |
| TIF |   | 05 <sub>H</sub>     |
|     | .TIF_BRK_TGT                                | 10 <sub>H</sub> [1] |
|     | Supports this function.                     |                     |
| TIF |   | 05 <sub>H</sub>     |
|     | .TIF_CNT_TGT                                | 11 <sub>H</sub>     |
| TIF |   | 05 <sub>Н</sub>     |
|     | .TIF_SET_BRK                                | 13 <sub>H</sub>     |
|     | .FLG AUTONUMBERING                          | 04 <sub>H</sub> [1] |
|     | Supports the "FLG_AUTONUMBERING             |                     |
|     | .OPT_CNDBREAK                               | 10 <sub>H</sub> [1] |
|     | Supports the " <b>OPT_CNDBREAK</b> " option |                     |
|     | .BRK_ACCESS                                 | 11 <sub>H</sub> [1] |
|     | An access break is available.               |                     |
| TIF |   | 05 <sub>H</sub>     |
|     | .TIF_DEL_BRK                                | 14 <sub>H</sub>     |
| TIF |   | 05 <sub>H</sub>     |
|     | .TIF_REP_BRK                                | 12 <sub>H</sub>     |
|     | Supports this function.                     |                     |
|     | .FLG_AUTONUMBERING                          | 04 <sub>H</sub> [1] |
|     | Supports the " <b>FLG_AUTONUMBERING</b>     | " flag.             |
| TIF |   | 05 <sub>H</sub>     |
|     | .TIF_REF_SYM                                | 15 <sub>H</sub>     |
| TIF |   | 05 <sub>H</sub>     |
|     | .TIF_RRF_SYM                                | 16 <sub>H</sub> [1] |
|     | Supports this function.                     |                     |
|     | .OPT_SEARCH_FORWARD                         | 10 <sub>H</sub> [1] |
|     | The " <b>OPT_SEARCH_FORWARD</b> " optic     |                     |
|     |   | 11 <sub>H</sub> [1] |
|     | The " <b>OPT_SEARCH_BACKWARD</b> " op       |                     |
|     |   | 12 <sub>H</sub> [1] |
| TIC | The "OPT_SEARCH_COMPLETELY" of              | -                   |
| TIF |   | 05 <sub>H</sub>     |
|     | .TIF_CAL_FNC                                | 17 <sub>H</sub> [1] |

Supports this function.

|     | .FLG_NOREPORT<br>Supports the "FLG_AUTONUMBERING"                  | 03 <sub>H</sub> [1]<br>flag.           |
|-----|--|--|
|     | .OPT_BLOCKING<br>Supports the "OPT_NONBLOCKING" opt                | 11 <sub>H</sub> [1]<br>ion.            |
|     | <b>.NONBLOCKING</b><br>Supports a nonblocking function call.       | 12 <sub>H</sub> [1]                    |
| TIF |  | 05 <sub>H</sub>                        |
|     | .TIF_REP_FNC<br>Supports this function.                            | 18 <sub>H</sub> [1]                    |
| TIF |  | 05 <sub>H</sub>                        |
|     | <b>.TIF_SET_LOG</b><br>Supports this function.                     | 19 <sub>H</sub> [1]                    |
|     | .FLG_NOREPORT<br>The " <i>FLG_NOREPORT</i> ' flag is available.    | 03 <sub>H</sub> [1]                    |
|     | .FLG_AUTONUMBERING<br>Supports the " <i>FLG_AUTONUMBERING</i> "    | 04 <sub>H</sub> [1]<br>flag            |
|     | .OPT_BUFFUL_FORCEEXEC  | -                                      |
|     | The " <b>OPT_BUFFUL_FORCEEXEC</b> " opti                           |  |
|     | .OPT_BUFFUL_CALLBACK<br>The " <i>OPT_BUFFUL_CALLBACK</i> " option  | 12 <sub>H</sub> [1]<br>1 is available. |
|     | .LOG_INSTRUCTION<br>The log type " <i>LOG_INSTRUCTION</i> " is av  | 13 <sub>H</sub> [1]<br>ailable.        |
|     | <b>.LOG_DATA</b><br>The log type " <b>LOG_DATA</b> " is available. | 14 <sub>H</sub> [1]                    |
|     | .LOG_READ<br>LOG READ is available.                                | 15 <sub>H</sub> [1]                    |
|     | .LOG_WRITE<br>LOG_WRITE is available.                              | 16 <sub>H</sub> [1]                    |
|     | .LOG_MODIFY<br>LOG_MODIFY is available.                            | 17 <sub>H</sub> [1]                    |
| TIF |  | 05 <sub>Н</sub>                        |
|     | <b>.TIF_DEL_LOG</b><br>Supports this function.                     | 1A <sub>H</sub> [1]                    |
| TIE | Supports this function.  | 05                                     |
| TIF | .TIF_STA_LOG   | 05 <sub>H</sub><br>1B <sub>H</sub> [1] |
|     | Supports this function.  | . –                                    |
| TIF | .TIF_STP_LOG   | 05 <sub>H</sub><br>1C <sub>H</sub> [1] |
|     | Supports this function.  |  |
| TIF | .TIF_REP_LOG   | 05 <sub>H</sub><br>1D <sub>H</sub> [1] |
|     | Supports this function.  |  |

| TIF |            |  | 05 <sub>H</sub>                      |
|-----|------------|--|--------------------------------------|
|     | .TIF_GET_L |  | 1E <sub>H</sub> [1]                  |
|     |            | Supports this function.                              |                                      |
|     | .OPT_I     |  | 10 <sub>H</sub> [1]                  |
|     |            | Supports the <b>OPT_PEEK</b> option.                 |                                      |
| DEE | BUGGER     |  | 1 <sub>H</sub>                       |
|     | .CNDBREA   | K  | 1 <sub>H</sub>                       |
|     | .NUM       |  | 3 <sub>H</sub> [W]                   |
|     |            | Count of conditional breaks that can be set (0:      |                                      |
|     | .LOG       |  | 2 <sub>H</sub>                       |
|     | .NUM       |  | 3 <sub>H</sub> [W]                   |
|     |            | Count of hardware logs that can be set (0: not       | 11 /                                 |
|     | .NAME      |  | 80 <sub>H</sub> [S]                  |
|     | _          | Unique character(s) for debugging tool identif       |                                      |
| HOS |            |  | 2 <sub>H</sub>                       |
|     | .ENDIAN    |  | 1 <sub>H</sub> [W]                   |
|     |            | Host computer's endian (0: little; 1: big)           | 00 [0]                               |
|     | .NAME      | Unique character(s) for host computer identifi       | 80 <sub>H</sub> [S]                  |
| ТЛС | GET        | Unique character(s) for host computer identifi       |                                      |
| IAN | .ENDIAN    |  | 3 <sub>H</sub>                       |
|     | .ENDIAN    | Target computer's endian (0: little; 1: big)         | 1 <sub>H</sub> [W]                   |
|     | .REGISTER  | Target computer s'endian (6. Intie, 1. 61g)          | 2 <sub>H</sub>                       |
|     | .NUM       |  | 2 <sub>Н</sub><br>3 <sub>Н</sub> [W] |
|     |            | Count of target computer registers                   | 2H[11]                               |
|     | .NAME      | Count of target compared registers                   | 80 <sub>н</sub> [S]                  |
|     |            | Unique character(s) for target device identification |                                      |
| os  |            |  | 8 <sub>H</sub>                       |
|     | .NAME      |  | 80 <sub>H</sub> [S]                  |
|     |            | Unique character(s) for target OS identificatio      |                                      |
|     |            |  |                                      |

# **Member List**

In honor of persons who contributed much to the preparation of the specification, the names of the ITRON Debugging Interface Specification Working Group members are listed below (in alphabetical order):

| Name               | Organization   |
|--------------------|--|
| Kouei Abe          | NEC Microcomputer Technology, Ltd.                                   |
| Kazuyuki Iori      | Midoriya Electric Co., Ltd. Design Center                            |
| Norihisa Iga       | NEC Software Product Engineering Laboratory                          |
| Hidehiro Ishii     | YDC Corporation  |
| Kazutoyo Inamitsu  | Fujitsu Devices Inc.   |
| Shigeto Iwata      | eSOL Co., Ltd.   |
| Kazuyuki Uchida    | Matsushita Electric Industrial Co., Ltd.                             |
| Shinnichiro Eto    | Matsushita Information System Reserch Laboratory Hiroshima Co., Ltd. |
| Yoshinori Kaneko   | NEC Microcomputer Technology, Inc.                                   |
| Takao Kawai        | AI Corporation Inc.  |
| Masahiro Kawakami  | Oki Electric Industry Co., Ltd.                                      |
| Motoko Kishitani   | MITSUBISHI Electric Semiconductors Systems Corporation               |
| Kenji Kudo         | Fujitsu Devices Inc.   |
| Hisaya Kuroda      | Sophia Systems Co., Ltd.   |
| Yoshiyuki Koizumi  | TOSHIBA Corporation  |
| Masahiko Kohda     | Advanced Data Controls Corp.   |
| Shirou Kojima      | Fujitsu Devices Inc.   |
| Yasuhiro Kobayashi | Fujitsu Limited  |
| Masaki Gondo       | eSOL Co., Ltd.   |
| Masaaki Sakuraba   | Fujitsu Devices Inc.   |
| Shigeru Sasaki     | Toyota Motor Corporation   |
| Takako Sato        | NEC Microcomputer Technology, Ltd.                                   |
| Shinji Shibata     | Firmware Systems Inc.  |

Table 26: Member List

| Name                 | Organization  |
|----------------------|---|
| Masahiro Shukuguchi  | Mitsubishi Electric Micro-Computer Application Software Co., Ltd.       |
| Tetsuo Takagi        | DENSO Create Inc.   |
| Hiroaki Takada       | Toyohashi Univ. of Technology   |
| Chiharu Takei        | YDC Corporation   |
| Tohru Takeuchi       | TRON Association  |
| Yuichi Tsukada       | Cats Corp.  |
| Shoji Nagata         | Matsushita Electric Industrial Co., Ltd.                                |
| Satoshi Nagamine     | Matsushita Electric Industrial Co., Ltd.                                |
| Shigeki Nankaku      | Mitsubishi Electric Corporation   |
| Yukio Nomoto         | BITRAN Corporation  |
| Shinnichi Hashimoto  | Access Co., Ltd.  |
| Yasushi Hasegawa     | Fujitsu Devices Inc.  |
| Shinichi Hayakashi   | TOSHIBA Corporation   |
| Tadakatsu Masaki     | Matsushita Information System Reserch Laboratory<br>Hiroshima Co., Ltd. |
| Yukihiro Mizukoshi   | Oki Electric Industry Co., Ltd.   |
| Satoshi Midorikawa   | Midoriya Electric Co., Ltd.   |
| Hiroyuki Muraki      | MITSUBISHI Electric Semiconductors Systems Corporation                  |
| Kiyoshi Motoki       | Fujitsu Devices Inc.  |
| Toshiko Morimoto     | YDC Corporation   |
| Shinjiro Yamada      | Hitachi Ltd.  |
| Masaru Yamanaka      | QNX Software Systems Ltd. Japan   |
| Tatsuo Yamada        | Motorola Inc.   |
| Ichiro Yamamoto      | LIGHTWELL Co., Ltd.   |
| Akira Yokozawa       | TOSHIBA Corporation   |
| Munehiro Yoshida     | MITSUBISHI Electric Semiconductors Systems Corporation                  |
| Miyoko Yoshimura     | eSOL Co., Ltd.  |
| Takayuki Wakabayashi | Toyohashi Univ. of Technology   |

### Table 26: Member List

# Appendix B

# Numerics

| 32-bit RIM DLL Target Types | <br>66 |
|-----------------------------|--------|
|                             |        |

# Α

| argument name               | 1.3 |
|-----------------------------|-----|
| argument nameadr            |     |
|                             |     |
| agentalignment              |     |
| allocate memory (on host)   |     |
| allocate memory (on target) |     |
| API                         |     |
| approachapproach plans      |     |
| approach plans              |     |
|                             |     |

### В

| background         | 9 |
|--------------------|---|
| backgroundBit Mask |   |
| BITMASK            |   |
| block set          |   |
| blocking           |   |
| break report       |   |
| BRK                |   |
| BRK_ACCESS         |   |
| BRK_DISPATCH       |   |
| BRK ENTER          |   |
| BRK EXECUTE        |   |
| BRK LEAVE          |   |
| BRK NOCNT          |   |
| BRK REPORT         |   |
| BRK SVC            |   |
| BRK SYSTEM         |   |
| BRK TASK           |   |
|                    |   |

# С

| callback                         |  |
|----------------------------------|--|
| cancel of an issued service call |  |
| CND                              |  |
| CND_CURTSKID                     |  |
| cnt                              |  |
| comment                          |  |
| Concept Diagram                  |  |
| conditional break                |  |
| consistency                      |  |
| consistency assurance            |  |
| control block                    |  |
| count parameter                  |  |
| critical section                 |  |
| CTX                              |  |

### D

| dbg_fin_rim                     |  |
|---------------------------------|--|
| dbg_ini_inf                     |  |
| dbg_ini_rim                     |  |
| dbg_ref_dbg                     |  |
| dbg_ref_rim                     |  |
| debug tool                      |  |
| delete of break point           |  |
| delete of change report setting |  |
| delete of trace log setting     |  |
| DSP_NONTSKCTX                   |  |
| DSP_NORMAL                      |  |
| duplication can be avoided      |  |
|                                 |  |

# Е

| E_FAIL             |  |
|--------------------|--|
| E_FALSE            |  |
| E_NOMEM            |  |
| E_NOSPT            |  |
| E_OBJ              |  |
| Е_ОК               |  |
| E_PAR              |  |
| E_SYS              |  |
| E_TRUE             |  |
| end                |  |
| endian             |  |
| error              |  |
| error constants    |  |
| EV_BUFFER_FULL     |  |
| EV_REPORT          |  |
| EV_STOP            |  |
| execution history  |  |
| export             |  |
| extended functions |  |

# F

| File Format of Standard Execution History       168         flags       5,54,55,66         FLAG       54,66,68,70         FLG_AUTONUMBERING       82,92,120,121         FLG_NOCONSISTENCE       63,65,69,71         FLG_NOREPORT       72,73,76,82         FLG_NOSYSTEMSTOP       63,69,70,71         focus       9,17,75         free       6,158         free memory (on host)       109fFree memory (on target) 110         function export       167         functional unit       27,41,53 | feature           |  |
|---|-------------------|--|
| flags       .5,54,55,66         FLAG       .54,66,68,70         FLG_AUTONUMBERING       .82,92,120,121         FLG_NOCONSISTENCE       .63,65,69,71         FLG_NOREPORT       .72,73,76,82         FLG_NOSYSTEMSTOP       .63,69,70,71         focus       .9,17,75         free       .6,158         free memory (on host)       .109fFree memory (on target) 110         function export       .167  |                   |  |
| FLG_AUTONUMBERING   | flags             |  |
| FLG_NOCONSISTENCE   |                   |  |
| FLG_NOREPORT       .72,73,76,82         FLG_NOSYSTEMSTOP       .63,69,70,71         focus       .9,17,75         free       .6,158         free memory (on host)       .109fFree memory (on target) 110         function export       .167  | FLG_AUTONUMBERING |  |
| FLG_NOSYSTEMSTOP  | FLG_NOCONSISTENCE |  |
| focus   | FLG_NOREPORT      |  |
| free  | FLG_NOSYSTEMSTOP  |  |
| free memory (on host)   | focus             |  |
| function export   | free              |  |
| function export   |                   |  |
| functional unit   | function export   |  |
|   | functional unit   |  |

# G

| get context   |                  |
|---|------------------|
| get information into debugging tool                   |                  |
| Get of break condition                                | 41               |
| Get of break information                              |                  |
| Get of description table                              |                  |
| Get of function code                                  | 77,78,80,91,98   |
| Get of kernel configuration                           |                  |
| Get of object Status                                  | 9,40,41,53,54,55 |
| Get of service call name                              |                  |
| Get of task context                                   | .35,36,66,68,184 |
| Get RIM-related information                           |                  |
| gets a trace log source                               |                  |
| glue routine  |                  |
| gets a trace log source<br>glue routine<br>guaranteed |                  |
| guideline   | 5,39,163,166,167 |

# Н

| historical information storage region | 51 |
|---------------------------------------|----|
|---------------------------------------|----|

# I

| ID                              |  |
|---------------------------------|--|
| ID_ALL                          |  |
| Identification Number           |  |
| INF CFG                         |  |
| INF HOST                        |  |
| INF OBJ xxx                     |  |
| INF TIF                         |  |
| INF UNIT                        |  |
| information key code            |  |
| initialization                  |  |
| Interface Function Registration |  |
| interface initialization        |  |
| Issue of function               |  |

|   | Issue of service call               |                                |
|---|-------------------------------------|--------------------------------|
| κ |                                     |                                |
|   | key<br>key code                     | 2,25,26,53,63,67,69,71,73,75   |
|   | key code                            | 2,25,26,27,53,68,101           |
| L |                                     |                                |
|   | len                                 | 5                              |
|   | length                              |                                |
|   | Level Indications                   |                                |
|   | LOG<br>Log                          |                                |
|   | LOG_DATA                            | .7,10,23,32,41,48,49,77,89,143 |
|   | LOG_ENTER                           |                                |
|   | LOG_INSTRUCTION                     |                                |
|   | LOG_LEAVE                           |                                |
|   | LOG_MODIFY                          |                                |
|   | LOG_READ<br>LOG_TYP_COMMENT         |                                |
|   | LOG_TYP_CPUEXC                      |                                |
|   | LOG_TYP_DISPATCH                    |                                |
|   | LOG_TYP_INTERRUPT                   |                                |
|   | LOG_TYP_ISR                         |                                |
|   | LOG_TYP_SVC                         |                                |
|   | LOG_TYP_SVC_ENT<br>LOG_TYP_TIMERHDR |                                |
|   | LOG_TYP_TIMERHDR                    |                                |
|   | LOG_TYP_TSKEXC                      |                                |
|   | LOG TYP TSKSTAT                     |                                |
|   | LOG_WRITE                           |                                |
|   | LOGTIM                              |                                |
|   | lst                                 | 5,30,54                        |
| Μ |                                     |                                |
|   | malloc                              |                                |
|   | memory block                        |                                |
|   | Memory Management Unit              |                                |
|   | MMU                                 |                                |
| Ν |                                     |                                |
|   | name                                | 1.2.3.4                        |
|   | Naming Rules                        |                                |
|   | non-blocking                        |                                |
|   | notation                            |                                |
| 0 |                                     |                                |
| - | OBJ                                 | 27 29 41 60 173 181            |
|   | OBJ_ALARMHANDLER                    |                                |
|   | OBJ_CPUEXCEPTION                    |                                |
|   | OBJ_CYCLICHANDLER                   |                                |
|   | OBJ_DATAQUEUE                       |                                |
|   | OBJ_EVENTFLAG                       |                                |
|   | OBJ_FMEMPOOL<br>OBJ_ISR             |                                |
|   | OBJ_ISKOBJ_KERNELSTATUS             |                                |
|   | OBJ_MAILBOX                         |                                |
|   | OBJ_MESSAGEBUFFER                   |                                |
|   | OBJ_MUTEX                           |                                |
|   | OBJ_OVERRUNHANDLER                  |                                |
|   | OBJ_READYQUEUE                      |                                |
|   | OBJ_RENDEZVOUS                      |                                |
|   | OBJ_RENDEZVOUSPORT<br>OBJ_SEMAPHORE |                                |
|   | OBJ_SEMAPHORE<br>OBJ_TASK           |                                |
|   | OBJ_TASK                            |                                |
|   | OBJ_TIMERQUEUE                      |                                |
|   | OBJ_VMEMPOOL                        |                                |
|   | objective                           |                                |
|   | ofs                                 |                                |
|   | OPT_APPCONTEXT                      |                                |

| OPT_BLOCKING          |   |
|-----------------------|---|
| OPT_BUFFUL_CALLBACK   |   |
| OPT_BUFFUL_FORCEEXEC  |   |
| OPT_CANCEL            |   |
| OPT_CMPVALUE          |   |
| OPT_CNDBREAK          |   |
| OPT_EXTPARAM          |   |
| OPT_GETMAXCNT         |   |
| OPT_NOCNDBREAK        |   |
| OPT_NORDT             |   |
| OPT_PEEK              |   |
| OPT_RESTART           |   |
| OPT_SEARCH_BACKWARD   |   |
| OPT_SEARCH_COMPLETELY |   |
| OPT_SEARCH_FORWARD    |   |
| OPT_UNDO              |   |
| OPT_VENDORDEPEND      |   |
| overhead              |   |
| overview              | 9 |
|                       |   |

# Ρ

| param                                    |         |
|--|---------|
| pointers to all the interface functions. |         |
| polling                                  |         |
| prefixes                                 |         |
| previous history storage region          |         |
| primitive log information                |         |
| program code                             |         |
| Prohibition on Target Halt               |         |
| ptr                                      |         |
| purposes                                 |         |
|  |         |
|  |         |
| mand managery                            | 111 117 |

| read memory                         |                    |
|-------------------------------------|--------------------|
| read memory by block set units      |                    |
| read of register value              |                    |
| read upper-limit value              |                    |
| ready queue                         |                    |
| Real-time                           |                    |
| Real-Time Operating System          |                    |
| reference of in symbol table value  |                    |
| Register                            |                    |
| Register Set                        |                    |
| Register Set Description Table      |                    |
| register table                      | 8,66,68,70,124,126 |
| report of break hit                 |                    |
| report of function execution end    |                    |
| report of memory data change        |                    |
| report of service call end          |                    |
| report parameter                    |                    |
| request of trace log function start |                    |
| request of trace log stop           |                    |
| result                              |                    |
| RIF                                 |                    |
| rif_cal_svc                         |                    |
| rif_can_svc                         |                    |
| rif_del_brk                         |                    |
| rif_del_log                         |                    |
| rif_get_ctx                         |                    |
| rif_get_log                         |                    |
| rif_get_rdt                         |                    |
| rif_ref_brk                         |                    |
| rif_ref_cfg                         |                    |
| rif_ref_cnd                         |                    |
| rif_ref_obj                         | 5,28,29,54,55,60   |
| rif ref svc                         |                    |
| rif_rep_brk                         | 44,45,46,47,85,136 |
| rif_rep_svc                         |                    |
| rif rrf svc                         |                    |
| rif_set_brk                         |                    |

|   | rif_set_log   |   |
|---|---|---|
|   | rif_sta_log   |   |
|   | rif_stp_log   |   |
|   |   |   |
|   | RIM   |   |
|   | RIM finalization process  |   |
|   | RIM initialization.   | 157   |
|   | DM days and and in model and and  | 16  |
|   | RIM-dependent input/output  |   |
|   | RTOS  |   |
|   | RTOS access interface   | 6 8 15 44 53  |
|   |   | 7 0 15  |
|   | RTOS interface module   |   |
|   | RTOS Support Function Guideline   |   |
|   | RTOS-dependent break  | 17 80 84  |
|   | PTOS dependent information  | 15 16 17 22   |
|   | RTOS-dependent information  |   |
| S |   |   |
| Э |   |   |
|   | same-space variable-length region   | 30.31   |
|   | same-space variable-length region   |   |
|   | scalability   | 9   |
|   | separate-space variable-length region   |   |
|   | Set of Break Point  | 70 132  |
|   |   |   |
|   | set of memory data change report  |   |
|   | Set of Trace Log  | 48.89 144   |
|   | stack   | 36 39 59 61 68 72 141 175 192   |
|   |   | 50,57,57,01,00,72,141,175,182   |
|   | standard information storage region   |   |
|   | start of trace log  |   |
|   |   |   |
|   | stop of trace log   |   |
|   | storage   | 5,16,17,26,30,35.37   |
|   | structure bits alignment  |   |
|   |   |   |
|   | structure names   |   |
|   | suffix  |   |
|   | support function guideline  | 15 39   |
|   | support function guidenne   | 41 70 72 75 76 01   |
|   | SVC   |   |
|   | synchronous object  |   |
|   | system-related  |   |
|   | system related  |   |
| Т |   |   |
| • |   |   |
|   |   |   |
|   | T BLKSET  | 113,118,171,185   |
|   | T_BLKSET  |   |
|   | T_GRDT  |   |
|   | T_GRDT<br>T_INFO  |   |
|   | T_GRDT<br>T_INFO  |   |
|   | T_GRDT<br>T_INFO<br>T_INTERFAC  |   |
|   | T_GRDT<br>T_INFO<br>T_INTERFAC<br>T_MEMBLK  |   |
|   | T_GRDT<br>T_INFO<br>T_INTERFAC<br>T_MEMBLK  |   |
|   | T_GRDT<br>T_INFO<br>T_INTERFAC<br>T_MEMBLK<br>T_RCSVC   | 35,66,171<br>25,26,27,102,155,159,172<br>21,160<br>113,171<br>72,73,171 |
|   | T_GRDT<br>T_INFO<br>T_INTERFAC<br>T_MEMBLK<br>T_RCSVC<br>T_RGLOG  |   |
|   | T_GRDT<br>T_INFO<br>T_INTERFAC<br>T_MEMBLK<br>T_RCSVC<br>T_RGLOG<br>T_RGLOG_DISPATCH_ENTER  |   |
|   | T_GRDT<br>T_INFO<br>T_INTERFAC<br>T_MEMBLK<br>T_RCSVC<br>T_RGLOG<br>T_RGLOG_DISPATCH_ENTER<br>T_RGLOG_DISPATCH_LEAVE  |   |
|   | T_GRDT<br>T_INFO<br>T_INTERFAC<br>T_MEMBLK<br>T_RCSVC<br>T_RGLOG<br>T_RGLOG_DISPATCH_ENTER<br>T_RGLOG_DISPATCH_LEAVE  |   |
|   | T_GRDT<br>T_INFO<br>T_INTERFAC<br>T_MEMBLK<br>T_RCSVC<br>T_RGLOG<br>T_RGLOG_DISPATCH_ENTER<br>T_RGLOG_DISPATCH_LEAVE<br>T_RGLOG_SVC   |   |
|   | T_GRDT         T_INFO         T_INTERFAC         T_MEMBLK         T_RCSVC         T_RGLOG         T_RGLOG_DISPATCH_ENTER         T_RGLOG_DISPATCH_LEAVE         T_RGLOG_SVC         T_RGLOG_TSKSTAT   |   |
|   | T_GRDT<br>T_INFO<br>T_INTERFAC<br>T_MEMBLK<br>T_RCSVC<br>T_RGLOG<br>T_RGLOG_DISPATCH_ENTER<br>T_RGLOG_DISPATCH_LEAVE<br>T_RGLOG_SVC   |   |
|   | T_GRDT         T_INFO         T_INTERFAC         T_MEMBLK         T_RCSVC         T_RGLOG         T_RGLOG_DISPATCH_ENTER         T_RGLOG_DISPATCH_LEAVE         T_RGLOG_SVC         T_RGLOG_TSKSTAT         T_ROALM   |   |
|   | T_GRDT         T_INFO         T_INTERFAC         T_MEMBLK         T_RCSVC         T_RGLOG         T_RGLOG_DISPATCH_ENTER         T_RGLOG_DISPATCH_LEAVE         T_RGLOG_SVC         T_RGLOG_TSKSTAT         T_ROALM         T_ROCYC   |   |
|   | T_GRDT         T_INFO         T_INTERFAC         T_MEMBLK         T_RCSVC         T_RGLOG         T_RGLOG_DISPATCH_ENTER         T_RGLOG_DISPATCH_LEAVE         T_RGLOG_SVC         T_RGLOG_TSKSTAT         T_ROALM         T_RODTQ   |   |
|   | T_GRDT         T_INFO         T_INTERFAC         T_MEMBLK         T_RCSVC         T_RGLOG         T_RGLOG_DISPATCH_ENTER         T_RGLOG_DISPATCH_LEAVE         T_RGLOG_SVC         T_RGLOG_TSKSTAT         T_ROALM         T_RODTQ         T_ROEXC   |   |
|   | T_GRDT         T_INFO         T_INTERFAC         T_MEMBLK         T_RCSVC         T_RGLOG         T_RGLOG_DISPATCH_ENTER         T_RGLOG_DISPATCH_LEAVE         T_RGLOG_SVC         T_RGLOG_TSKSTAT         T_ROALM         T_RODTQ         T_ROEXC   |   |
|   | T_GRDT         T_INFO         T_INTERFAC         T_MEMBLK         T_RCSVC         T_RGLOG         T_RGLOG_DISPATCH_ENTER         T_RGLOG_DISPATCH_LEAVE         T_RGLOG_SVC         T_RGLOG_TSKSTAT         T_ROALM         T_RODTQ         T_ROFLG   |   |
|   | T_GRDT         T_INFO         T_INTERFAC         T_MEMBLK         T_RCSVC         T_RGLOG         T_RGLOG_DISPATCH_ENTER         T_RGLOG_DISPATCH_LEAVE         T_RGLOG_SVC         T_RGLOG_TSKSTAT         T_ROALM         T_RODTQ         T_ROFLG         T_ROFLG   |   |
|   | T_GRDT         T_INFO         T_INTERFAC         T_MEMBLK         T_RCSVC         T_RGLOG         T_RGLOG_DISPATCH_ENTER         T_RGLOG_DISPATCH_LEAVE         T_RGLOG_SVC         T_RGLOG_TSKSTAT         T_ROALM         T_RODTQ         T_ROFLG         T_ROFLG   |   |
|   | T_GRDT         T_INFO         T_INTERFAC         T_MEMBLK         T_RCSVC         T_RGLOG         T_RGLOG_DISPATCH_ENTER         T_RGLOG_DISPATCH_LEAVE         T_RGLOG_SVC         T_RGLOG_TSKSTAT         T_ROALM         T_RODTQ         T_ROFLG         T_ROFLG         T_ROISR         T_ROKER   | $\begin{array}{cccccccccccccccccccccccccccccccccccc$                    |
|   | T_GRDT         T_INFO         T_INTERFAC         T_MEMBLK         T_RCSVC         T_RGLOG         T_RGLOG_DISPATCH_ENTER         T_RGLOG_DISPATCH_LEAVE         T_RGLOG_SVC         T_RGLOG_TSKSTAT         T_ROALM         T_RODTQ         T_ROFLG         T_ROFLG         T_ROISR         T_ROMBF   | $\begin{array}{cccccccccccccccccccccccccccccccccccc$                    |
|   | T_GRDT         T_INFO         T_INTERFAC         T_MEMBLK         T_RCSVC         T_RGLOG         T_RGLOG_DISPATCH_ENTER         T_RGLOG_DISPATCH_LEAVE         T_RGLOG_SVC         T_RGLOG_TSKSTAT         T_ROALM         T_RODTQ         T_ROFLG         T_ROFLG         T_ROISR         T_ROKER   | $\begin{array}{cccccccccccccccccccccccccccccccccccc$                    |
|   | T_GRDT         T_INFO         T_INTERFAC         T_MEMBLK         T_RCSVC         T_RGLOG         T_RGLOG_DISPATCH_ENTER         T_RGLOG_DISPATCH_LEAVE         T_RGLOG_SVC         T_RGLOG_TSKSTAT         T_ROALM         T_RODTQ         T_ROFLG         T_ROFLG         T_ROISR         T_ROMBF         T_ROMBX   | $\begin{array}{cccccccccccccccccccccccccccccccccccc$                    |
|   | T_GRDT         T_INFO         T_INTERFAC         T_MEMBLK         T_RCSVC         T_RGLOG         T_RGLOG_DISPATCH_ENTER         T_RGLOG_DISPATCH_LEAVE         T_RGLOG_SVC         T_RGLOG_TSKSTAT         T_ROALM         T_RODTQ         T_ROFLG         T_ROFLG         T_ROKER         T_ROMBF         T_ROMPF   | $\begin{array}{cccccccccccccccccccccccccccccccccccc$                    |
|   | T_GRDT         T_INFO         T_INTERFAC         T_MEMBLK         T_RCSVC         T_RGLOG         T_RGLOG_DISPATCH_ENTER         T_RGLOG_DISPATCH_LEAVE         T_RGLOG_SVC         T_RGLOG_TSKSTAT         T_ROALM         T_ROCYC         T_RODTQ         T_ROFLG         T_ROFLG         T_ROKER         T_ROMBF         T_ROMPF   | $\begin{array}{cccccccccccccccccccccccccccccccccccc$                    |
|   | T_GRDT         T_INFO         T_INTERFAC         T_MEMBLK         T_RCSVC         T_RGLOG         T_RGLOG_DISPATCH_ENTER         T_RGLOG_DISPATCH_LEAVE         T_RGLOG_SVC         T_RGLOG_TSKSTAT         T_ROALM         T_RODTQ         T_ROFLG         T_ROFLG         T_ROKER         T_ROMBF         T_ROMPF   | $\begin{array}{cccccccccccccccccccccccccccccccccccc$                    |
|   | T_GRDT         T_INFO         T_INTERFAC         T_MEMBLK         T_RCSVC         T_RGLOG         T_RGLOG_DISPATCH_ENTER         T_RGLOG_DISPATCH_LEAVE         T_RGLOG_SVC         T_RGLOG_TSKSTAT         T_ROALM         T_RODTQ         T_ROFLG         T_ROFLG         T_ROKER         T_ROMBF         T_ROMPF         T_ROMPL         T_ROOVR   | $\begin{array}{cccccccccccccccccccccccccccccccccccc$                    |
|   | T_GRDT         T_INFO         T_INTERFAC         T_MEMBLK         T_RCSVC         T_RGLOG         T_RGLOG_DISPATCH_ENTER         T_RGLOG_DISPATCH_LEAVE         T_RGLOG_SVC         T_RGLOG_TSKSTAT         T_ROALM         T_ROTQ         T_ROFLG         T_ROFLG         T_ROKER         T_ROMBF         T_ROMPF         T_ROMPL         T_RONDQ  | $\begin{array}{cccccccccccccccccccccccccccccccccccc$                    |
|   | T_GRDT         T_INFO         T_INTERFAC         T_MEMBLK         T_RCSVC         T_RGLOG         T_RGLOG_DISPATCH_ENTER         T_RGLOG_DISPATCH_LEAVE         T_RGLOG_SVC         T_RGLOG_TSKSTAT         T_ROALM         T_ROTQ         T_ROFLG         T_ROFLG         T_ROFLG         T_ROMBF         T_ROMBF         T_ROMPF         T_ROMPL         T_RORDQ         T_RORDQ  | $\begin{array}{cccccccccccccccccccccccccccccccccccc$                    |
|   | T_GRDT         T_INFO         T_INTERFAC         T_MEMBLK         T_RCSVC         T_RGLOG         T_RGLOG_DISPATCH_ENTER         T_RGLOG_DISPATCH_LEAVE         T_RGLOG_SVC         T_RGLOG_TSKSTAT         T_ROALM         T_ROTQ         T_ROFLG         T_ROFLG         T_ROFLG         T_ROMBF         T_ROMBF         T_ROMPF         T_ROMPL         T_RORDQ         T_RORDQ  | $\begin{array}{cccccccccccccccccccccccccccccccccccc$                    |
|   | T_GRDT         T_INFO         T_INTERFAC         T_MEMBLK         T_RCSVC         T_RGLOG         T_RGLOG_DISPATCH_ENTER         T_RGLOG_DISPATCH_LEAVE         T_RGLOG_SVC         T_RGLOG_TSKSTAT         T_ROALM         T_ROTQ         T_ROFLG         T_ROBEXC         T_ROBEXC         T_ROMBR         T_ROMBF         T_ROMBF         T_ROMPF         T_ROMPF         T_RONPL         T_RORDQ         T_RORDQ         T_RORDQ         T_RORDV  | $\begin{array}{cccccccccccccccccccccccccccccccccccc$                    |
|   | T_GRDT         T_INFO         T_INTERFAC         T_MEMBLK         T_RCSVC         T_RGLOG         T_RGLOG DISPATCH_ENTER         T_RGLOG_DISPATCH_LEAVE         T_RGLOG_SVC         T_RGLOG_SVC         T_ROALM         T_ROCYC         T_RODTQ         T_RODTQ         T_ROFLG         T_ROFLG         T_ROKER         T_ROMBF         T_ROMBF         T_ROMPF         T_ROMPL         T_RORDQ         T_RORDV         T_ROSEM   | $\begin{array}{cccccccccccccccccccccccccccccccccccc$                    |
|   | T_GRDT         T_INFO         T_INTERFAC         T_MEMBLK         T_RCSVC         T_RGLOG         T_RGLOG DISPATCH_ENTER         T_RGLOG_DISPATCH_LEAVE         T_RGLOG_SVC         T_RGLOG_SVC         T_ROALM         T_ROCYC         T_RODTQ         T_ROEXC         T_ROFLG         T_ROFLG         T_ROKER         T_ROMBF         T_ROMBF         T_ROMPF         T_ROMPF         T_RORDQ         T_RORDV         T_ROSEM   | $\begin{array}{cccccccccccccccccccccccccccccccccccc$                    |
|   | T_GRDT         T_INFO         T_INTERFAC         T_MEMBLK         T_RCSVC         T_RGLOG         T_RGLOG DISPATCH_ENTER         T_RGLOG_DISPATCH_LEAVE         T_RGLOG_SVC         T_RGLOG_SVC         T_ROALM         T_ROCYC         T_RODTQ         T_ROEXC         T_ROFLG         T_ROFLG         T_ROKER         T_ROMBF         T_ROMBF         T_ROMPF         T_ROMPF         T_RORDQ         T_RORDV         T_ROSEM   | $\begin{array}{cccccccccccccccccccccccccccccccccccc$                    |
|   | T_GRDT         T_INFO         T_INTERFAC         T_MEMBLK         T_RCSVC         T_RGLOG         DISPATCH_ENTER         T_RGLOG_DISPATCH_LEAVE         T_RGLOG_SVC         T_ROLOG_TSKSTAT         T_ROOTQ         T_ROFLG         T_ROFLG         T_ROKER         T_ROMBF         T_ROMPF         T_ROMPF         T_ROVR         T_RORDQ         T_RORDQ         T_ROMPL         T_RORDQ         T_RORDQ         T_RORDQ         T_RONDQ         T_ROMPL         T_RONDQ         T_RORDQ         T_RORDQ         T_RORDQ         T_RORDQ         T_ROTEX         T_ROTEX         T_ROTEX  | $\begin{array}{cccccccccccccccccccccccccccccccccccc$                    |
|   | T_GRDT         T_INFO         T_INTERFAC         T_MEMBLK         T_RCSVC         T_RGLOG         T_RGLOG DISPATCH_ENTER         T_RGLOG_DISPATCH_LEAVE         T_RGLOG_SVC         T_ROLOG_TSKSTAT         T_ROOTQ         T_ROTQ         T_ROFLG         T_ROFLG         T_ROKER         T_ROMBF         T_ROMPF         T_ROOVR         T_RORDQ         T_RORDQ         T_ROMPL         T_RORDQ         T_RORDQ         T_RORDQ         T_RORDQ         T_RORDQ         T_RORDQ         T_RORDQ         T_RORDQ         T_ROTMQ         T_ROTKK         T_ROTMQ  | $\begin{array}{cccccccccccccccccccccccccccccccccccc$                    |
|   | T_GRDT         T_INFO         T_INTERFAC         T_MEMBLK         T_RCSVC         T_RGLOG         DISPATCH_ENTER         T_RGLOG_DISPATCH_LEAVE         T_RGLOG_SVC         T_ROLOG_TSKSTAT         T_ROOTQ         T_ROFLG         T_ROFLG         T_ROKER         T_ROMBF         T_ROMPF         T_ROMPF         T_ROVR         T_RORDQ         T_RORDQ         T_ROMPL         T_RORDQ         T_RORDQ         T_RORDQ         T_RONDQ         T_ROMPL         T_RONDQ         T_RORDQ         T_RORDQ         T_RORDQ         T_RORDQ         T_ROTEX         T_ROTEX         T_ROTEX  | $\begin{array}{cccccccccccccccccccccccccccccccccccc$                    |
|   | T_GRDT         T_INFO         T_INTERFAC         T_MEMBLK         T_RCSVC         T_RGLOG         T_RGLOG_DISPATCH_ENTER         T_RGLOG_DISPATCH_LEAVE         T_RGLOG_SVC         T_RGLOG_TSKSTAT         T_ROALM         T_ROEYC         T_ROEXC         T_ROEXC         T_ROFLG         T_ROFLG         T_ROFLG         T_ROMBR         T_ROMBR         T_ROMBF         T_ROMPF         T_ROOVR         T_RORDQ         T_RORDQ         T_ROMPL         T_RONPL         T_RONDQ         T_RORDQ         T_RORDQ         T_RORDQ         T_RORDQ         T_RORDQ         T_RORDQ         T_ROTEX         T_ROTEX         T_ROTSK         T_ROTSK         T_ROCND_DBG         T_RCND_RTOS | $\begin{array}{cccccccccccccccccccccccccccccccccccc$                    |
|   | T_GRDT         T_INFO         T_INTERFAC         T_MEMBLK         T_RCSVC         T_RGLOG         T_RGLOG_DISPATCH_ENTER         T_RGLOG_SVC         T_RGLOG_SVC         T_ROLOG_TSKSTAT         T_ROOLM         T_ROLG_SVC         T_ROLOG_TSKSTAT         T_ROCYC         T_RODTQ         T_ROEXC         T_ROFLG         T_ROFLG         T_ROKER         T_ROMBF         T_ROMBF         T_ROMPF         T_ROMPF         T_RORDQ         T_RORDQ         T_RORDQ         T_RORDQ         T_RORDQ         T_RORDQ         T_RORDV         T_ROTEX         T_ROTEX         T_ROTEX         T_ROTSK         T_RCND_DBG         T_RSBRK  | $\begin{array}{cccccccccccccccccccccccccccccccccccc$                    |
|   | T_GRDT         T_INFO         T_INTERFAC         T_MEMBLK         T_RCSVC         T_RGLOG         T_RGLOG_DISPATCH_ENTER         T_RGLOG_DISPATCH_LEAVE         T_RGLOG_SVC         T_ROLOG_SVC         T_ROOCYC         T_RODTQ         T_ROCYC         T_ROFLG         T_ROKER         T_ROMBF         T_ROMBF         T_ROMPF         T_RONPF         T_RONPF         T_RORDQ         T_RORDQ         T_RORDQ         T_ROTEX         T_RONPF         T_RONPD         T_RONPG         T_RONPG         T_RONDQ         T_RONDQ         T_ROTEX         T_ROTEX         T_ROTEX         T_ROTSK         T_RCND_RTOS         T_RSLOG_INTERRUPT  | $\begin{array}{cccccccccccccccccccccccccccccccccccc$                    |
|   | T_GRDT         T_INFO         T_INTERFAC         T_MEMBLK         T_RGLOG         T_RGLOG_DISPATCH_ENTER         T_RGLOG_DISPATCH_LEAVE         T_RGLOG_SVC         T_ROLOG_TSKSTAT         T_ROALM         T_ROOTQ         T_ROFLG         T_ROISR         T_ROMBF         T_ROMBF         T_ROMPF         T_ROOVR         T_RORDQ         T_RORDQ         T_RORDQ         T_ROMPF         T_RONDQ         T_ROSEM         T_RORDQ         T_RORDQ         T_RORDQ         T_RORDQ         T_ROTSK         T_ROTSK         T_RCND_BG         T_RCND_RTOS         T_RSBRK         T_RSLOG_INTERRUPT         T_RSLOG_ISR   | $\begin{array}{cccccccccccccccccccccccccccccccccccc$                    |
|   | T_GRDT         T_INFO         T_INTERFAC         T_MEMBLK         T_RCSVC         T_RGLOG         T_RGLOG_DISPATCH_ENTER         T_RGLOG_DISPATCH_LEAVE         T_RGLOG_SVC         T_ROLOG_SVC         T_ROOCYC         T_RODTQ         T_ROCYC         T_ROFLG         T_ROKER         T_ROMBF         T_ROMBF         T_ROMPF         T_RONPF         T_RONPF         T_RORDQ         T_RORDQ         T_RORDQ         T_ROTEX         T_RONPF         T_RONPD         T_RONPG         T_RONPG         T_RONDQ         T_RONDQ         T_ROTEX         T_ROTEX         T_ROTEX         T_ROTSK         T_RCND_RTOS         T_RSLOG_INTERRUPT  | $\begin{array}{cccccccccccccccccccccccccccccccccccc$                    |

| T_TCFNC                           |                         |
|-----------------------------------|-------------------------|
| T_TGLOG                           |                         |
| T_TSBRK                           |                         |
| T_TSLOG                           |                         |
| target                            |                         |
| target access interface           |                         |
| target execution                  |                         |
| target execution break            |                         |
| target execution resumption       |                         |
| target stop<br>task               |                         |
| terminal symbol                   |                         |
| terms                             |                         |
| TIF                               |                         |
| tif_alc_mbh                       |                         |
| tif_alc_mbt                       |                         |
| tif_brk_tgt                       | 22 63 69 70 111 114 116 |
| tif_cal_fnc                       | 38 141 142 144 182 186  |
| tif_cnt_tgt                       |                         |
| tif_del_brk                       |                         |
| tif_del_log                       | 149.186                 |
| tif_del_pol                       |                         |
| tif fre mbh                       | 109.185                 |
| tif_fre_mbt                       |                         |
| tif_get_bls                       |                         |
| tif_get_log                       |                         |
| tif_get_mem                       |                         |
| tif_get_reg                       |                         |
| tif_ref_sym                       |                         |
| tif_rep_brk                       |                         |
| tif_rep_fnc                       |                         |
| tif_rep_log                       |                         |
| tif_rep_pol                       |                         |
| tif_rrf_sym                       |                         |
| tif_set_bls                       |                         |
| tif_set_brk                       |                         |
| tif_set_log                       |                         |
| tif_set_mem                       |                         |
| tif_set_pol                       |                         |
| tif_set_reg                       |                         |
| tif_sta_log                       |                         |
| tif_sta_tgt                       |                         |
| tif_stp_log<br>tif_stp_tgt        |                         |
|                                   |                         |
| time to market                    |                         |
| time-critical                     |                         |
| timer queue                       |                         |
| Trace Log Getting                 |                         |
| trace logs callback               |                         |
| tsbrk                             |                         |
| type                              |                         |
| type beginning with the prefix DT |                         |
|                                   | 23                      |
| U                                 |                         |
| UINT                              |                         |
| undefined                         |                         |
| V                                 |                         |
| -                                 |                         |
| variable name                     |                         |
| Variable-Length Storage Region    |                         |
| VP                                |                         |
| VP_INT                            |                         |
| W                                 |                         |
|                                   |                         |
| Windows-DLL Creation Guideline    |                         |
| Windows-DLL guidelines            |                         |
| write memory                      |                         |
| write memory by block set units   |                         |
| write of register value           |                         |